



PIZZA SALES REPORT

pizza_category

All

01-01-2015

31-12-2015

HOME

BEST/ WORST SELLERS

817.86K

Total_Revenue

38.31

Avg_order_value

49574

Total_pizzas_sold

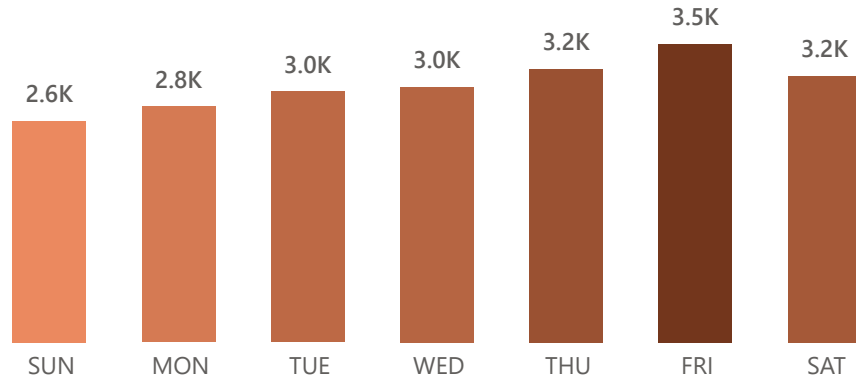
2.32

Avg_pizza_per_order

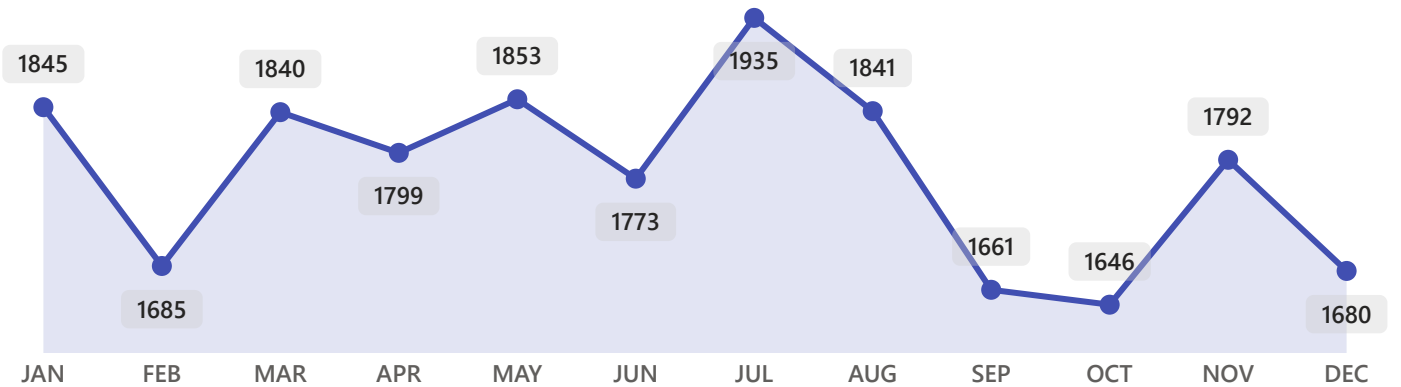
21350

Total_orders

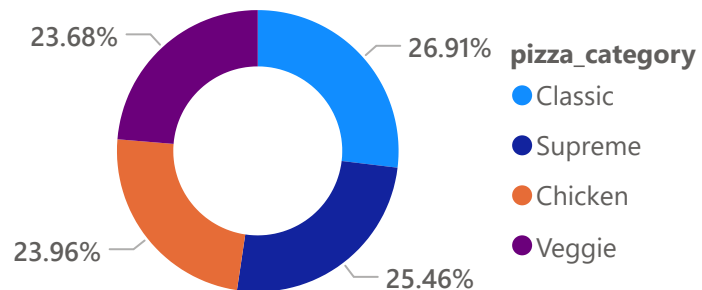
Daily Trend for Total Orders



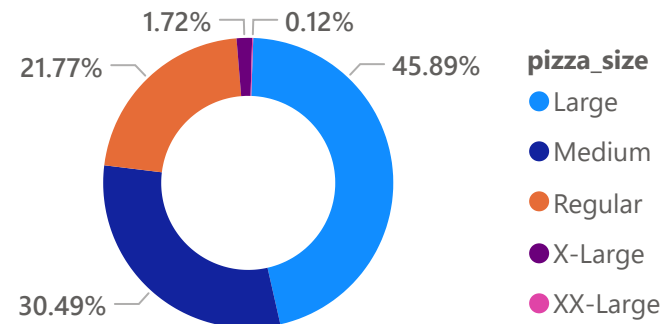
Monthly Trend for Total Orders




% of Sales by Pizza category



% of Sales by Pizza Size



Total Pizzas Sold by Pizza Category





PIZZA SALES REPORT

pizza_category

All

01-01-2015



31-12-2015



HOME

BEST/ WORST SELLERS

817.86K

Total_Revenue

38.31

Avg_order_value

49574

Total_pizzas_sold

2.32

Avg_pizza_per_order

21350

Total_orders

Top 5 Pizzas by Revenue



Top 5 Pizzas by Quantity



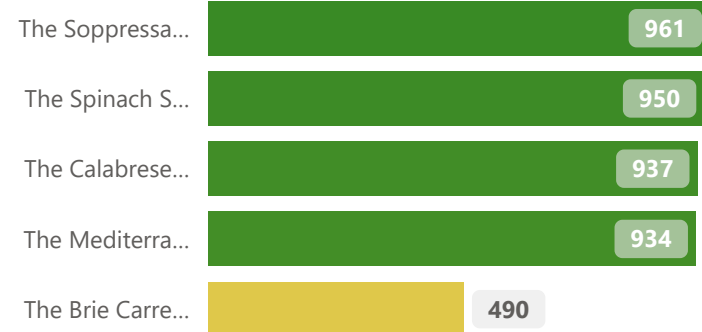
Top 5 Pizzas by Total Orders



Bottom 5 Pizzas by Revenue



Bottom 5 Pizzas by Quantity



Bottom 5 Pizzas by Total Orders

