



# Formação Power Bi Analyst

Desafio de Projeto da DIO

## Relatório de Vendas

Date

01/09/2013



01/12/2014



118,73 Mi

Soma de Sales

1,13 Mi

Soma de Units Sold

9,21 Mi

Soma de Discounts

127,93 Mi

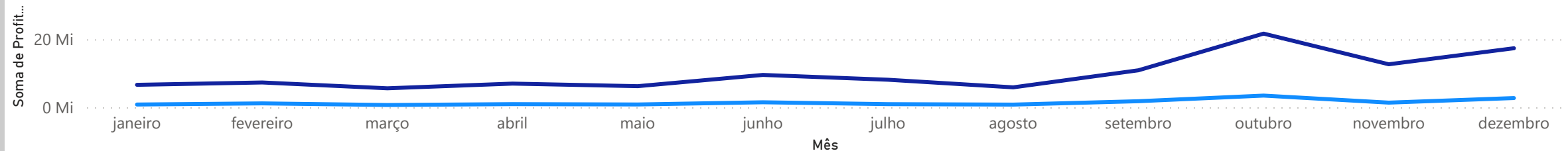
Soma de Gross Sales

101,83 Mi

Soma de COGS

### Soma de Profit e Soma de Sales por Mês

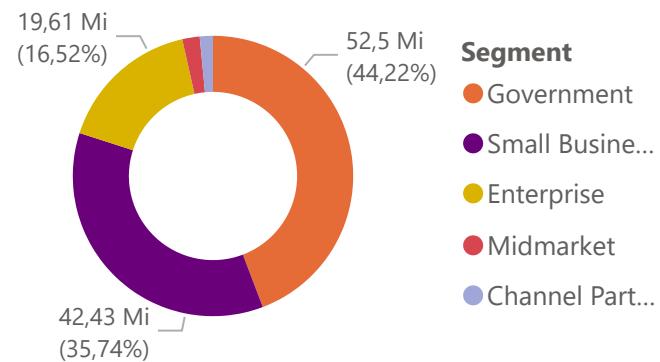
● Soma de Profit ● Soma de Sales



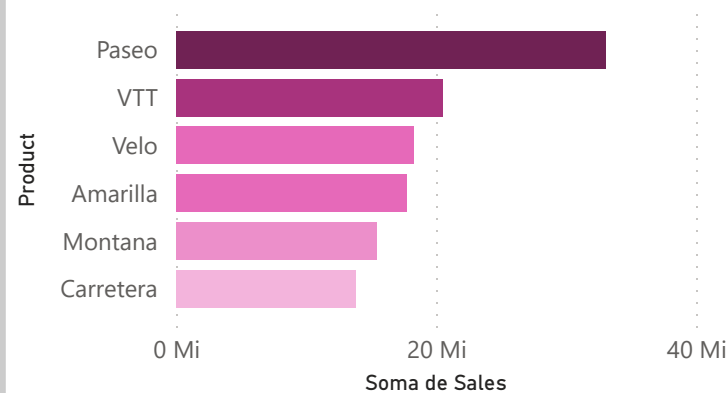
### Sales X Segment

PieChart

Bar Chart




### Sales X Product



### Sales por Country

TreeMap

Map Chart





# Formação Power Bi Analyst

Desafio de Projeto da DIO

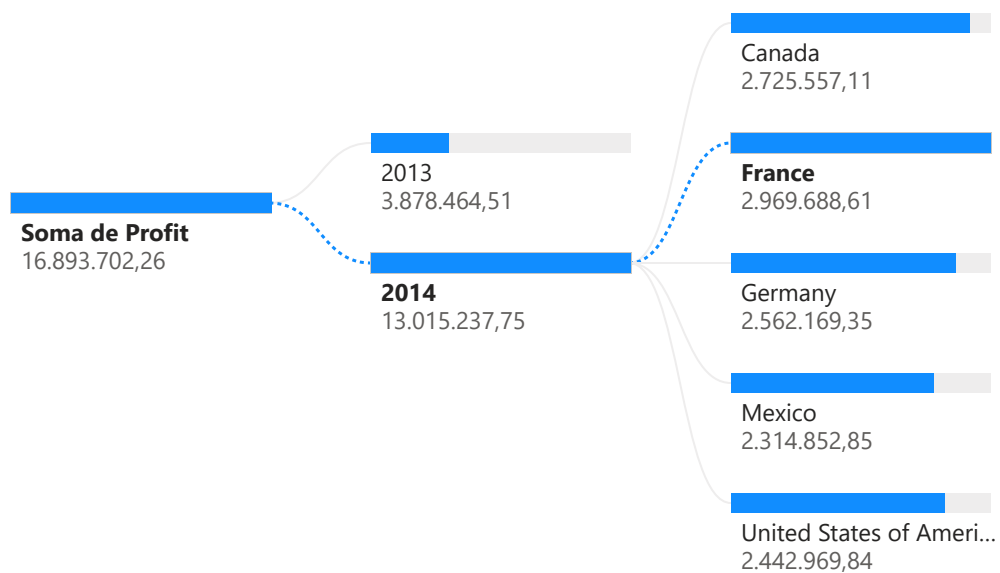
## Relatório de Lucro Detalhado

Ano

2013 2014

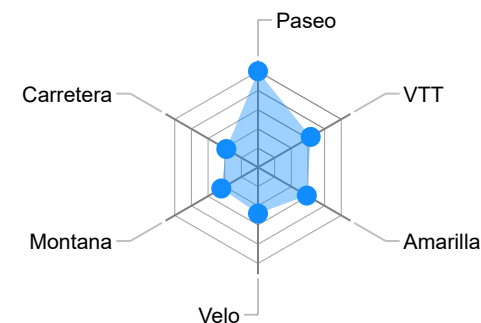
🔍 Ano 2014

🔍 Country




### Soma de Profit por Product

● Soma de Profit



### Soma de Profit por Segment



### Soma de Profit por Ano e Trimestre

