



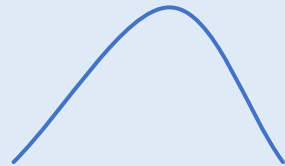
Classical Semi-Supervised Learning



Feature Space




Label Space



Data Distribution

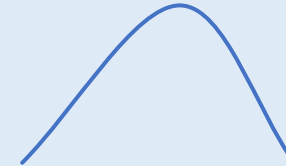
Labeled Data



Feature Space




Label Space



Data Distribution

Unlabeled Data from Closed Environments

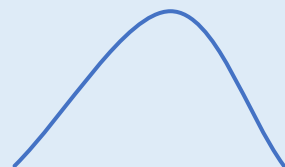
Robust Semi-Supervised Learning



Feature Space




Label Space



Data Distribution

Labeled Data



Feature Space



Label Space



Data Distribution

Unlabeled Data from Open Environments