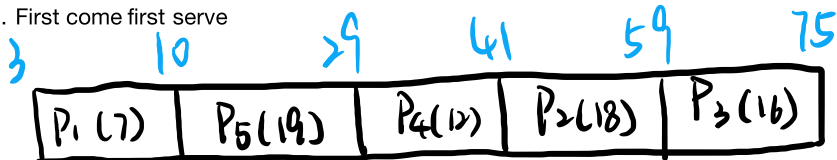
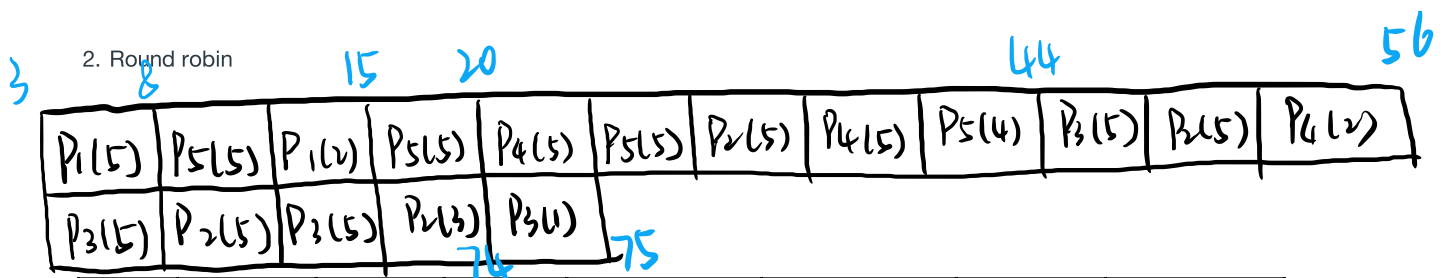


1. First come first serve



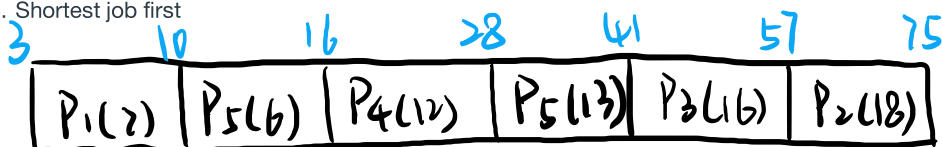
Process	Arrival Time	Burst Time	Start Time	Completion Time	Turnaround Time	Waiting Time	Response Time
P1	3	7	3	10	7	0	0
P5	7	19	10	29	22	3	3
P4	16	12	29	41	25	13	13
P2	23	18	41	59	36	18	18
P3	34	16	59	75	41	25	25
AVG					26.2	11.8	11.8

2. Round robin



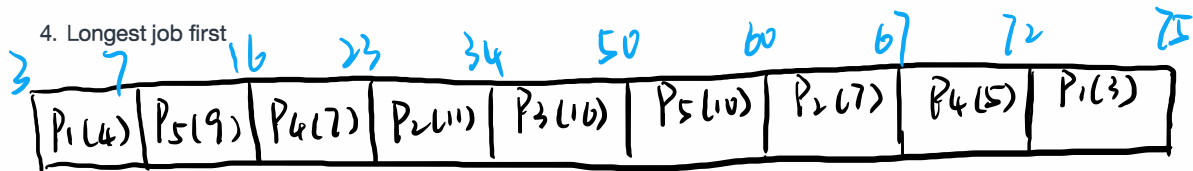
Process	Arrival Time	Burst Time	Start Time	Completion Time	Turnaround Time	Waiting Time	Response Time
P1	3	7	3	15	12	5	0
P5	7	19	8	44	37	18	1
P4	16	12	20	56	40	28	4
P2	23	18	35	74	51	33	12
P3	34	16	44	75	41	25	10
AVG					36.2	21.8	5.4

3. Shortest job first



Process	Arrival Time	Burst Time	Start Time	Completion Time	Turnaround Time	Waiting Time	Response Time
P1	3	7	3	10	7	0	0
P5	7	19	10	41	34	15	3
P4	16	12	16	28	12	0	0
P3	34	16	41	57	23	7	7
P2	23	18	57	75	52	34	34
AVG					25.6	11.2	8.8

4. Longest job first



Process	Arrival Time	Burst Time	Start Time	Completion Time	Turnaround Time	Waiting Time	Response Time
P1	3	7	3	75	72	65	0
P5	7	19	7	60	53	34	0
P4	16	12	16	72	56	44	0
P2	23	18	23	67	44	26	0
P3	34	16	34	50	16	0	0
AVG					48.2	33.8	0