

Project 5: Sentiment analysis for marketing

Project Title: *Sentiment Analysis*

PHASE 1 : Problem definition and design thinking

Problem statement:

This type of project can show you what it's like to work as an NLP specialist. For this project, you want to find out how customers evaluate competitor products, i.e., what they like and dislike. It's a great business case. Learning what customers like about competing products can be a great way to improve your own product, so this is something that many companies are actively trying to do. Employ different NLP methods to get a deeper understanding of customer feedback and opinion.

Problem definition:

The problem is to perform sentiment analysis on customer feedback to gain insights into competitor products. By understanding customer sentiments, companies can identify strengths and weaknesses in competing products, thereby improving their own offerings. This project requires utilizing various NLP methods to extract valuable insights from customer feedback.

Submission by : YOGESH A , Reg no:710021106041

Department of Electronics & Communication, Anna university RC Coimbatore.

Draft saved

File Edit View Run Add-ons Help

 Share Save Version

0

● Draft Session (47m)

[1]:

The pandas package is imported using the variable pd

[2]:

▶

	tweet_id	airline_sentiment	airline_sentiment_confidence
0	57030613367760513	neutral	1.0000

1

Data


+ Add Data



Input

▼ twitter-airline-sentiment

Tweets.csv

▼  database.sqlite

Tweets

Output (56KB / 19.5GB)

- ▶  /kaggle/working



Models

1

+ Add Models



Problem statement explanation:

- The project's objective is to perform sentiment analysis on customer feedback regarding competitor products.
- By utilizing various NLP methods, the aim is to extract valuable insights into customer sentiments, allowing companies to identify strengths and weaknesses in competing products.
- These insights enable data-driven decision-making, influencing product development, marketing strategies, and ultimately, improving overall customer satisfaction and competitive advantage.
- Continuous monitoring of evolving sentiments is essential for staying responsive to changing customer perceptions.

WHAT IS SENTIMENTAL ANALYSIS?

- Sentiment analysis is a Natural Language Processing (NLP) task that involves determining the sentiment or emotional tone expressed in a piece of text (Involves understanding emotions through symbolic expressions and text data)

PROJECT OBJECTIVE: To perform sentimental analysis on the given dataset – **twitter US airlines sentiment** to guide the company's decision

COLLECTION OF DATASET AND PRE-PROCESSING:

- The data is collected from the allotted dataset -- Twitter US Airline Sentiment { *SOURCE : KAGGLE* }
- We analyse the dataset for unfilled/empty responses.
- Either the given data can be structured into a proper form or we can deploy ML and deep learning to process the unstructured data.
- The dataset is imputed for the empty spaces using statistical techniques like –
Mean - Primarily for numerical data
Median and Mode – for Textual and other forms of data

Tweets [Read-Only] - Excel

File Home Insert Page Layout Formulas Data Review View Help Tell me what you want to do

Clipboard Font Alignment Number Styles Cells Editing

tweet_id

	A	B	C	D	E	F	G	H	I	J	K	L	M	N	O	P	Q	R	S	T	U	V
1	tweet_id	airline_ser	airline_ser	negativere	negativere	airline	airline_ser	name	negativere	retweet_c	text	tweet_coord	tweet_cre	tweet_loc	user_timezone							
2	5.7E+17	neutral	1			Virgin America	cairdin			0	@VirginAmerica	What @dhepbu	#####		Eastern Time (US & Canada)							
3	5.7E+17	positive	0.3486		0	Virgin America	jnardino			0	@VirginAmerica	plus you've add	#####		Pacific Time (US & Canada)							
4	5.7E+17	neutral	0.6837			Virgin America	yvonnalynn			0	@VirginAmerica	I didn't today...	#####	Lets Play	Central Time (US & Canada)							
5	5.7E+17	negative	1	Bad Flight	0.7033	Virgin America	jnardino			0	@VirginAmerica	it's really aggre	#####		Pacific Time (US & Canada)							
6	5.7E+17	negative	1	Can't Tell	1	Virgin America	jnardino			0	@VirginAmerica	and it's a really	#####		Pacific Time (US & Canada)							
7	5.7E+17	negative	1	Can't Tell	0.6842	Virgin America	jnardino			0	@VirginA		#####		Pacific Time (US & Canada)							
8	5.7E+17	positive	0.6745		0	Virgin America	cjmcginnis			0	@VirginAmerica	yes, nearly ever	#####	San Franci	Pacific Time (US & Canada)							
9	5.7E+17	neutral	0.634			Virgin America	pilot			0	@VirginAmerica	Really missed a	#####	Los Angele	Pacific Time (US & Canada)							
10	5.7E+17	positive	0.6559			Virgin America	dhepburn			0	@virginamerica	Well, I didn'tâ€	#####	San Diego	Pacific Time (US & Canada)							
11	5.7E+17	positive	1			Virgin America	YupitsTate			0	@VirginAmerica	it was amazing,	#####	Los Angele	Eastern Time (US & Canada)							
12	5.7E+17	neutral	0.6769		0	Virgin America	idk_but_youtube			0	@VirginAmerica	did you know th	#####	1/1 loner s	Eastern Time (US & Canada)							
13	5.7E+17	positive	1			Virgin America	HyperCamiLax			0	@VirginAmerica	I <3 pretty gr	#####	NYC	America/New_York							
14	5.7E+17	positive	1			Virgin America	HyperCamiLax			0	@VirginAmerica	This is such a gr	#####	NYC	America/New_York							
15	5.7E+17	positive	0.6451			Virgin America	mollanderson			0	@VirginAmerica	@virginmedia I'	#####		Eastern Time (US & Canada)							
16	5.7E+17	positive	1			Virgin America	sjespers			0	@VirginAmerica	Thanks!	#####	San Franci	Pacific Time (US & Canada)							
17	5.7E+17	negative	0.6842	Late Flight	0.3684	Virgin America	smartwatermelon			0	@VirginAmerica	SFO-PDX sched	#####	palo alto, c	Pacific Time (US & Canada)							
18	5.7E+17	positive	1			Virgin America	ItzBrianHunty			0	@VirginAmerica	So excited for n	#####	west covin	Pacific Time (US & Canada)							
19	5.7E+17	negative	1	Bad Flight	1	Virgin America	heatherovieda			0	@VirginAmerica	I flew from NY	#####	this place c	Eastern Time (US & Canada)							
20	5.7E+17	positive	1			Virgin America	thebrandiray			0	I â€œ, flying @VirginAmerica. â€œ	#####	Somewher	Atlantic Time (Canada)								
21	5.7E+17	positive	1			Virgin America	JNLpierce			0	@VirginAmerica	you know what	#####	Boston V	Quito							
22	5.7E+17	negative	0.6705	Can't Tell	0.3614	Virgin America	MISSGJ			0	@VirginAmerica	why are your fi	#####									
23	5.7E+17	positive	1			Virgin America	DT_Les			0	@VirginAn	[40.74804263, -73.95	#####									
24	5.7E+17	positive	1			Virgin America	ElvinaBeck			0	@VirginAmerica	I love the hipst	#####	Los Angele	Pacific Time (US & Canada)							
25	5.7E+17	neutral	1			Virgin America	rjlynch21086			0	@VirginAmerica	will you be mak	#####	Boston, M	Eastern Time (US & Canada)							
26	5.7E+17	negative	1	Customer	0.3557	Virgin America	ayeevickiee			0	@VirginAmerica	you guys messe	#####	714	Mountain Time (US & Canada)							
27	5.7E+17	negative	1	Customer	1	Virgin America	Leora13			0	@VirginAmerica	status match pr	#####									
28	5.7E+17	negative	1	Can't Tell	0.6614	Virgin America	meredithjlynn			0	@VirginAmerica	What happenec	#####									
29	5.7E+17	neutral	0.6854			Virgin America	AdamSinger			0	@VirginAmerica	do you miss me	#####	San Franci	Central Time (US & Canada)							
30	5.7E+17	negative	1	Bad Flight	1	Virgin America	blackjackpro911			0	@VirginAn	[42.361016, -71.020C	#####	San Mateo, CA & Las Vegas, NV								
31	5.7E+17	neutral	0.615		0	Virgin America	TenantsUpstairs			0	@VirginAn	[33.94540417, -118.4	#####	Brooklyn	Atlantic Time (Canada)							

Tweets

Ready

100%

← → ↻ kaggle.com/zeus24/ibm-nm-ai-sentianalysis/edit

IBM_NM_AI_sentianalysis Draft saved

File Edit View Run Add-ons Help

+ ✂ 📄 📌 ▶ ▶▶ Run All Code

● Draft Session (1h:17m)

We now identify the columns that have blank responses.

```
data["airline"].drop_duplicates()
```

```
[17]: 0      Virgin America
      504      United
      4326     Southwest
      6746      Delta
      8966     US Airways
      11879    American
      Name: airline, dtype: object
```

VIRGIN AMERICA, UNITED, SOUTHWEST, DELTA, US AIRWAYS, AMERICAN are the airlines.

```
data["airline_sentiment_confidence"].drop_duplicates()
```

```
[18]: 0      1.0000
      1      0.3486
      2      0.6837
      6      0.6745
      7      0.6340
      ...
      14562  0.7257
      14569  0.7241
      14587  0.6384
      14594  0.7094
      14635  0.3487
      Name: airline_sentiment_confidence, Length: 1023, dtype: float64
```

```
data["airline_sentiment"].drop_duplicates()
```

```
[19]: 0      neutral
      1      positive
      3      negative
      Name: airline_sentiment, dtype: object
```

Notebook

Data

+ Add Data

Input

- twitter-airline-sentiment
 - Tweets.csv
 - database.sqlite
 - Tweets

Output (56KB / 19.5GB)

- /kaggle/working

Models

+ Add Models

No models added

Add a Kaggle model

Notebook options

- The independent variables of sentiment analysis are categorized.

TECHNIQUES FOR ANALYSIS:

BAG OF WORD[BoW]:

- The value in each dimension represents the frequency of the word's occurrence in the document.
- To perform sentiment analysis, you can use these word frequency vectors to train a machine learning model (e.g., Naive Bayes, Logistic Regression) to classify text into positive, negative, or neutral sentiments.

WORD EMBEDDINGS:

- Word embeddings capture semantic relationships between words. Words with similar meanings are represented as vectors close to each other in this vector space.
- In sentiment analysis, the document is represented as a combination of the word vectors within it.
- Then, the document representations are used as features to train machine learning models for sentiment classification.

Transformer Models: BERT (Bidirectional Encoder Representations from Transformers):

- BERT (Bidirectional Encoder Representations from Transformers) takes into account the context of a word by considering both the left and right context[captures the meaning of words in a more sophisticated manner].
- Transformers are known for their state-of-the-art performance in NLP tasks and have the ability to capture nuanced sentiment, context, and sarcasm in text.

Traditional Method for Sentiment Analysis:

- Using reference dictionaries , the traditional sentiment analysis assigns a score for each of the words in a sentence. The average of these scores is calculated and the sentiment of the text is then interpreted.

DEPLOYMENT OF MACHINE LEARNING:

- ML Ops is the process of deploying a machine learning model and integrating it into software that can be used by end users
- Machine learning involves giving data to a model to make predictions using statistical models, while deep learning uses artificial neural networks to process unstructured data like images, videos, and text.
- The common machine learning models:
 1. Logistic Regression
 2. Decision Trees
 3. Random Forest
 4. Support Vector Machines (SVM)
 5. k-NN
 6. Naive Bayes
 7. Neural Networks (Deep Learning)
 8. Clustering Algorithms
 9. Time Series Models

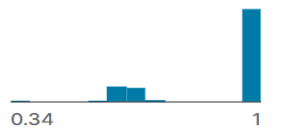

FEATURE EXTRACTION:

- We perform sentiment analysis using the independent variables and above ML models
- After we impute the dataset, the factors important for the sentiment in a response are filtered out.
- Consider, the tweet_id column in the dataset does not provide any form of sentiment. Likewise the values are noted down based on their weightage in the analysis.
- The dataset contains different reasons and texts, but the sentiments and sentiment confidence are groupable

← → ↻ kaggle.com/datasets/crowdfunder/twitter-airline-sentiment/data 📄 🔍 📌 ☆ ⚙️ 🗨️ 📱 🌐

Tweets.csv (3.42 MB) 📄 🔄 ⏪

Detail Compact Column 6 of 15 columns ▾

airline_sentiment	# airline_sentiment...	negativereason	# negativereason_c...	airline	text
negative 63%		[null] 37%		United 26%	14427 unique values
neutral 21%		Customer Service ... 20%		US Airways 20%	
Other (2363) 16%		Other (6268) 43%		Other (7905) 54%	
positive	0.3486		0.0	Virgin America	@VirginAmerica plus you've added commercials to the experience... tacky.
neutral	0.6837			Virgin America	@VirginAmerica I didn't today... Must mean I need to take another trip!
negative	1.0	Bad Flight	0.7033	Virgin America	@VirginAmerica it's really aggressive to blast obnoxious "entertainment" in your guests' faces &...
negative	1.0	Can't Tell	1.0	Virgin America	@VirginAmerica and it's a really big bad thing about it

VISUALIZATION AND INSIGHTS:

- After we analyze the dataset and create ML models, the data is visualized if necessary and the insights are generated/provided with reference to the data.
- In this project, we will use Artificial Neural Networks(ANN) model for the analysis of the dataset.
- After the successful development of the ML model, insights and visalization are obtained.
- The plotting of the dataset that has been analyzed is carried out using
 1. Pandas Plotting
 2. Matplotlib
 3. Seaborn