

Credit Card Transaction Report

Week_Start_Date

All

F

M

Low

Med

High

Q2

Q3

Q1

Q4

Week_Num

All

Count

656K

Total Amt

45M

Revolving Balance

12M

Total Interest

7.84M

REVENUE

55M

Delinquent Acc

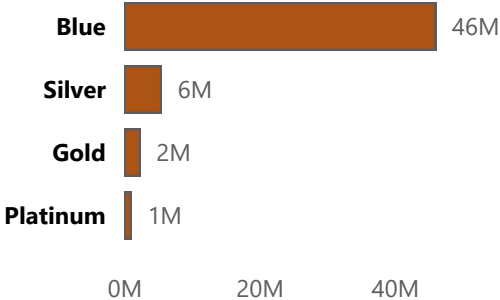
0.06

Aveg. satisfaction s...

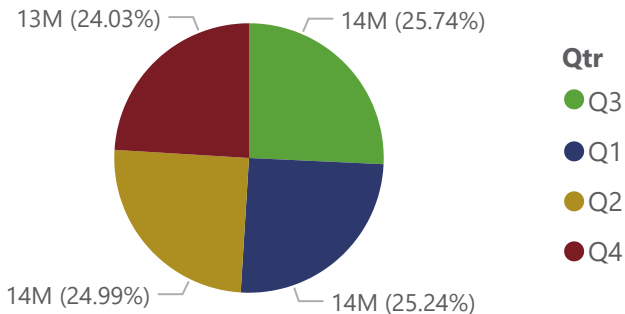
3.19

Card_Category	Sum of Revenue	Sum of Total_Trans_Amt	Sum of Total_Revolving_Bal
Blue	46139398	36957875	10616925
Silver	5586332	4586746	786583
Gold	2454072	2024078	257031
Platinum	1135608	953314	92964
Total	55315410	44522013	11753503

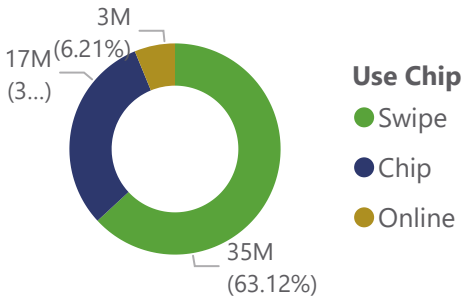
Sum of Revenue by Card_Category



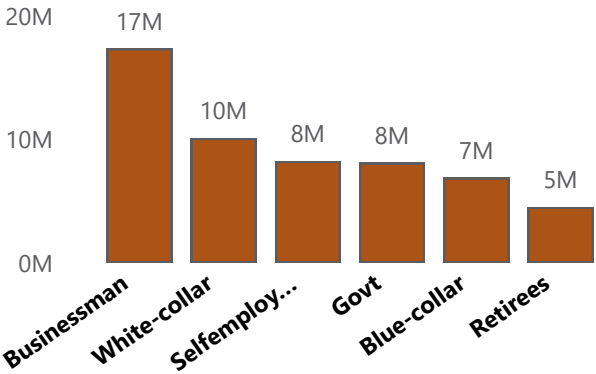
Revenue by Qtr



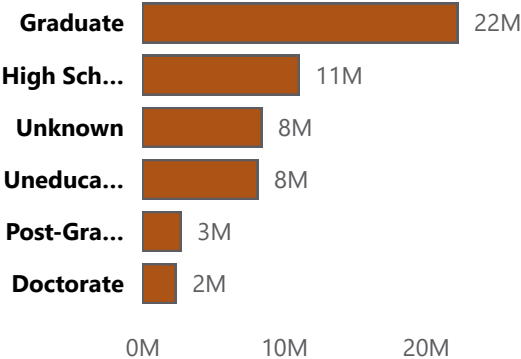
Sum of Revenue by Use Chip



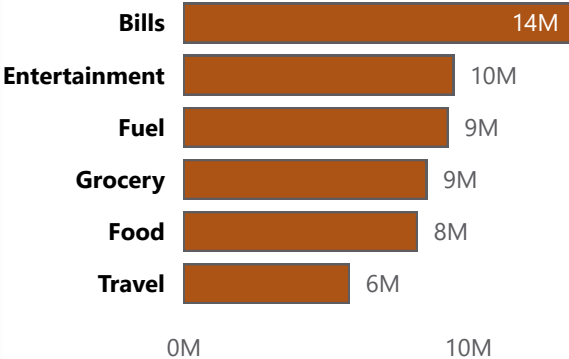
Sum of Revenue by Customer_Job



Sum of Revenue by Education_Level



Sum of Revenue by Exp Type



Credit Card Customer Report

Week_Start_Date

All

F

M

Low

Med

High

Q2

Q3

Q1

Q4

Week_Num

All

Count

656K

Income

576M

REVENUE

55M

Total Interest

7.84M

Revolving Balance

12M

Delinquent Acc

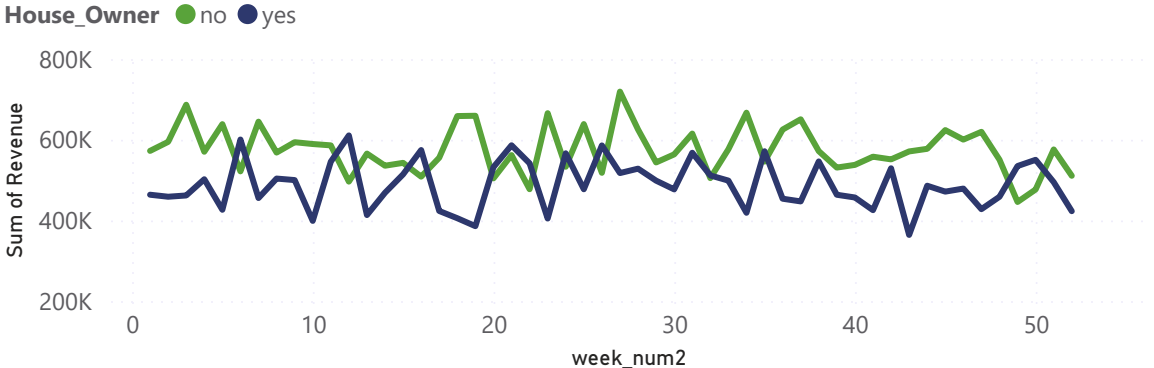
0.06

Aveg. satisfaction score

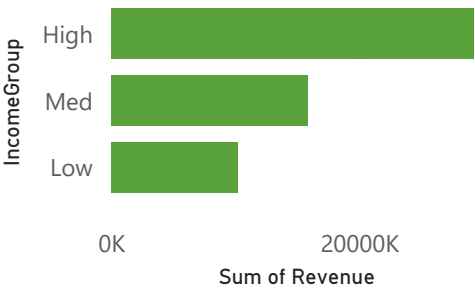
3.19

Customer_Job	Count of Revenue	Count of Total_Trans_Amt	Count of Total_Revolving_Bal
Blue-collar	1579	1579	1579
Businessman	1901	1901	1901
Govt	1525	1525	1525
Retirees	986	986	986
Selfemployed	2575	2575	2575
White-collar	1542	1542	1542
Total	10108	10108	10108

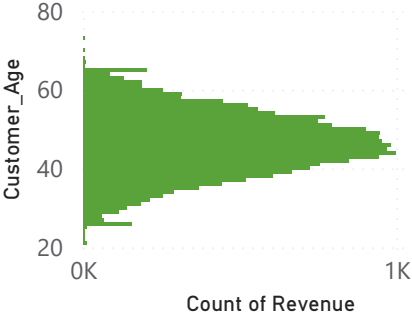
Revenue by House Owner & Car Owner



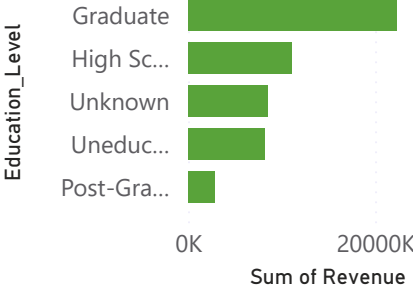
Revenue by IncomeGroup



Revenue by AgeGroup



Revenue by IncomeGroup



Revenue by Qtr

