

HR ANALYTICS DASHBOARD

Associates Degree

Bachelor's Degree

Doctoral Degree

High School

Master's Degree

All Employees

282

Active Employees

238

Attrition

44

Attrition Rate

15.60%

Average Employees Age

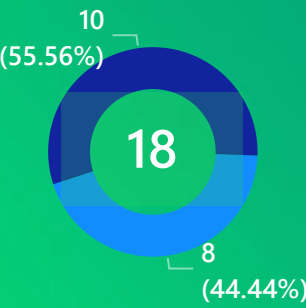
37

Attrition Rate By Gender For Different Age Group


Under 25



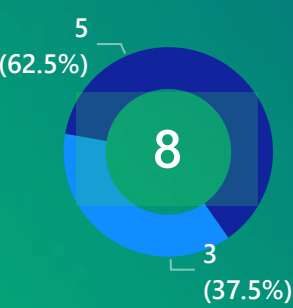
25 - 34



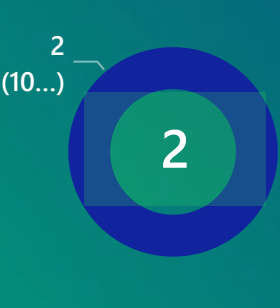
35 - 44



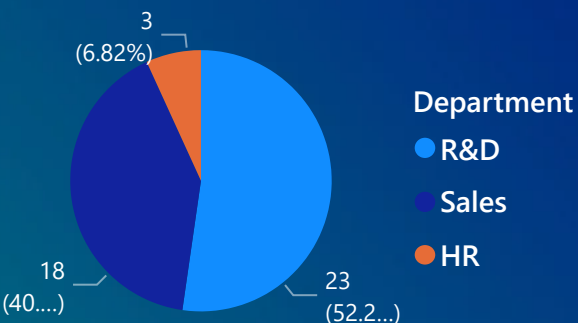
45 - 54



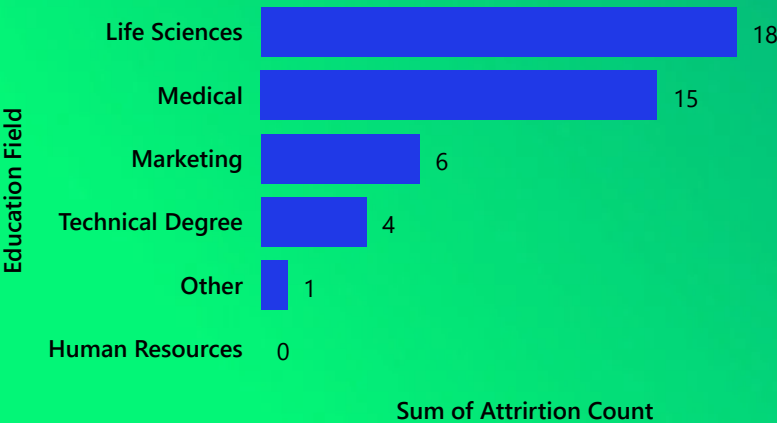
Over 55



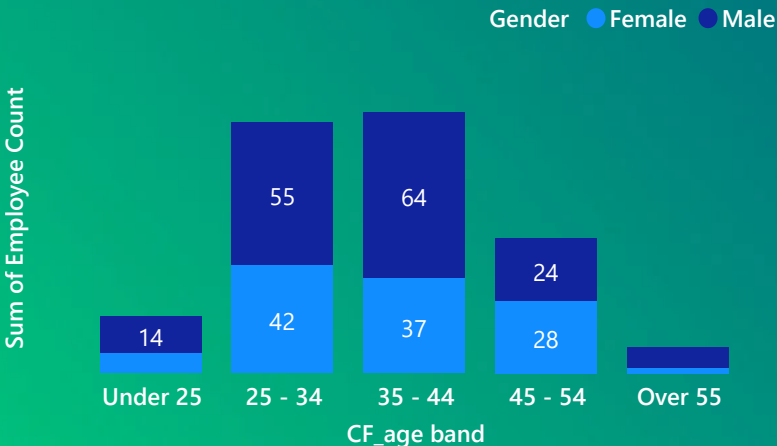
Department Wise Attrition



Education Field Wise Attrition



NO. of Employees By Age Group



Job Satisfaction Rating

Job Role	1	2	3	4	Total
Healthcare Representative	7	3	5	6	21
Human Resources	2	5	1	4	12
Laboratory Technician	11	12	15	19	57
Manager	2	1	5	11	19
Manufacturing Director	6	6	11	10	33
Research Director	3	3	3	4	13
Research Scientist	10	6	18	12	46
Sales Executive	10	14	18	24	66
Sales Representative	1	4	7	3	15