



# HIRING REPORT

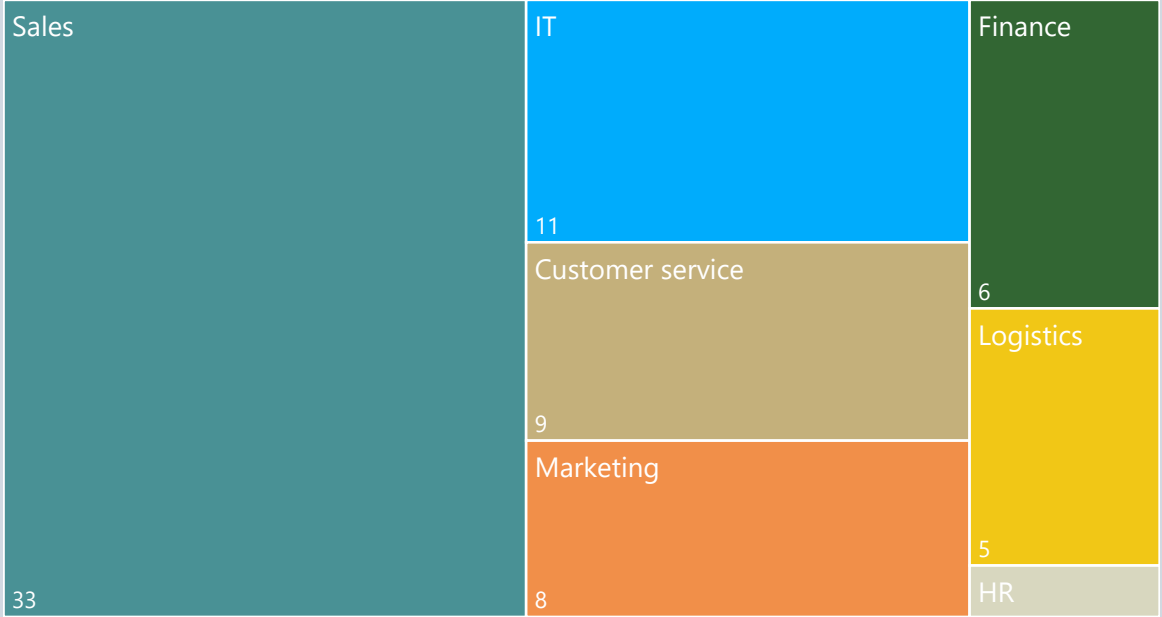


## Years

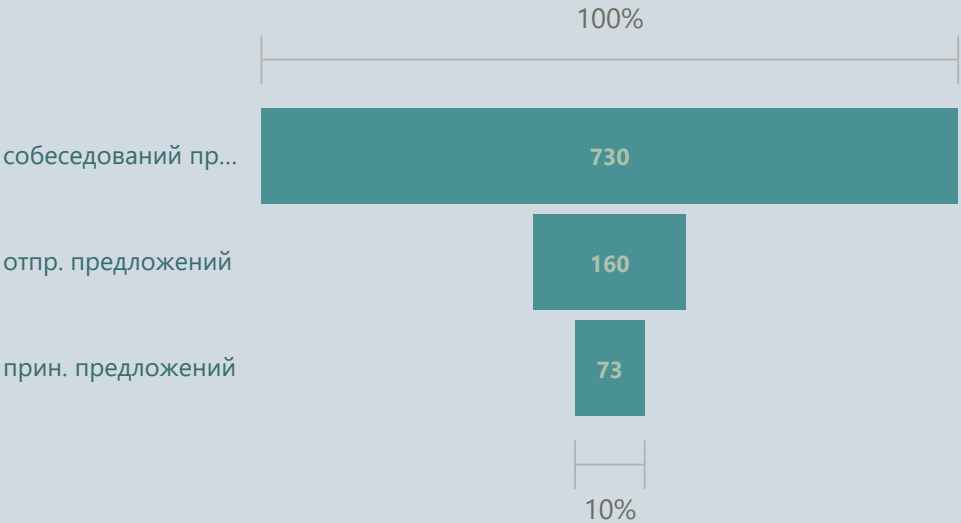
- Select all
- 2018
- 2019
- 2020

hiring	Customer service	Finance	HR	IT	Logistics	Marketing	Sales	Total
собеседований проведено	90	60	10	110	50	80	330	730
отпр. предложений	20	13	2	24	11	18	72	160
прин. предложений	9	6	1	11	5	8	33	73
Total	119	79	13	145	66	106	435	963

## Hired employees by departments



## Hiring efficiency



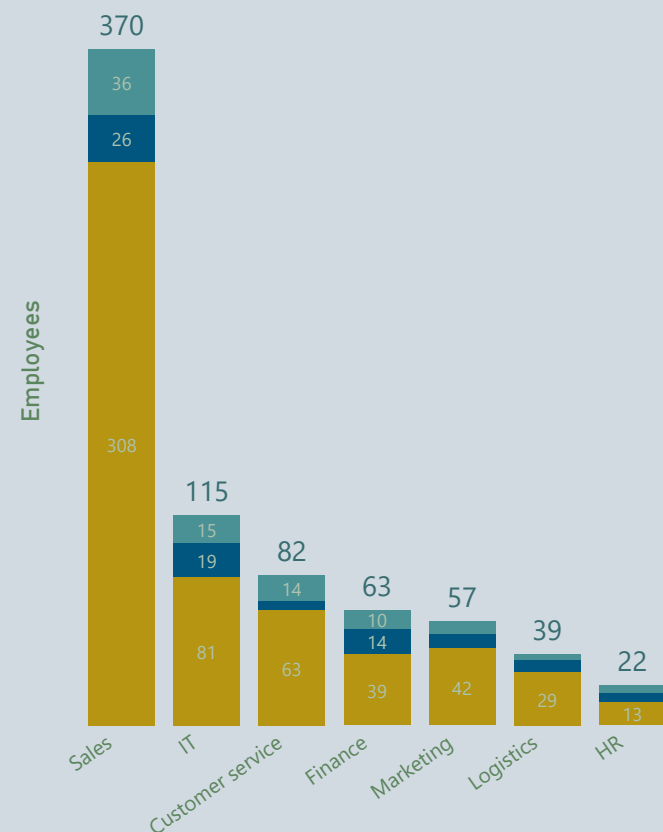


# FIRING REPORT



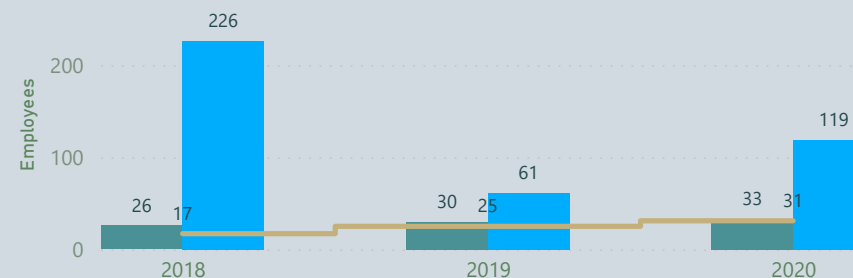
## Quantity of employees by departments with details

● Действующие сотрудники ● На испытат.сроке ● Уволенные



## Fired and hired new employees by years

● Fired persons ● New workers acc to headcount ● Hired acc to hiring report

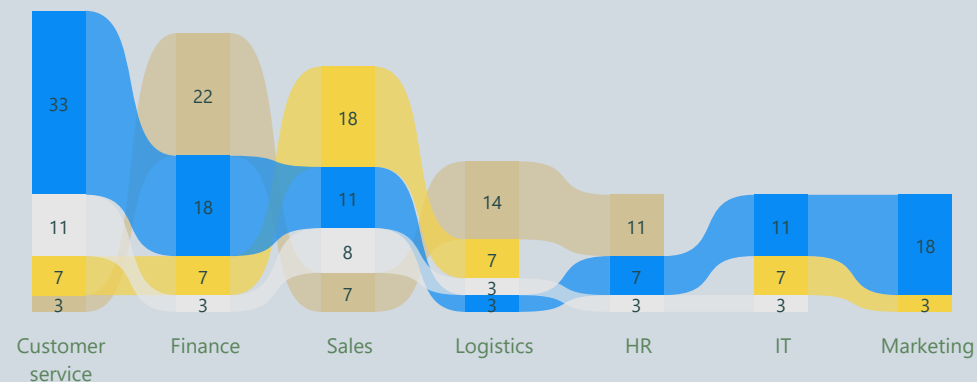


## Years

- Select all
- 2018
- 2019
- 2020

## Structure fired persons by reasons and departments

● Выход на пенсию ● Личные причины ● Лучшие возможности ● Прочие причины



## Departments

- Select all
- Customer service
- Finance
- HR
- IT
- Logistics
- Marketing
- Sales



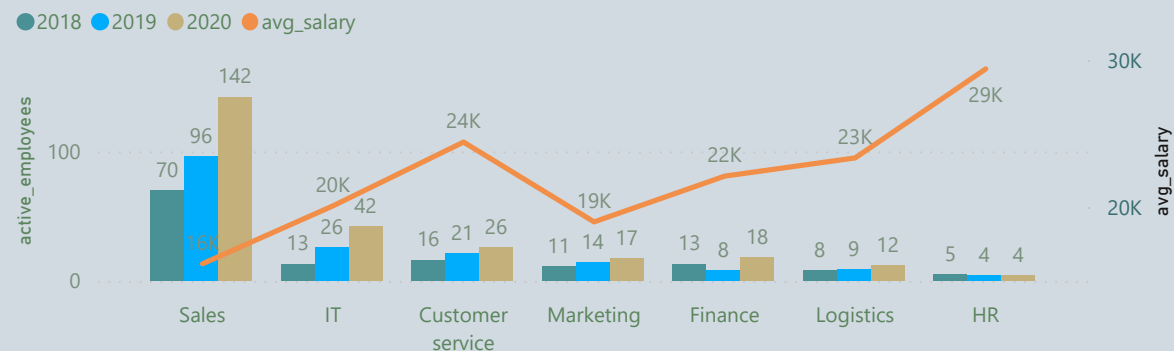
# BENEFIT REPORT



Average salary in company

19 171

Active employees and average salary by years and departments



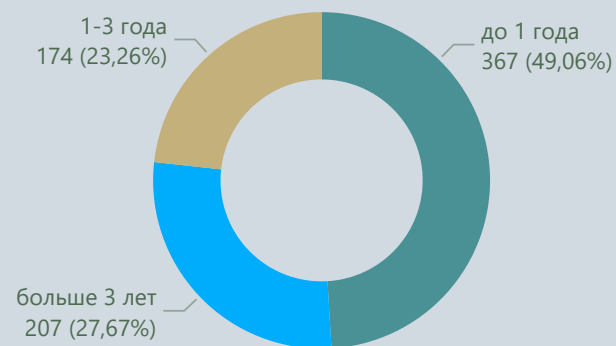
Average salary in departments:  
Sales, Customer service, HR,  
Finance, IT, Marketing, Logistics

19 171

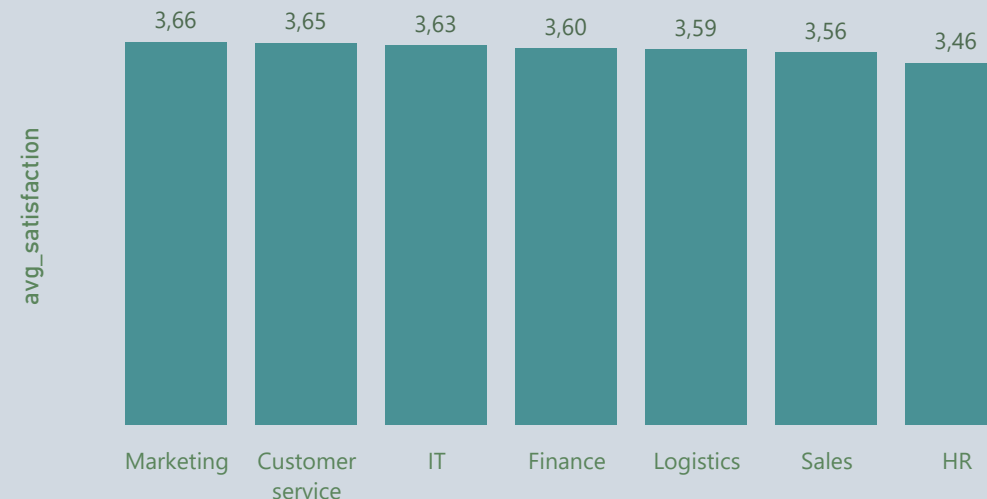
Years

- ☒ Select all
- ☐ 2018
- ☐ 2019
- ☐ 2020

Structure of personell in departments: Sales, Customer service, HR, Finance, IT, Marketing, Logistics



Range of departments by satisfaction



Departments

- ☒ Select all
- ☐ Customer service
- ☐ Finance
- ☐ HR
- ☐ IT
- ☐ Logistics
- ☐ Marketing
- ☐ Sales