

Total Customer Count

7043

Percentage of Churn rate

26.54

Type of Contract

| Month-to-month

| One year

| Two year

Year of Contract

4K

2K

0K

Month-to-month

Two year
Contract

One year



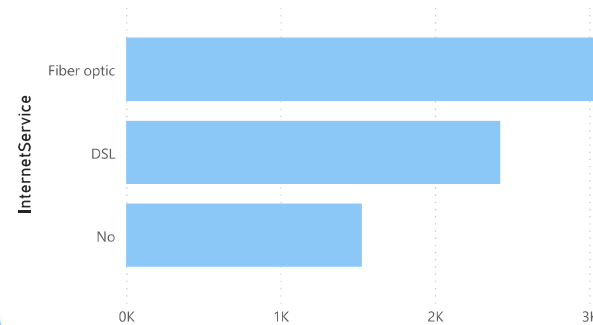
Churn Dataset Analysis And Visualization



Count of Churn with respect to Total Customer



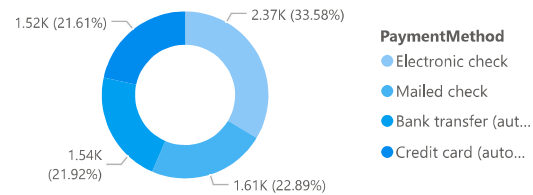
Churn by Type of Internet Services



Sum of Monthly Charges

\$456.12K

Churn by Payment Method



Sum of Yearly and Sum of Monthly Charges

Sum of Yearly Chargers

\$16.06M

Sum of Monthly Chargers

\$456.1K

Risk of Churn

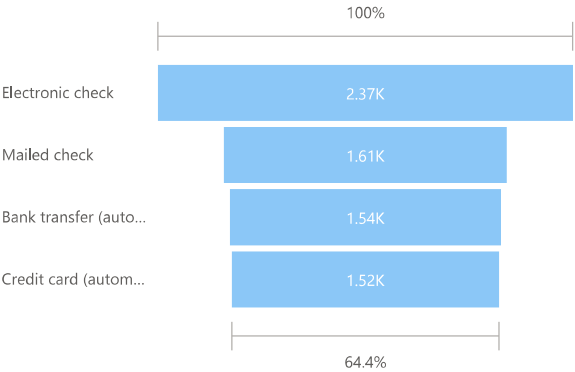
No

Yes

Services Customer Signer Up for

- Device Protection
- Online Backup
- Online Security
- Phone Service
- Streaming Movies
- Streaming Tv
- Tech Support

Split based on the payment menthod.



Gender Based Spilt

