

# HR ANALYTICS DASHBOARD

Education  
2017

Employee Count

Attrition Count

Attrition Rate

Active Employee

Avg. Age

Attrition by Age

1,470

237

16.12%

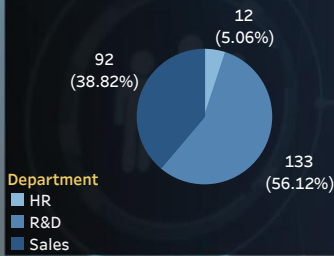
1,233

37

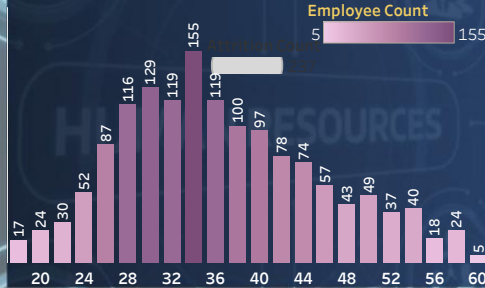
Female 87

Male 150

## Department wise Attrition



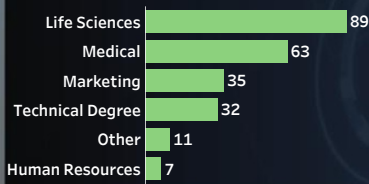
## No of Employee by age Group



## Job Satisfaction

Job Role	Job Satisfaction				Grand Total
	1	2	3	4	
Healthcare Repr..	26	19	43	43	131
Human Resources	10	16	13	13	52
Laboratory Tech..	56	48	75	80	259
Manager	21	21	27	33	102
Manufacturing D..	26	32	49	38	145
Research Director	15	16	27	22	80
Research Scienti..	54	53	90	95	292
Sales Executive	69	54	91	112	326
Sales Represent..	12	21	27	23	83
Grand Total	289	280	442	459	1,470

## Education field wise attrition



## Attrition Rate by Gender Different Age Group

