

Super Store Sales Dashboard

Region

Central

East

South

West

Sales

7.71K

Profit

121.3

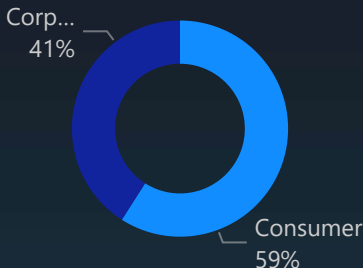
Quantity

80

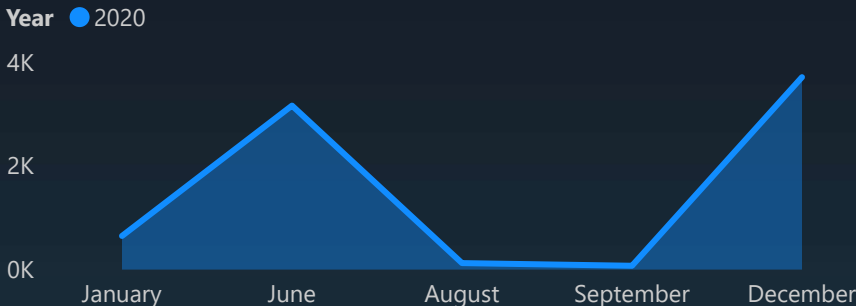
Sales

5

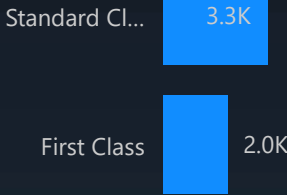
Sum of Sales by Segment



Monthly Sales



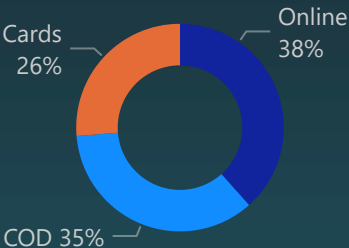
Sales by Ship Mode



Sum of Sales and Sum of Profit by State



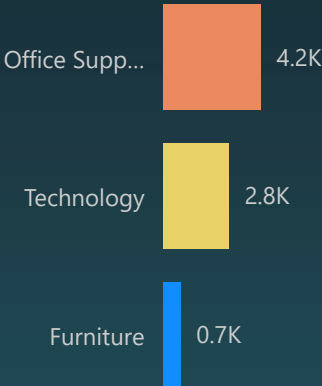
Sum of Sales by Payment Mode




Monthly Profits



Sales by Category



Sales by Sub-Category



Super Store Sales Forecast - 15 Days Forecast

Sum of Sales by Order Date



Sum of Sales by Order Date



Sales by State

