

See discussions, stats, and author profiles for this publication at: <https://www.researchgate.net/publication/354892238>

# Brain health: Key to health, productivity, and well-being

Article in *Alzheimer's & Dementia* · September 2021

DOI: 10.1002/alz.12478

CITATIONS

32

READS

979

42 authors, including:



**Abolfazl Avan**

The University of Western Ontario

62 PUBLICATIONS 2,047 CITATIONS

[SEE PROFILE](#)



**Vladimir Hachinski**

The University of Western Ontario

362 PUBLICATIONS 38,473 CITATIONS

[SEE PROFILE](#)



**Anne Hege Aamodt**

Oslo University Hospital

97 PUBLICATIONS 7,684 CITATIONS

[SEE PROFILE](#)



**Suvarna Alladi**

National Institute of Mental Health and Neuro Sciences

257 PUBLICATIONS 5,886 CITATIONS

[SEE PROFILE](#)

## PERSPECTIVE

## Brain health: Key to health, productivity, and well-being

Abolfazl Avan<sup>1</sup>  | Vladimir Hachinski<sup>2,3,4</sup> | the Brain Health Learn and Act Group<sup>#</sup><sup>1</sup> Department of Public Health, School of Medicine, Mashhad University of Medical Sciences, Mashhad, Iran<sup>2</sup> Department of Clinical Neurological Sciences, Schulich School of Medicine and Dentistry, University of Western Ontario, London, ON, Canada<sup>3</sup> Department of Epidemiology and Biostatistics, Schulich School of Medicine and Dentistry, University of Western Ontario, London, ON, Canada<sup>4</sup> Robarts Research Institute, Schulich School of Medicine and Dentistry, University of Western Ontario, London, ON, Canada

## Correspondence

Vladimir Hachinski, Distinguished University Professor, Robarts Research Institute, Department of Clinical Neurological Sciences, University of Western Ontario, 1151 Richmond St. N, London, ON N6A 5B7, Canada.

E-mail: [vladimir.hachinski@lhsc.on.ca](mailto:vladimir.hachinski@lhsc.on.ca)<sup>#</sup> The Brain Health Learn and Act Group is listed in the Appendix.

[Correction added on February 25, 2022, after first online publication: In the initial publication of this article, a superscript 1 was incorrectly included after the Brain Health Learn and Act Group in the byline, indicating an affiliation with the Department of Public Health, School of Medicine, Mashhad University of Medical Sciences, Mashhad, Iran. This affiliation footnote for the Brain Health Learn and Act Group has now been removed.]

## Abstract

Brain health is essential for physical and mental health, social well-being, productivity, and creativity. Current neurological research focuses mainly on treating a diseased brain and preventing further deterioration rather than on developing and maintaining brain health. The pandemic has forced a shift toward virtual working environments that accelerated opportunities for transdisciplinary collaboration for fostering brain health among neurologists, psychiatrists, psychologists, neuro and socio-behavioral scientists, scholars in arts and humanities, policymakers, and citizens. This could shed light on the interconnectedness of physical, mental, environmental, and socioeconomic determinants of brain disease and health. We advocate making brain health the top priority worldwide, developing common measures and definitions to enhance research and policy, and finding the cause of the decline of incidence of stroke and dementia in some countries and then applying comprehensive customized cost-effective prevention solutions in actionable implementation units. Life cycle brain health offers the best single individual, communal, and global investment.

## KEYWORDS

brain health, Brain Health Learn and Act Group, collaboration, definition, dementia, ischemic heart disease, mental health, prevention, promotion, stroke, triple threat

## 1 | INTRODUCTION

Progress poses paradoxes: economic growth, prolongation of life expectancy, and increased literacy alongside climate deterioration, growing socioeconomic and health inequalities, and in some circumstances declining happiness and mental health.<sup>1,2</sup> This realization has driven the development of increasingly sophisticated well-being metrics. Such measures can be divided into three general categories: (1) hedonic, reflecting the individual's daily affective state; (2) evaluative of the person's satisfaction of life over a lifetime; and (3) eudemonic in having a purpose or meaning in life.<sup>2</sup> Satisfied individuals are more productive and productivity contributes to well-being. Good brain health is

the common mediator for both, and good brain health is dependent on a healthy body living in nurturing social and natural communities.

Most neurological research focuses on detecting and treating diseased brains, rather than how brain health can be developed, improved, and maintained as we age. Currently, prevention of brain diseases is mostly based on controlling risk factors and to a lesser extent on encouraging protective factors and improving resilience. However, we must also incorporate common physical, psychological, behavioral, environmental (e.g., air pollution, climate change), and socioeconomic measures (e.g., income, social status, and education), as well as age, sex, genetics, and ethnocultural background in our models. The coronavirus disease 2019 (COVID-19) pandemic allowed us to realize the crucial

## RESEARCH IN CONTEXT

1. **Systematic Review:** We reviewed literature using PubMed and websites using Google for terms related to brain health. We aimed to summarize current efforts, plans, and challenges in promoting brain health.
2. **Interpretation:** Current efforts mainly focus on detecting and treating diseased brains, rather than improving or maintaining brain health. There are disparities in health-care access, inequities, discriminations, and lack of funds for studies in this field. The most promising strategy is a lifetime holistic approach to prevention of brain diseases and to promotion of brain health.
3. **Future Directions:** Brain health should become the top priority worldwide. We should gather and converge transdisciplinary expertise on brain health. We need to develop global workgroups and workforces aiming to promote healthy aging through the life-course through electronic, social, and print media. Further, we need to establish an ecosystem to engage synergistically the population, patients, health-care providers, payers for health services, and policymakers.

## HIGHLIGHTS

- Brain health should be recognized as the top global priority of health policies.
- Brain health can be developed, improved, and maintained as we age.
- Human health is interconnected with all life forms and environments.
- There is a lack of a uniform definition of brain health endorsed by major societies.
- Protecting and promoting brain health demands a lifetime holistic approach.

importance of the One Health approach, that is, the interconnectedness of all life forms (humans, nonhumans, and the earth) as the fundamental determinant of brain health and overall health.<sup>3</sup> The factors that promote brain health are diverse, abundant, and interactive.


According to the World Health Organization (WHO), health is “a state of complete physical, mental and social wellbeing and not merely the absence of disease or infirmity.” Given that all our behaviors, actions, and interactions result from the brain's activity, the key to fulfilling the WHO definition depends on brain health. We are our brains, as Hippocrates recognized 2500 years ago: “From the brain and from the brain only, arise our pleasures, joys, laughter and jests as well as our sorrows, pains, griefs, and tears. Through it, we think, see, hear, and distinguish the ugly from the beautiful, the bad from the

## Box 1. Obstacles to protecting and promoting brain health

- Population growth and population aging are non-modifiable factors fostering brain degeneration and brain health deterioration.
- Minimal collaboration among the public, sociologists, political scientists, economists, neurologists, psychiatrists, psychologists, basic researchers, medical communicators, and policymakers on fighting diseased brains and to maintain and promote brain health.
- Limited understanding of the basic science mechanisms contributing to optimal brain health and prevention of decline.
- Varying health needs and gaps in different regions and countries as to socioeconomic status demand different policymaking and prioritization of resources.
- Unhealthy lifestyles, and mental and physical health sacrifices ascribable to urbanization, mechanized life, unbalanced costs of living, and inequity.
- Climate instability, threatening health and life itself.
- Political instability, fostering wars and conflicts around the world.
- Inadequate understanding, especially in low- and middle-income countries, that brain health is affected by the majority of diseases including communicable, non-communicable, nutritional, and life-style diseases.
- Scarcity and diversity of available knowledge and lack of concordance between scientists and clinicians dealing with dementia patients and mental disorders, in particular.
- Limited resources for neurological disorders, gaps in scientific evidence, inconsistent health policies, and poor health-care access and preventive health implementation strategies in all countries, particularly in middle-income ones.
- The widespread dualistic and reductionist “mind-body” paradigms need to be challenged and overcome with integrative paradigms.
- Lockdowns during the pandemic make it difficult to maintain standards of living, particularly among those of a low or middle socioeconomic status.
- The COVID-19 pandemic has crowded out attention to and resources for other health issues, including brain health.

good.” Transdisciplinary collaboration and systems science approaches are needed to overcome gaps and hurdles in achieving or maintaining comprehensive brain health (Box 1).<sup>4</sup>

As we are learning from the COVID-19 pandemic, one underlying cause can lead to myriad conditions. This highlights the interconnectedness of human health with all life forms and environments.<sup>3</sup> Although each of the presentations frequently needs to be treated



**FIGURE 1** The blind men and the elephant.

"Each in his own opinion.

Exceeding stiff and strong,  
though each was partly in the right,  
And all were in the wrong!"

(Poem by John Godfrey Saxe).

Source of picture: Himmelfarb et al. *Kidney Int* 2002; 62(5): P1526

(artist: G. Renee Guzlas). All rights reserved ©. Reproduced by

permission. Source of story: Rumi J. al-Din. *The elephant in the dark.*

In: *The Masnavi*, book three (Oxford World's Classics), 1st edn.

Oxford: Oxford University Press, 2014: 78–83

separately, all have one fundamental cause—that is, COVID-19—that requires prevention or treatment. Like the story of "The Blind Men and the Elephant" or "The Elephant in the Dark" shown in Figure 1, if we focus only on one aspect of brain health, we will not achieve optimal success. Rumi, the thirteenth-century Persian poet, retold the story of an elephant exhibited in a dark room: several men touch and feel the elephant in the dark and, depending upon where they touch it, they draw different conclusions about what it is. He used this story as an example of the limits of individual perception. He stated that if each had a "candle" and they went in "together" the differences would disappear. Sometimes the problem is more complex than this standard scenario as the blind men may actually be in a zoo palpating different animals, not the same elephant. Different underlying diseases may lead to similar consequences, for example, cognitive decline and dementia resulting from Alzheimer's disease (AD), multiple strokes, uncontrolled seizures, Parkinson's disease, etc.: "One brain, one person, multiple diseases."

In this Perspective, we discuss current efforts, plans, gaps, and challenges (Box 1); a rationale for joint collaborations; current definitions of brain health (Box 2); and a proposal for next steps (Box 3) in achieving the optimum goal of promoting overarching brain health.

## 1.1 | Aims

- To elaborate on the importance of brain health for overall health, well-being, and productivity.
- To make clear that cognitive health is dependent not only on the nervous system but also on body and social health.

- To identify the lack of a uniform definition of brain health endorsed by major societies.
- To review historical data on current brain health definitions and to explore whether they are operationalized by providing definition criteria.
- To discuss the challenges of maintaining brain health, including disparities in health-care access, inequities, discriminations, and lack of funds for studies in this field.
- To highlight potential in fostering brain health and suggest next steps.

## 2 | SEARCH STRATEGY

Because of the scarcity of evidence, particularly with the limited number of publications on the topic, references were identified by searches of websites, reports from organizations, and government reports using Google and PubMed until April 15, 2021, as well as references from relevant articles. We searched using the terms "brain health," "healthy brain," "brain resilience," "cognitive health," and "mental health." There were no language restrictions.

## 3 | FINDING AND FOLLOWING CONVERGENT PATHS

In 2018, the United Nations listed mental health conditions (including mental, neurological, and substance use disorders) next to cancers, cardiovascular diseases, diabetes, and chronic respiratory diseases as global and national health-care priorities. While a step forward, this classification perpetuates an artificial distinction between mental and brain diseases. Most mental disorders are associated with functional and/or structural brain abnormalities. For example, all addictions target the same brain areas, and vascular risk factors contribute to mood disorders.<sup>5</sup>

To attract the attention of worldwide policymakers and to converge multidisciplinary expertise on mental and brain diseases, in 2010, under the presidency of one of us (VH), the World Federation of Neurology (WFN) changed its mission to "fostering quality neurology and brain health worldwide" and to advocate for amelioration of five key factors of healthy brain: exercise, sleep, environment, diet, and access to care. In 2011, with the WFN VH led the formation of the World Brain Alliance in Geneva comprising: Alzheimer's Disease International, the WFN, the European Brain Council, the International Brain Research Organization, the International Child Neurology Association, the World Federation for NeuroRehabilitation, the World Stroke Organization, the World Federation of Neurosurgical Societies, and the World Psychiatry Association.<sup>6</sup> The World Brain Alliance was founded on three premises:<sup>6</sup>

- "The brain is key to health and wellness,
- Brain health and health begin with the mother's and the child's and their education,
- Our brains are our future."

## Box 2. Definitions of brain health

- By the American Heart Association/American Stroke Association: "average performance levels among all people at that age who are free of known brain or other organ system disease in terms of decline from previously documented levels of function or as adequacy to perform all activities that the individual wishes to undertake."<sup>11</sup> The definition was recently updated to: "Pragmatically, it is the preservation of neuronal function to meet the demands of everyday life, operationally defined in terms of the capacity to function adaptively in one's environment ... . The ability to think, solve problems, remember, perceive, and communicate is crucial to successful living; their loss can lead to helplessness and dependency."<sup>12</sup>
- By the World Federation of Neurology:<sup>6</sup> "Brain health is a critical piece of your overall health. It underlies your ability to communicate, make decisions, problem-solve and live a productive and useful life. Because the brain controls so much of daily function, it is arguably the single most valuable organ in the human body."
- By Center for Brain Health (the University of Texas at Dallas):<sup>44</sup> "a person's ability to function well in daily life and work. This includes making wise decisions, solving problems, interacting successfully with others, and enjoying an emotional balance. All of these functions demand the capacity to remember, comprehend and learn; to process information, events and people; to think strategically; and to be innovative in solving problems as they arise."
- By the US Centers for Disease Control and Prevention:<sup>45</sup> "an ability to perform all the mental processes that are collectively known as cognition, including the ability to learn new things, intuition, judgment, language, and remembering."
- By the World Health Organization: "Mental health is a state of well-being in which an individual realizes his or her own abilities, can cope with the normal stresses of life, can work productively and is able to make a contribution to his or her community"<sup>46</sup> and "The prevention of neurological disorders rests upon the promotion and development optimal brain health across the life-course. Good brain health is a state in which every individual can learn, realize their potential, and optimize their cognitive, psychological, neurophysiological, and behavioral responses while adapting to changing environments."<sup>48</sup>
- By Galderisi et al.:<sup>47</sup> "Mental health is a dynamic state of internal equilibrium which enables individuals to use their abilities in harmony with universal values of society. Basic cognitive and social skills; ability to recognize, express and modulate one's own emotions, as well as empathize with others; flexibility and ability to cope with adverse life events and function in social roles; and harmonious relationship between body and mind represent important components of mental health which contribute, to varying degrees, to the state of internal equilibrium."
- By Wang et al.:<sup>43</sup> "preservation of optimal brain integrity and mental and cognitive function at a given age in the absence of overt brain diseases that affect normal brain function."
- By Hachinski et al.:<sup>42</sup> "a state of complete physical, mental, and social wellbeing through a full, balanced, continuous development and exercise of the brain."

At the 66th (2013) World Health Assembly, the WHO announced a comprehensive mental health action plan for 2013–2017. The 72nd (2019) Assembly reinforced and extended this plan until 2030 by aligning it with goals for sustainable development. The following objectives were outlined:<sup>7</sup>

- "To strengthen effective leadership and governance for mental health;
- To provide comprehensive, integrated and responsive mental health and social care services in community-based settings;
- To implement strategies for promotion and prevention in mental health;
- To strengthen information systems, evidence and research for mental health."

The European Brain Council, the European Federation of Neurological Associations (EFNA), and the European Academy of Neurology (EAN) aim to persuade the European community to adopt brain health as the top health priority and encourage the formation of national brain health plans. In 2017, the Norwegian government launched a Norwe-

gian National Brain Health Strategy (2018 to 2024) that incorporates key objectives of enhancing prevention strategies and improving brain health.<sup>8</sup> Poland might be the second.

In recognition of the global importance of brain health, the OneNeurology partnership and the WHO Brain Health Unit have recently (2021) been launched, and a call for global collaboration for brain health was made.<sup>4</sup> The OneNeurology is a joint initiative of the EFNA and the EAN aiming to unite and strengthen neurology-related groups to stimulate collaborative advocacy, action, and accountability for the prevention, treatment, and management of neurological disorders worldwide.

In 2018, the American counterparts, the Alzheimer's Association and the Centers for Disease Control and Prevention (CDC) released their third "action agenda," Healthy Brain Initiative State and Local Public Health Partnerships to Address Dementia: The 2018–2023 Road Map,<sup>9</sup> with 25 specific actions in four domains of public health:

- "Educate and empower;
- Develop policies and mobilize partnerships;

### Box 3. Next steps in fostering brain health

- Make brain health the top priority worldwide.
- Gather and converge interdisciplinary expertise on brain health.
- Recognize the importance of humanities, the arts, and spirituality for well-being.
- Develop global workgroups and workforces aiming to promote healthy aging through the life-course, in particular from childhood, and to eliminate health disparities.
- Establish an ecosystem to synergistically engage the populace, patients, health-care providers, payers for health services, and policy-makers.
- Involve the electronic, social, and print media, as well as communication artists to foster communication among all stakeholders in the language they understand best and using their preferred channels.
- Improve all pillars of the brain quadrangle (Figure 3).
- Promote vigorous discussions to facilitate synergistic action plans by researchers, organizations, governments, non-government organizations, and pharmaceutical companies to invest in top priorities and new ideas.
- Gain systematic knowledge, be open to new ideas and hypotheses, and be critical to all the ideas and concepts.
- Consolidate current knowledge and address knowledge gaps in brain function, brain diseases, and associated risk factors.
- Develop novel point-of-care devices and precision medicine and omics solutions to improve diagnosis, holistic risk prediction, and prognostication.
- Use data science and artificial intelligence tools combined with trans-omics to identify novel molecular targets and novel therapeutics to improve outcomes for brain health.
- Be visionary and use initiative to generate hypotheses and assess their underlying evidence and how to test them.
- Consider the underlying definitions and approaches when examining risks and protective factors of dementia.
- Build provisional criteria and metrics to develop a common vocabulary and data-based criteria in assessment of the healthy and diseased brain to allow systematic comparisons and meta-analyses, and to develop metrics to assess and quantify brain health.
- Integrate prevention of stroke, heart disease, and dementia with commitments from the endorsing organizations for implementing the joint prevention of stroke, heart disease, and dementia and promotion of brain health.
- Highlight the expanding burden of neurological disease to convince policymakers to allocate resources on preventive measures against ischemic heart disease, stroke, and dementia and on promoting protective factors at the population level.
- Facilitate infrastructures to boost productivity with a higher degree of cognitive competence to result in more productive jobs with more satisfactory quality of life.
- Strengthen local health systems, improve surveillance to generate high-quality data, and aid caregivers and patients to access cost-effective preventive health strategies to reduce the burden of brain diseases, particularly in developing countries.
- Make care affordable and accessible, preferably through universal health coverage and fostering effective delivery of primary health-care.
- Promote primary prevention of modifiable risk factors through both high-risk (i.e., targeting population at a higher risk of developing a disease) and mass (population-based) approaches.
- Tailor cost-effective, realistic, and actionable recommendations and priorities to age, sex, ethnocultural, and socioeconomic status of target populations.
- Promote repurposed agents in the pipeline with progressive emphasis on non-amyloid targets.<sup>49</sup>
- Improve general awareness about rare neurological diseases, comprising over half of all rare diseases,<sup>50</sup> especially because early treatments are now available for many disorders that able to improve the quality of life of patients and caregivers.
- Realize that brain health maintenance and promotion are lifelong; positive and negative brain health behaviors form in childhood and fostering positive behaviors may optimize maternal and infant health.

- Assure a competent workforce; and
- Monitor and evaluate.”

Their aims are to make progress in risk identification and risk reduction, diagnosis, education, and training; help meet the needs of caregivers; and promote cognitive health. Earlier, in 2014, the CDC

established the Healthy Brain Research Network, a thematic public health research network, that gathers interdisciplinary expertise from six leading academic institutions across the United States. In 2010, the American Heart Association/American Stroke Association (AHA/ASA) launched the campaign to promote ideal cardiovascular health (Life's Simple 7) and recognized the critical links between vascular



determinants and brain health.<sup>10,11</sup> In 2021, the AHA/ASA also identified the importance of educating and involving primary care providers in optimizing brain health.<sup>12</sup>

A collaborative network has been formed between the University of California, San Francisco and Trinity College, Dublin to protect against dementia and improve brain health worldwide.<sup>13</sup> They aim to train and connect next generation leaders in brain health, to expand preventions and interventions, and to share knowledge and engage in advocacy.

A parallel international effort updated the World Stroke Organization's proclamation calling for the prevention of stroke and potentially preventable dementia, as stroke doubles the risk of dementia.<sup>14,15</sup> It is endorsed by the WFN; the World Heart Federation; Alzheimer's Disease International; the European Brain Council; the AHA/ASA; the Alzheimer's Association; and 16 other international, regional, and national organizations. The scientific bases for the joint prevention of stroke and dementia are laid out in the Berlin Manifesto, "Preventing dementia by preventing stroke," and in the World Stroke Organization declaration, "Global prevention of stroke and dementia."<sup>15</sup>

Furthermore, in May 2017, the World Health Assembly endorsed the Global action plan on the public health response to dementia 2017–2025,<sup>16</sup> providing a comprehensive action plan for policymakers; international, regional, and national partners; and the WHO across seven areas:<sup>16</sup>

- "Dementia as a public health priority;
- Dementia awareness and friendliness;
- Dementia risk reduction;
- Dementia diagnosis, treatment, care, and support;
- Support for dementia carers;
- Information systems for dementia;
- Dementia research and innovation."

The Group of Seven (G7) aims to align societies and governments among the major market democracies—the United States, Japan, Germany, the UK, France, Italy, and Canada—plus the European Union (EU). G7 summits have addressed maternal, newborn, and child health since 1996 and made a major contribution at the 2010 Canadian-hosted summit. The G7 first addressed brain health in 2016 when it declared: "We also commit to promoting active ageing, with due consideration to gender specific aspects, through multi-sectoral approaches including the promotion of age-friendly communities and support for communities to become dementia-friendly."<sup>17</sup> Likewise, the broader, more diverse Group of 20 (G20) summit first addressed brain health in 2019, when it promised to "improve quality of lives of people with dementia and caregivers."<sup>18</sup> It also called for interdisciplinary research efforts and promotion of sharing knowledge on age-related diseases. G7 members increased their compliance with the key mental health commitments from 25% in 2017 to 75% in 2018, while G20 members complied with their 2019 commitment at 53%.<sup>18–20</sup> This indicates that G7 and even G20 summits may effectively govern the promotion of brain health.

## 4 | RATIONALE FOR JOINT COLLABORATIONS ON BRAIN HEALTH

### 4.1 | Threatening trends

The aging of the world's population fuels an expanding burden on health-care systems of chronic mental and vascular diseases and multimorbidity. It also increases economic demands on a shrinking labor force. Globally, burden of neurological disorders measured by disability-adjusted life years (DALYs) lost, were estimated at 276 million (11.6% of all causes with 15% increase between 1990 and 2016),<sup>21</sup> mental disorders at 125 million (4.9% of all causes with 4.8% increase between 1990 and 2019), and substance use disorders at 35 million (1.4% of all causes with 1.7% decrease, although non-significantly, between 1990 and 2019) globally.<sup>22</sup> However, it is argued that the burden of mental and substance use disorders actually accounts for 13.0% of DALYs.<sup>23</sup> All these brain disorders combined currently constitute the largest cause of death and disability combined (17.9% of DALYs from all causes).

The combination of stroke (143 million DALYs), ischemic heart disease (182 million DALYs), and dementia (25 million DALYs) accounts for the largest proportion of the global burden of diseases.<sup>24,25</sup> These three diseases (The Triple Threat) share the same risk and protective factors, pose risks for each other, and are preventable to different degrees.<sup>24,25</sup> We tend to manage one disease at a time, but multimorbidity is much more common than single diseases, especially in the elderly.

The global lifetime risk of stroke is one in four adults from the age of 25 years onward.<sup>26</sup> Roughly 12 million new stroke events per year created more than 100 million stroke patients worldwide in 2017, 77% living in low- and middle-income countries (LMICs).<sup>27</sup> The estimated global treatment, rehabilitation, and indirect costs for stroke are more than US\$700 billion annually.

Worldwide, ≈59 million people had dementia in 2020; 61% of those afflicted were living in LMICs.<sup>28</sup> The prevalence of dementia is projected to reach 82 million in 2030 and 152 million in 2050, with nearly 10 million new cases each year (one every 3 seconds), 71% occurring in LMICs.<sup>28</sup> This is while most efforts in finding a treatment for Alzheimer's disease and related dementias (ADRD) or cognitive decline have been on decreasing its known neuropathological substrates, or on decreasing its biomarkers. Although a controversial anti-amyloid therapy for mild AD has only recently been approved in the United States, no effective treatment for patients with ADRDs exists.

Poor sleep and insufficient sleep is a risk for stroke and dementia. It affects more than 20% of the general population, is associated with reduced performance and well-being, and costs more than \$600 billion in health-care expenditure a year across five Organisation for Economic Cooperation and Development (OECD) countries (Canada, United States, UK, Germany, Japan). Furthermore, unhealthy sleeping habits have been linked with body, brain, and mental health problems including cardiovascular and metabolic diseases, impaired immunity, cancer, dementia, stroke, and depression.

## 4.2 | Encouraging trends

At least 94% of ischemic heart disease, 86% of stroke, and 40% of dementia is potentially preventable.<sup>25,29</sup> The age-specific incidence rate per 100,000 population of ischemic heart disease, stroke, and dementia has decreased in high-income countries.<sup>25</sup> Declines in dementia risk have been attributed to increasing levels of education and improved control of modifiable vascular risk factors, such as intensive multidomain lifestyle interventions which improve cognition (The FINGER study), lower blood pressure targets being better for the brain and reducing the risk of mild cognitive impairment (MCI),<sup>30</sup> and anti-coagulants that decrease the risk of dementia in patients with atrial fibrillation.<sup>31</sup> The success of the original FINGER study in Finland led to the launch of similar multidomain interventions in other countries, such as the United States, the Netherlands, France, Singapore, Australia, and many others listed in the World Wide FINGERS collaborative network.<sup>32</sup> Unfortunately, these same encouraging trends do not hold true for the LMICs where demographic shifts in the population are seeing increases in risk factor prevalence and a reduction in age of the same. In contrast, developing countries are beginning to develop population-based strategies to reduce the rising burden of stroke and cardiovascular disease and underlying risk factors such as hypertension in the first place.<sup>14</sup> The National Academy of Medicine identified blood pressure management, increasing physical activity, and cognitive training as having the most encouraging, although inconclusive, evidence to delay age-related cognitive decline or prevent dementia.<sup>33</sup>

Increasing attention is being paid to protective factors and resilience. In individuals with the same burden of brain pathology, some are demented while others are not. Education and physical and social activity are protective of late age cognitive decline, independent of AD pathology. Improving purpose in life may increase healthspan and add dementia-free years.<sup>34</sup> Considering the bidirectional relationship between sleep and stroke, and sleep and dementia, improving sleep may improve brain health<sup>35</sup> and likewise for a bidirectional relationship between depression and cerebrovascular diseases or depression and dementia.<sup>5,36</sup>

The pandemic crisis appears to have propelled social justice-based movements against systemic discrimination, racism, and inequality, all of which have been linked to a range of adverse health outcomes. Brain health is worse, MCI and dementia more prevalent, and vascular risk factor burden increased in underserved black and Hispanic populations.<sup>37</sup> Possibly such movements might result in less economic and social deprivation, and better education, all leading to improved health and well-being.

## 5 | CHALLENGES IN PROMOTING AND MAINTAINING BRAIN HEALTH

Mental health and social well-being research and initiatives seldom link with efforts to fight ailing brains (Box 1). An abyss remains between those who focus on the body and the brain and those who study and act

on the results of the brain's activities. Besides, healthy lifestyles in most of the world are besieged by urbanization, mechanization, disparities in costs of living and earnings in many LMICs, and politicization stemming from populist movements (science is being suppressed for political and financial gain). As people need to work more to maintain their standard of living, their physical and mental health is often sacrificed. This occurs often among those of lower socioeconomic status, the group that has been the hardest hit by the lockdowns associated with the pandemic. While increasingly problematic in rich countries, the problem is even more severe in poorer ones. Almost 71% of the increase in the global prevalence and burden of dementia by 2050 will take place in LMICs,<sup>28</sup> where risk of dementia is not declining.<sup>38</sup>

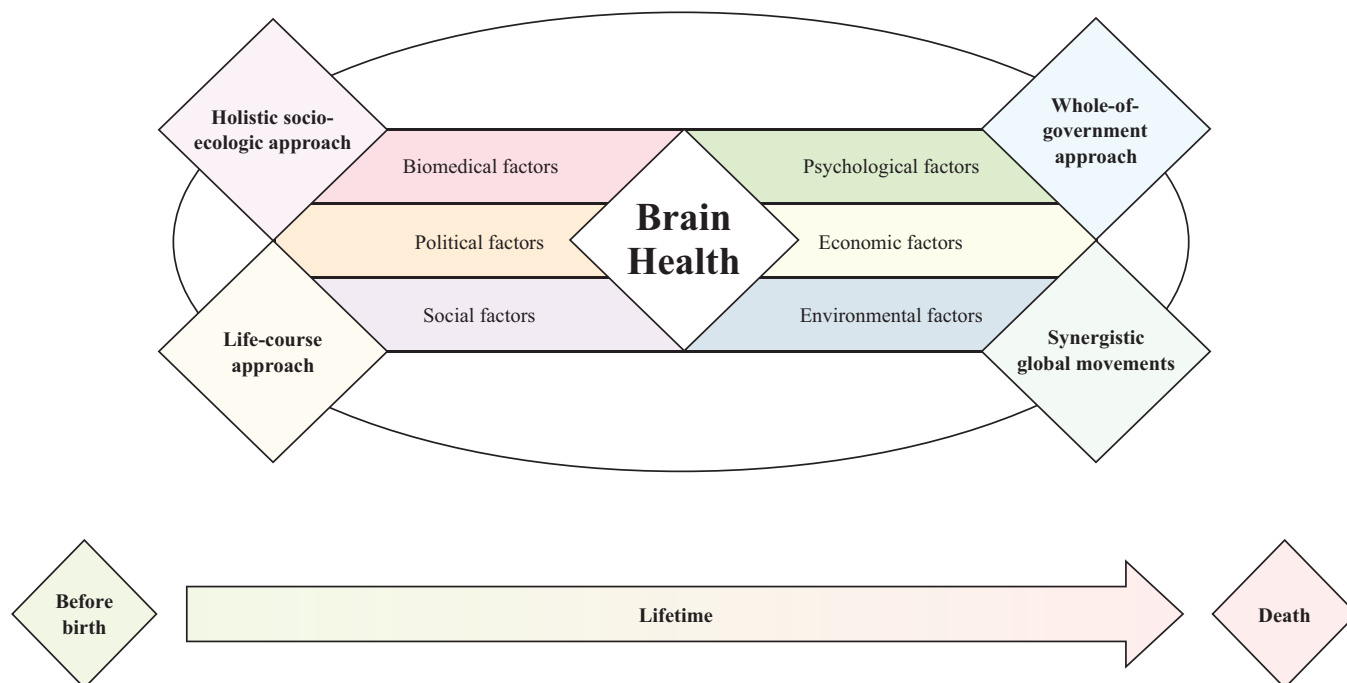
According to the WHO Atlas: Country Resources for Neurological Disorders, only one fourth of countries globally have neurological health policies and they are virtually absent in the majority of LMICs.<sup>39</sup> Thus, most of our knowledge on the association of risk factors with dementia is based on data from high-income countries.<sup>40</sup> Our understanding about the wide array of ways in which socioeconomic conditions could affect dementia is limited. Work environments, human capital, and social and cultural capital are all related to socioeconomic background. More research is needed on the role of these factors in developing countries, particularly LMICs.<sup>14,41</sup>

## 6 | IN SEARCH OF AN OVERARCHING DEFINITION

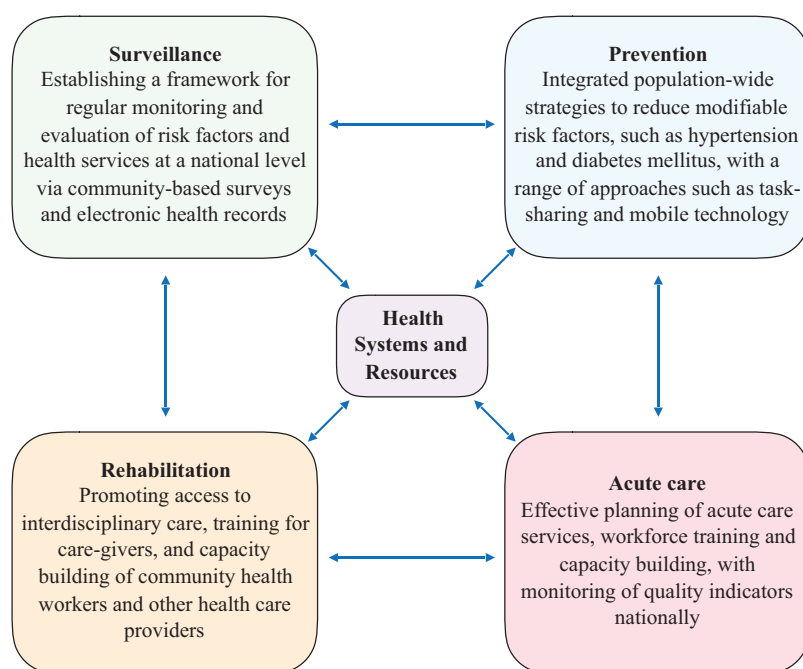
The WHO definition of health is comprehensive, concise, and has existed for seven decades. We need an agreed overarching definition of brain health, and objective methods to quantify it (Box 2).<sup>11,42–48</sup> The current definitions focus on absence of disease, and omit mental health, quality of life, and happiness. They can all be united through an understanding of the brain. The management (including prevention) of non-communicable diseases needs to follow a life-course approach. Convergent efforts to promote brain health may take us closer to the WHO definition of health. Earlier, we defined brain health as “a state of complete physical, mental, and social well-being through a full, balanced, continuous development and exercise of the brain.”<sup>42</sup> According to this definition, brain health is the key to overall health and well-being.<sup>42</sup> Our definition of brain health, as the “candle,” forms the basis for the WHO definition of mental health<sup>46</sup> (Box 2), which would provide us with a key to interpretation and action plans. The most promising strategy of protecting and promoting brain health is a lifetime holistic approach to prevention, accepting that prevention begins even before conception through transgenerational, biological, and social effects (Figure 2).

Mental and physical health are interactive, and brain health is the platform through which both can happen. The plasticity of the brain is enormous and brain development can occur lifelong by nurturing and exercising the brain cognitively, psychologically, and socially and providing sufficient and undisturbed sleep. Physical and cognitive exercise and sleep (which also promotes learning and neuroplasticity) are





**FIGURE 2** Approach to protecting and promoting brain health. Protecting and promoting optimal brain health occurs across the lifecourse, from fetal development through death. It requires a whole-of-government and whole-of-society approach, given its many interacting social, economic, ecological, and political as well as biomedical and psychological determinants. It also requires a whole-of-global-governance approach, given extensive global movement of people, capital, goods and services, as well as myriad other factors that can be beneficial for (e.g., knowledge about new medical treatments) or deleterious to (e.g., environmental contaminants) optimal brain health. Thus, optimizing brain health truly requires the synergistic efforts of heads of state and government, health-care systems, public health systems, the scientific communities, and many other non-government organizations from the most powerful countries in the world, when they meet together annually to govern health and its many determinants



**FIGURE 3** Brain quadrangle: (1) establishing a framework for regular surveillance (monitoring and evaluation of risk factors) and health services at local, national, and international levels via community-based surveys and electronic health records; (2) implementation of integrated population-wide strategies to reduce modifiable risk factors, such as hypertension and diabetes mellitus, with a range of approaches such as task-sharing and mobile technology across the lifespan (this will reduce prevalence and incidence of brain diseases); (3) effective planning of acute care services, workforce training, and capacity building, with monitoring of quality indicators nationally and internationally (this will reduce mortality of brain diseases); and (4) promoting access to interdisciplinary care, training for caregivers, and capacity building of community health workers and other health-care providers for stroke rehabilitation to improve quality of life and prolong health

particularly important with increasing age. Brain health is essential for physical and mental health as well as social well-being, productivity, and creativity.

## 7 | CONCLUSIONS

Traditionally, cardiovascular disorders, which included stroke, were the public health priority because of their leading role as the cause of death and disability. Currently, brain disorders have become the leading cause of death and disability combined (18% of all-cause DALYs). We suggest considering brain health as the top priority. Second, in line with the International Classification of Diseases 11th revision in which stroke has moved from cardiovascular disorders to the disorders of the nervous system, we suggest for the Global Burden of Disease Study to include stroke in the group cause of neurological disorders. Third, the COVID-19 pandemic has brought tragedy and transformation; it has intensified the need for physical, psychological, environmental, and social well-being; while physical isolation has increased the connectivity capacity for distant and cooperative interactions that could prove to be new avenues in fostering brain health. Therefore, we should take a “candle” and go in “together” to examine “the elephant in the dark” to minimize our differences. All need to work synergistically to enhance brain health for increased overall health, productivity, and well-being.

## CONFLICTS OF INTEREST

The authors declare no competing interests.

## AUTHOR CONTRIBUTIONS

Vladimir Hachinski conceptualized this Perspective. Abolfazl Avan performed the search and curated the data, comments, and edits. Abolfazl Avan and Vladimir Hachinski wrote the original draft. All authors revised and edited the manuscript and approved the final version. Vladimir Hachinski had final responsibility for the decision to submit for publication.

## ACKNOWLEDGEMENTS

Weston Brain Institute Principal Applicant: Vladimir Hachinski Project Title: The Dementia Prevention Initiative: Advancing Population Prevention Solutions (APPS): Comprehensive mapping of dementia and related disorders and offering cost-effective solutions Grant ID: TR202092.

Mayowa O. Owolabi is supported by National Institutes of Health grants SIREN (U54HG007479), SIBS Genomics (R01NS107900), SIBS Gen Gen (R01NS107900-02S1), ARISES (R01NS115944-01), and H3Africa CVD Supplement (3U24HG009780-03S5).

## ORCID

Abolfazl Avan  <https://orcid.org/0000-0002-5537-6385>

## REFERENCES

1. Ortiz-Ospina E, Roser M Happiness and Life Satisfaction. Published online at OurWorldInData.org. 2013 Retrieved from:

<https://ourworldindata.org/happiness-and-life-satisfaction> [Online Resource] (accessed April 21, 2021).

2. Graham C, Laffan K, Pinto S. Well-being in metrics and policy. *Science*. 2018;362:287-288.
3. Wiebers DO, Feigin VL. What the COVID-19 crisis is telling humanity. *Neuroepidemiology*. 2020;54:283-286.
4. Liu L, Feigin V, Sacco RL, Koroshetz WJ. Promoting global collaboration for brain health research. *BMJ*. 2020;371:m3753.
5. Ferro JM. *Neuropsychiatric Symptoms of Cerebrovascular Diseases*. London: Springer-Verlag London; 2013.
6. World Federation of Neurology. *Brain Health Initiative*. London: World Federation of Neurology; 2021.
7. World Health Organization. Comprehensive mental health action plan 2013-2030. Geneva: World Health Organization; 2019.
8. The Norwegian Government Security and Service Organisation. National Brain Health Strategy (2018-2024). *National Brain Plans*. The Norwegian Government Security and Service Organisation; 2017.
9. Alzheimer's Association and Centers for Disease Control and Prevention. *Healthy Brain Initiative, State and Local Public Health Partnerships to Address Dementia: The 2018-2023 Road Map*. Chicago, IL: Alzheimer's Association; 2018.
10. Sacco RL. Achieving ideal cardiovascular and brain health: opportunity amid crisis: presidential address at the American Heart Association 2010 Scientific Sessions. *Circulation*. 2011;123:2653-2657.
11. Gorelick PB, Furie KL, Iadecola C, et al. Defining optimal brain health in adults: a presidential advisory from the American Heart Association/American Stroke Association. *Stroke*. 2017;48:e284-e303.
12. Lazar RM, Howard VJ, Kernan WN, et al. A primary care agenda for brain health: a scientific statement from the American Heart Association. *Stroke*. 2021;52:e295-308.
13. GBHI. *Global Brain Health Institute annual Report*. GBHI; 2020.
14. Kalkonde YV, Alladi S, Kaul S, Hachinski V. Stroke prevention strategies in the developing world. *Stroke*. 2018;49:3092-3097.
15. Hachinski V, Einhäupl K, Ganten D, et al. Preventing dementia by preventing stroke: the Berlin Manifesto. *Alzheimers Dement*. 2019;15:961-984.
16. WHO. *Global Action Plan on the Public Health Response to Dementia 2017-2025*. Geneva: World Health Organization; 2017.
17. G7 Research Group. *G7 Ise-Shima Leaders' Declaration*. Toronto: University of Toronto; 2016.
18. G20 Research Group. *G20 Osaka Leaders' Declaration*. Toronto: University of Toronto; 2019.
19. Bland K, Liu A, Mariani S. G7 Research Group. *2017 G7 Taormina Summit Final Compliance Report*. Toronto: University of Toronto; 2018.
20. Hou MYH, Tops J, Ou CX. G7 Research Group. *2018 G7 Charlevoix Summit Interim Compliance Report*. Toronto: University of Toronto; 2019.
21. GBD 2016 Neurology Collaborators. Global, regional, and national burden of neurological disorders, 1990-2016: a systematic analysis for the Global Burden of Disease Study 2016. *Lancet Neurol* 2019;18:459-480.
22. Global Burden of Disease Collaborative Network. *Global Burden of Disease Study 2019 (GBD 2019) Results*. Seattle: Institute for Health Metrics and Evaluation (IHME); 2021.
23. Vigo D, Thornicroft G, Atun R. Estimating the true global burden of mental illness. *Lancet Psychiatry*. 2016;3:171-178.
24. Hachinski V. Brain Health-curbing stroke, heart disease, and dementia: the 2020 Wartenberg lecture. *Neurology*. 2021.
25. Avan A, Hachinski V. Stroke and dementia, leading causes of neurological disability and death, potential for prevention. *Alzheimers Dement*. 2021;17:1072-1076.
26. Feigin VL, Nguyen G, Cercy K, et al, GBD 2016 Lifetime Risk of Stroke Collaborators. Global, regional, and country-specific lifetime risks of stroke, 1990 and 2016. *N Engl J Med*. 2018;379:2429-2437.
27. Avan A, Digaleh H, Di Napoli M, et al. Socioeconomic status and stroke incidence, prevalence, mortality, and worldwide burden: an ecological

- analysis from the Global Burden of Disease Study 2017. *BMC Med.* 2019;17:191.
28. Guerchet M, Prince M. Alzheimer's Disease International. *Numbers of People with Dementia Worldwide*. London: Alzheimer's Disease International; 2020.
  29. Livingston G, Huntley J, Sommerlad A, et al. Dementia prevention, intervention, and care: 2020 report of the lancet commission. *Lancet.* 2020;396:413-446.
  30. Hughes D, Judge C, Murphy R, et al. Association of blood pressure lowering with incident dementia or cognitive impairment: a systematic review and meta-analysis. *JAMA.* 2020;323:1934-1944.
  31. Saji N, Sakurai T, Ito K, Tomimoto H, et al. Protective effects of oral anticoagulants on cerebrovascular diseases and cognitive impairment in patients with atrial fibrillation: protocol for a multicentre, prospective, observational, longitudinal cohort study (Strawberry study). *BMJ Open.* 2018;8:e021759.
  32. Kivipelto M, Mangialasche F, Snyder HM, et al. World-Wide FINGERS network: a global approach to risk reduction and prevention of dementia. *Alzheimers Dement.* 2020;16:1078-1094.
  33. National Academies of Sciences, Engineering, and Medicine, Health and Medicine Division, Board on Health Sciences Policy, Committee on Preventing Dementia and Cognitive Impairment. *Preventing Cognitive Decline and Dementia: A Way Forward*. Washington (DC): National Academies Press (US); 2017.
  34. Boyle PA, Wang T, Yu L, Barnes LL, Wilson RS, Bennett DA. Purpose in life may delay adverse health outcomes in old age. *Am J Geriatr Psychiatry.* 2021;(in press), <https://doi.org/10.1016/j.jagp.2021.05.007>
  35. Bassetti CLA, Randerath W, Vignatelli L, et al. EAN/ERS/ESO/ESRS statement on the impact of sleep disorders on risk and outcome of stroke. *Eur J Neurol.* 2020;27:1117-1136.
  36. Wilson RS, Capuano AW, Sampaio C, et al. The link between social and emotional isolation and dementia in older black and white Brazilians. *Int Psychogeriatr.* 2021:1-7.
  37. Wright CB, DeRosa JT, Moon MP, et al. Race/ethnic disparities in mild cognitive impairment and dementia: the Northern Manhattan Study. *J Alzheimers Dis.* 2021;80:1129-1138.
  38. Prince M, Wimo A, Guerchet M, Ali GC, Wu YT, Prina M. *World Alzheimer Report 2015: The Global Impact of Dementia: An Analysis of Prevalence, Incidence, Cost and Trends*. London: Alzheimer's Disease International (ADI); 2015
  39. Feigin VL, Vos T, Nichols E, et al. The global burden of neurological disorders: translating evidence into policy. *Lancet Neurol.* 2020;19:255-265.
  40. American Alzheimer's Association. 2021 Alzheimer's disease facts and figures. *Alzheimers Dement* 2021;17:327-406.
  41. Gao S, Burney HN, Callahan CM, Purnell CE, Hendrie HC. Incidence of dementia and Alzheimer disease over time: a meta-analysis. *J Am Geriatr Soc.* 2019;67:1361-1369.
  42. Hachinski V, Avan A, Gilliland J, Oveisgharan S. A new definition of brain health. *Lancet Neurol.* 2021;20:335-336.
  43. Wang Y, Pan Y, Li H. What is brain health and why is it important?. *BMJ.* 2020;371:m3683.
  44. Center for Brain Health. *What is Brain Health?*. Dallas: Center for Brain Health; 2021.
  45. Centers for Disease Control and Prevention. *What is a Healthy Brain? New Research Explores Perceptions of Cognitive Health Among Diverse Older Adults*. Atlanta: Centers for Disease Control and Prevention; n.d.
  46. World Health Organization, Department of Mental Health and Substance Abuse in collaboration with the Victorian Health Promotion Foundation (VicHealth), University of Melbourne. *Promoting Mental Health: Concepts, Emerging Evidence, Practice: Summary Report*. Paris: World Health Organization; 2004.
  47. Galderisi S, Heinz A, Kastrup M, Beezhold J, Sartorius N. Toward a new definition of mental health. *World Psychiatry.* 2015;14:231-233.
  48. WHO. *Intersectoral Global Action Plan on Epilepsy and Other Neurological Disorders 2022-2031*. Geneva: World Health Organization; 2021.
  49. Bauzon J, Lee G, Cummings J. Repurposed agents in the Alzheimer's disease drug development pipeline. *Alzheimers Res Ther.* 2020;12:98.
  50. Kole A, Hedley V, et al. *Recommendations from the Rare 2030 Foresight Study*. The future of rare diseases starts today; 2021.

**How to cite this article:** Avan A, Hachinski V, the Brain Health Learn, Act Group. Brain health: Key to health, productivity, and well-being. *Alzheimer's Dement.* 2021;1-12.  
<https://doi.org/10.1002/alz.12478>

## APPENDIX: THE BRAIN HEALTH LEARN AND ACT GROUP (IN ALPHABETIC ORDER)

1. Anne-Hege Aamodt, MD, PhD (Department of Neurology, Oslo University Hospital, Oslo, Norway; a.h.aamodt@medisin.uio.no; 0000-0002-2824-2760).
2. Charles Alessi, MD (Public Health England, London, UK; Chief Clinical Officer HIMSS, Chicago, IL, USA;
3. Shehzad Ali, PhD (Department of Epidemiology and Biostatistics, Schulich School of Medicine and Dentistry, University of Western Ontario, London, ON, Canada; Department of Health Sciences, University of York, York, United Kingdom; Department of Psychology, Macquarie University, Sydney, Australia; shehzad.ali@uwo.ca).
4. Suvarna Alladi, DM (Department of Neurology, National Institute of Mental Health and Neuro Sciences, Bengaluru, India; alladisuvvarna@hotmail.com; 0000-0002-0372-9572).
5. Robert Andersen, PhD (Departments of Sociology, Statistics and Actuarial Sciences, and Political Science, Ivey School of Business, University of Western Ontario, London, ON, Canada; bob.andersen@ivey.ca).
6. Kelly K. Anderson, PhD (Department of Epidemiology and Biostatistics; Department of Psychiatry, Schulich School of Medicine and Dentistry, University of Western Ontario, London, ON, Canada; Kelly.Anderson@schulich.uwo.ca).
7. Abolfazl Avan, MD, PhD (Department of Public Health, School of Medicine, Mashhad University of Medical Sciences, Mashhad, Iran; abolfazl.avan@gmail.com; 0000-0002-5537-6385).
8. M. Reza Azarpazhooh, MD (Stroke Prevention and Atherosclerosis Research Centre, Robarts Research Institute, Schulich School of Medicine and Dentistry, University of Western Ontario, London, ON, Canada; Department of Clinical Neurological Sciences, Schulich School of Medicine and Dentistry, University of Western Ontario, London, ON, Canada; Department of Epidemiology and Biostatistics, Schulich School of Medicine and Dentistry, University of Western Ontario, London, ON, Canada; reza.azarpazhooh@lhsc.on.ca; 0000-0003-4784-5345).

9. Claudio L. A. Bassetti, MD; Department of Neurology, Inselspital, Bern University Hospital, University of Bern, Bern, Switzerland; Department of Neurology, Sechenov University, Moscow, Russia; claudio.bassetti@insel.ch).
10. Michael Brainin, MD, PhD (World Stroke Organization, Geneva, Switzerland; Department of Neurosciences and Preventive Medicine, Danube University Krems, Krems an der Donau, Austria; Michael.Brainin@donau-uni.ac.at).
11. Amy Brodtmann, PhD (The Florey Institute of Neuroscience and Mental Health, University of Melbourne, Australia; Melbourne Dementia Research Centre, Florey Institute, University of Melbourne, Australia; agbrod@unimelb.edu.au).
12. Alastair M. Buchan, MD, DSc (Acute Stroke Laboratory, Radcliffe Department of Medicine, Oxford University, UK; alastair.buchan@medsci.ox.ac.uk; 0000-0002-2918-5200).
13. Augustina Charway-Felli, MD, PhD (African Academy of Neurology, 37 Military Hospital, Accra, Ghana; acharway@gmail.com; 0000-0001-6618-2044).
14. Lauren E. Cipriano, PhD (Department of Epidemiology and Biostatistics, Schulich School of Medicine and Dentistry, University of Western Ontario, London, ON, Canada; Ivey Business School, University of Western Ontario, London, ON, Canada; lcipriano@ivey.ca).
15. Matthias Endres, MD (Department of Neurology and Center for Stroke Research Berlin, Charité-Universitätsmedizin Berlin, Berlin, Germany; matthias.endres@charite.de; 0000-0001-6520-3720).
16. Timothy G. Evans, MD (McGill University, Montreal, Quebec, Canada; timothy.evans@mcgill.ca).
17. Antonio Federico, MD, PhD (Emeritus professor of Neurology, Department Medicine, Surgery and Neurosciences, Medical School, University of Siena, Siena, Italy; antonio.federico@unisi.it).
18. Valery L. Feigin, MD, PhD (National Institute for Stroke and Applied Neurosciences, Auckland University of Technology; Institute for Health Metrics and Evaluation, University of Washington, Seattle, WA, USA; Research Centre of Neurology, Moscow, Russia; valery.feigin@aut.ac.nz; 0000-0002-6372-1740).
19. José M. Ferro, MD, PhD (Department of Neurosciences and Mental Health, Serviço de Neurologia, Hospital Santa Maria/Centro Hospitalar Lisboa Norte, Lisbon, Portugal; Instituto de Medicina Molecular and Faculdade de Medicina, Universidade de Lisboa, Lisbon, Portugal; jmferro@medicina.ulisboa.pt).
20. Morris Freedman, MD (Department of Medicine (Neurology), University of Toronto, Toronto, ON, Canada; Department of Medicine (Neurology), Baycrest Health Sciences, University of Toronto, Toronto, ON, Canada; Department of Medicine (Neurology), Mount Sinai Hospital, University of Toronto, Toronto, ON, Canada; mfreedman@baycrest.org).
21. Stephanie J. Frisbee, PhD (Department of Pathology and Laboratory Medicine, Schulich School of Medicine and Dentistry, University of Western Ontario, London, ON, Canada; Stephanie.Frisbee@lhsc.on.ca).
22. Valentin Fuster, MD, PhD (Mount Sinai Heart, Icahn School of Medicine at Mount Sinai, New York, NY, USA; Centro Nacional de Investigaciones Cardiovasculares Carlos III, Madrid, Spain; Valentin.Fuster@mountsinai.org).
23. Detlev Ganten, MD, PhD (Max Planck Institute of Molecular Plant Physiology, Potsdam, Germany; Charité - Universitätsmedizin Berlin, Berlin, Germany; detlev.ganten@charite.de).
24. Jason Gilliland, PhD (Department of Geography and Environment, School of Health Studies, University of Western Ontario, London, ON, Canada; Department of Paediatrics, Schulich School of Medicine and Dentistry, University of Western Ontario, London, ON, Canada; Department of Epidemiology and Biostatistics, Schulich School of Medicine and Dentistry, University of Western Ontario, London, ON, Canada; jgillila@uwo.ca; 0000-0002-2909-2178).
25. Vladimir Hachinski, CM, MD, DSc (Department of Clinical Neurological Sciences, Schulich School of Medicine and Dentistry, University of Western Ontario, London, ON, Canada; Department of Epidemiology and Biostatistics, Schulich School of Medicine and Dentistry, University of Western Ontario, London, ON, Canada; Robarts Research Institute, Schulich School of Medicine and Dentistry, University of Western Ontario, London, ON, Canada; vladimir.hachinski@lhsc.on.ca).
26. Jun Kimura, MD (Department of Neurology, Division of Clinical Neurophysiology, University of Iowa Health Center, Iowa City, IA, USA; kimurakyo@aol.com).
27. John Kirton, PhD (Global Health Diplomacy Program, University of Toronto, Toronto, ON, Canada; john.kirton@utoronto.ca).
28. Levent Küey, MD (Psychology Department, Istanbul Bilgi University, Istanbul, Turkey; levent.kuey@bilgi.edu.tr; ORCID: 0000-0003-2441-2942).
29. Sheila C. Ouriques Martins, MD, PhD (Brazilian Stroke Network, Porto Alegre, Brazil; Department of Neurology, Hospital Moinhos de Vento, Porto Alegre, Brazil; Department of Neurology, Hospital de Clínicas de Porto Alegre, Porto Alegre, Brazil; sheila@redebrasilavc.org.br).
30. Naghmeh Mokhber, MD (Southwest Centre for Forensic Mental Health Care, Schulich School of Medicine and Dentistry, University of Western Ontario, London, ON, Canada; Naghmeh.mokhber@sjhc.london.on.ca).
31. Yongchai Nilanont, MD (Division of Neurology, Department of Medicine, Faculty of Medicine, Siriraj Hospital, Mahidol University, Bangkok, Thailand; yongchai.sae@mahidol.ac.th).
32. Antonia Nucera, MD (Stroke unit, Neurology, F Spaziani Hospital, Frosinone, Italy; nucerantoniam@gmail.com).
33. Shahram Oveisgharan, MD (Rush Alzheimer's Disease Center, Department of Neurological Sciences, Rush University Medical Center, Chicago, IL, USA; Shahram\_Oveisgharan@rush.edu; 0000-0001-6841-4830).
34. Adrian M. Owen, PhD (Brain and Mind Institute, Schulich School of Medicine and Dentistry, University of Western Ontario, London, ON, Canada; Department of Psychology, Schulich School

- of Medicine and Dentistry, University of Western Ontario, London, ON, Canada; Department of Physiology and Pharmacology, Schulich School of Medicine and Dentistry, University of Western Ontario, London, ON, Canada; uwocerc@uwo.ca).
35. Mayowa O. Owolabi, MD (Centre for Genomic and Precision Medicine, College of Medicine, University of Ibadan, Ibadan, Nigeria; mayowaowolabi@yahoo.com).
  36. Kem A. Rogers, PhD (Department of Anatomy and Cell Biology, Schulich School of Medicine and Dentistry, University of Western Ontario, London, ON, Canada; Kem.Rogers@schulich.uwo.ca; 0000-0002-6234-2634).
  37. Guy A. Rouleau, MD, PhD (Department of Neurology and Neurosurgery, Montreal Neurological Institute-Hospital, McGill University, Montreal, Quebec, Canada; guy.rouleau@mcgill.ca);
  38. Ralph L. Sacco, MD (Department of Neurology, University of Miami, Miller School of Medicine, FL, USA; rsacco@med.miami.edu).
  39. Saverio Stranges, MD, PhD (Departments of Epidemiology and Biostatistics, Schulich School of Medicine and Dentistry, University of Western Ontario, London, ON, Canada; Department of Family Medicine, Schulich School of Medicine and Dentistry, University of Western Ontario, London, ON, Canada; Department of Medicine, Schulich School of Medicine and Dentistry, University of Western Ontario, London, ON, Canada; Department of Population Health, Luxembourg Institute of Health, Strassen, Luxembourg; saverio.stranges@uwo.ca; 0000-0001-5226-8373).
  40. Shawn N. Whitehead, PhD (Vulnerable Brain Laboratory, Department of Anatomy and Cell Biology, Schulich School of Medicine and Dentistry, University of Western Ontario, London, ON, Canada. Shawn.Whitehead@schulich.uwo.ca; 0000-0003-4728-8067).
  41. Peter J. Whitehouse, MD, PhD (Department of Neurology, Case Western Reserve University, Cleveland, OH, USA; Department of Medicine (Neurology), University of Toronto, Toronto, ON, Canada; peter.whitehouse@case.edu).
  42. Piotr Wilk, PhD (Department of Epidemiology and Biostatistics; Department of Paediatrics, Schulich School of Medicine and Dentistry, University of Western Ontario, London, ON, Canada; pwilk3@uwo.ca).