

# ROAD ACCIDENT ANALYSIS

Road Conditions

Dry

Weather Conditions

Fine

Total CY Casualties

195.7K

-10.2%

CY Accident Count

144.4K

-10.1%

CY Fatal Casualties

1.9K

-28.9%

CY Serious Casualties

18.5K

-13.7%

CY Slight Casualties

108.1K

-9.2%

## Casualties by Vehicle Type



Agricultural  
255



Bike  
10537



Bus  
4356



Car  
101903

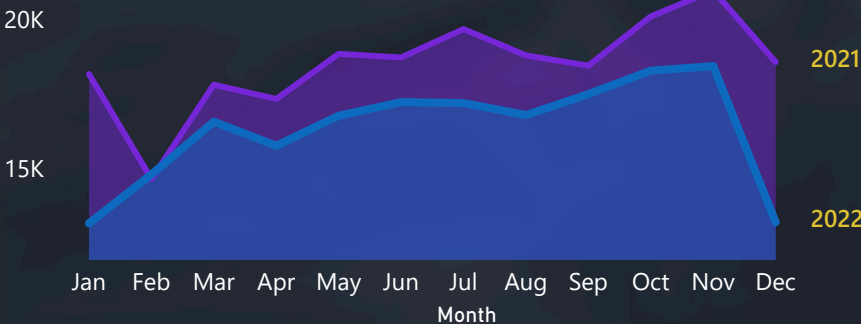


Other vehicle  
962

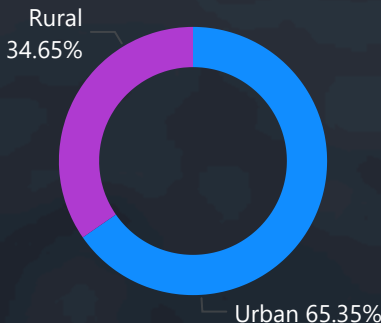


Van  
10418

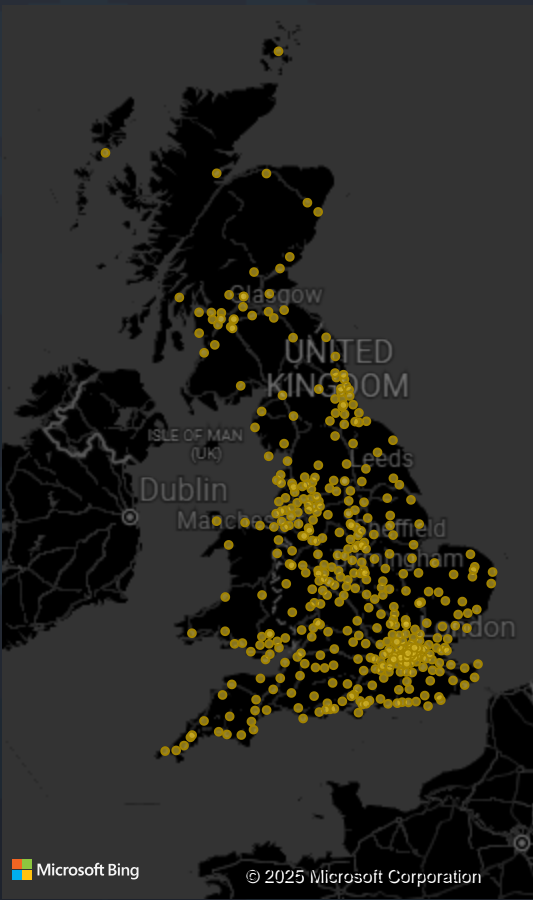
## CY Casualties vs PY Casualties Trend



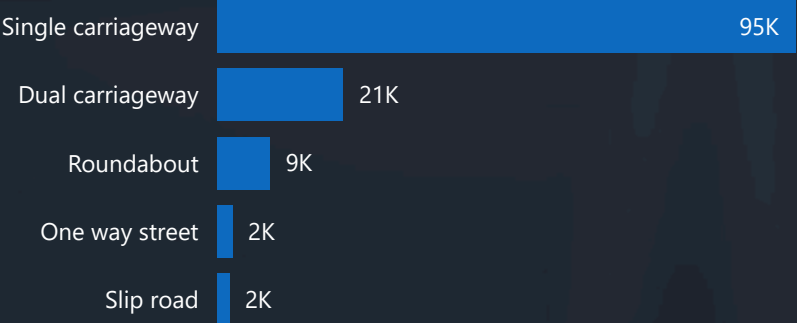
## Casualties Urban & Rural



## Casualties By Location



## Casualties by Road Type



## Casualties by Light Conditions

