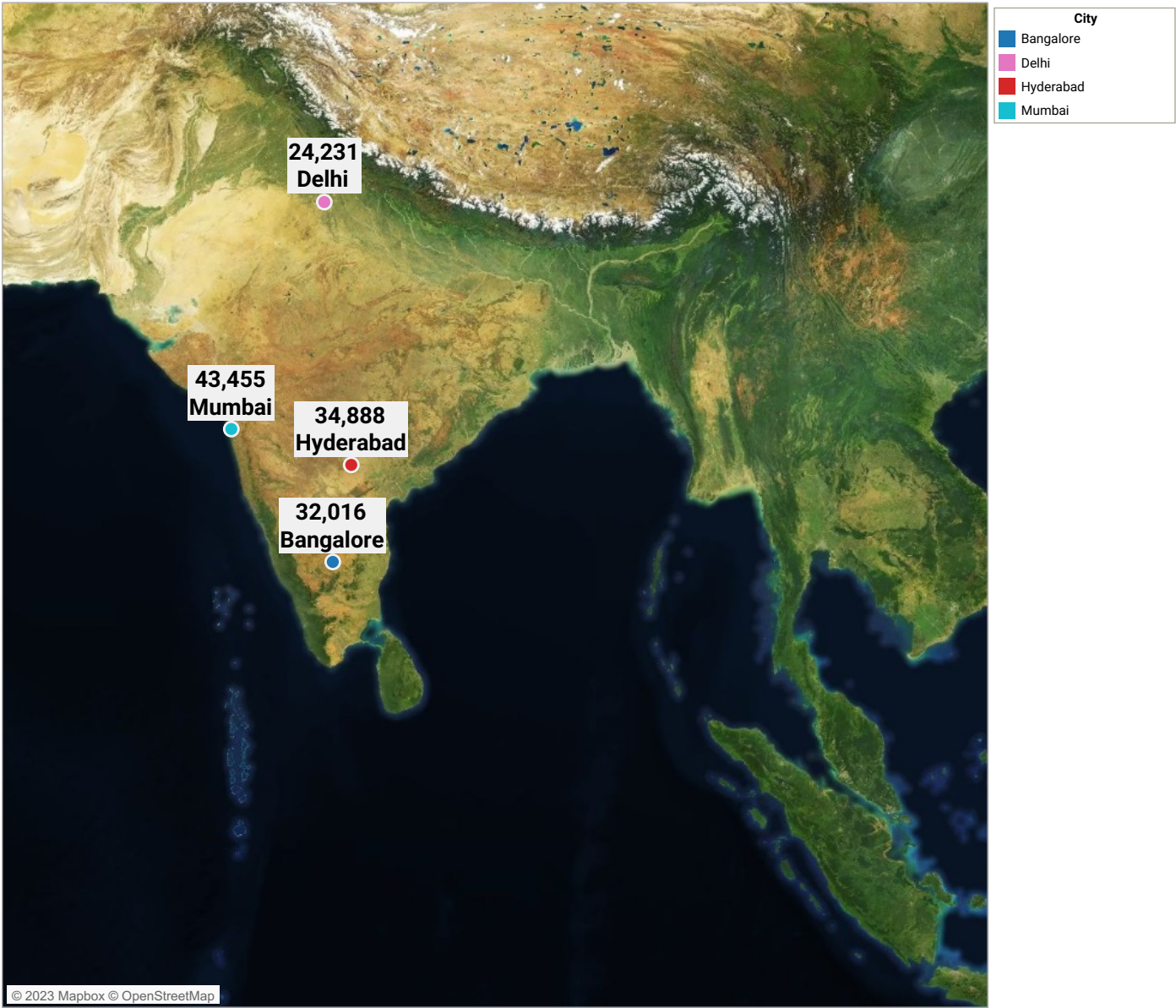


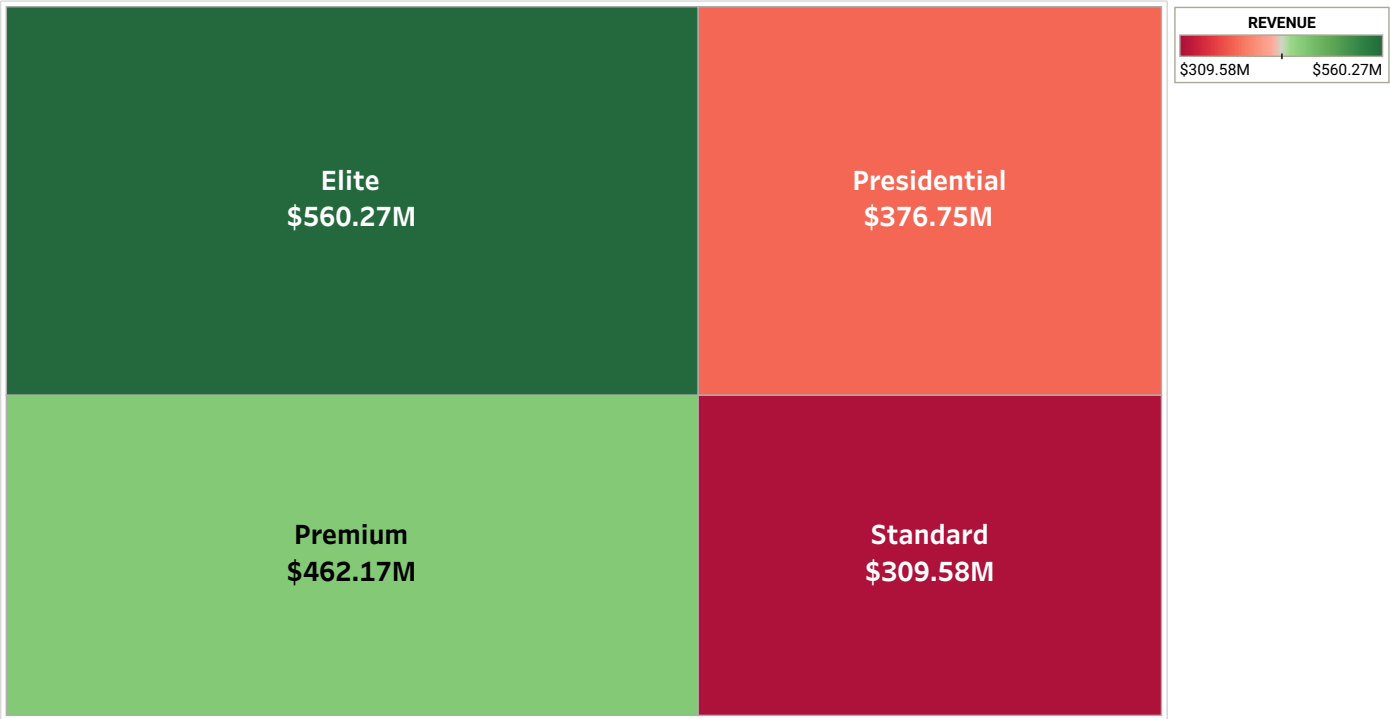
HOTEL RADISSON ANALYSIS STORY(TEAM ID-NM2023TMID02857)

● ● ● ●



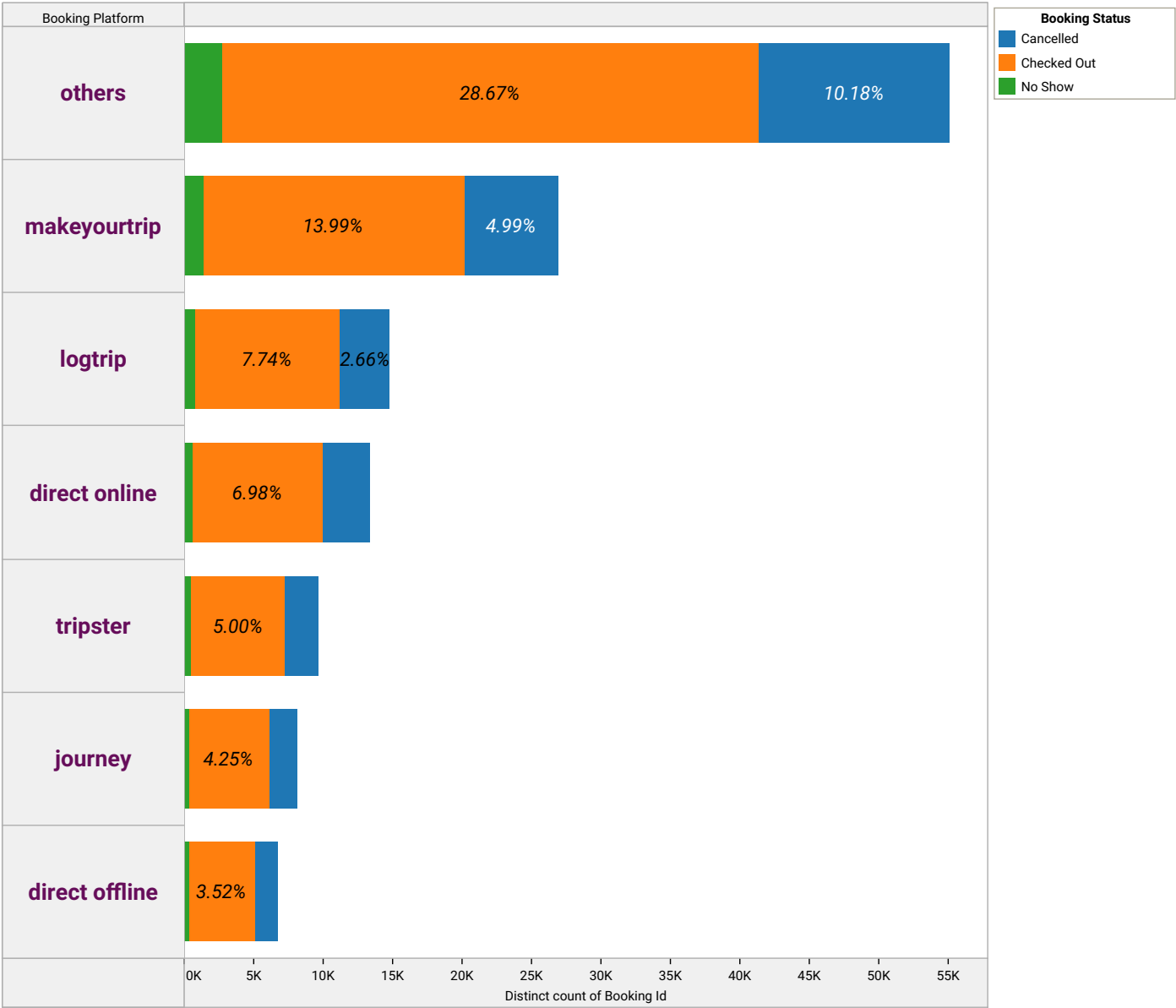
HOTEL RADISSON ANALYSIS STORY(TEAM ID-NM2023TMID02857)

● ● ● ●



HOTEL RADISSON ANALYSIS STORY(Team ID-NM2023TMID02857)

• • • •



HOTEL RADISSON ANALYSIS STORY(Team ID-NM2023TMID02857)

...

Property Name	Property I..	REVENUE	Capacity	Successful Bookings	OCCUPANCY..	CANCELLED BOOKING %
Radisson Bay	16562	56,437,570	9,016	4,820	53.46%	25.27%
	17562	51,914,158	7,636	3,424	44.84%	25.44%
	18562	69,255,910	11,132	7,333	65.87%	24.70%
	19562	82,443,540	8,832	5,812	65.81%	24.33%
Radisson Blu	16561	57,933,400	6,716	4,418	65.78%	25.51%
	17561	73,918,312	7,820	5,183	66.28%	24.52%
	18561	56,040,450	9,844	6,458	65.60%	24.17%
	19561	72,963,360	10,764	5,736	53.29%	24.65%
Radisson City	16560	54,932,178	8,740	4,693	53.70%	24.12%
	17560	87,996,216	11,316	6,013	53.14%	25.06%
	18560	61,007,200	10,028	6,638	66.19%	24.03%
	19560	81,876,345	9,108	5,979	65.65%	26.38%
Radisson Exotica	16559	118,448,4..	11,132	7,338	65.92%	24.61%
	17559	93,996,570	9,292	6,142	66.10%	24.01%
	18559	47,844,020	11,776	5,256	44.63%	24.35%
	19559	60,023,460	8,740	4,705	53.83%	24.48%
Radisson Grands	16558	36,061,172	4,784	3,153	65.91%	25.06%
	17558	74,730,742	9,384	5,036	53.67%	25.66%
	18558	46,246,510	8,372	4,475	53.45%	24.98%
	19558	54,494,340	9,844	4,371	44.40%	24.55%
Radisson Palace	16563	89,135,998	10,764	7,147	66.40%	25.26%
	17563	101,511,0..	9,568	6,337	66.23%	24.38%
	18563	44,838,780	8,924	4,728	52.98%	25.95%
	19563	68,596,005	10,120	5,413	53.49%	25.35%
Radisson Seasons	17564	66,125,495	8,924	3,982	44.62%	24.79%