



DMART Open

5.60K

DMART Close

5.32K

DMART High

5.90K

DMART Low

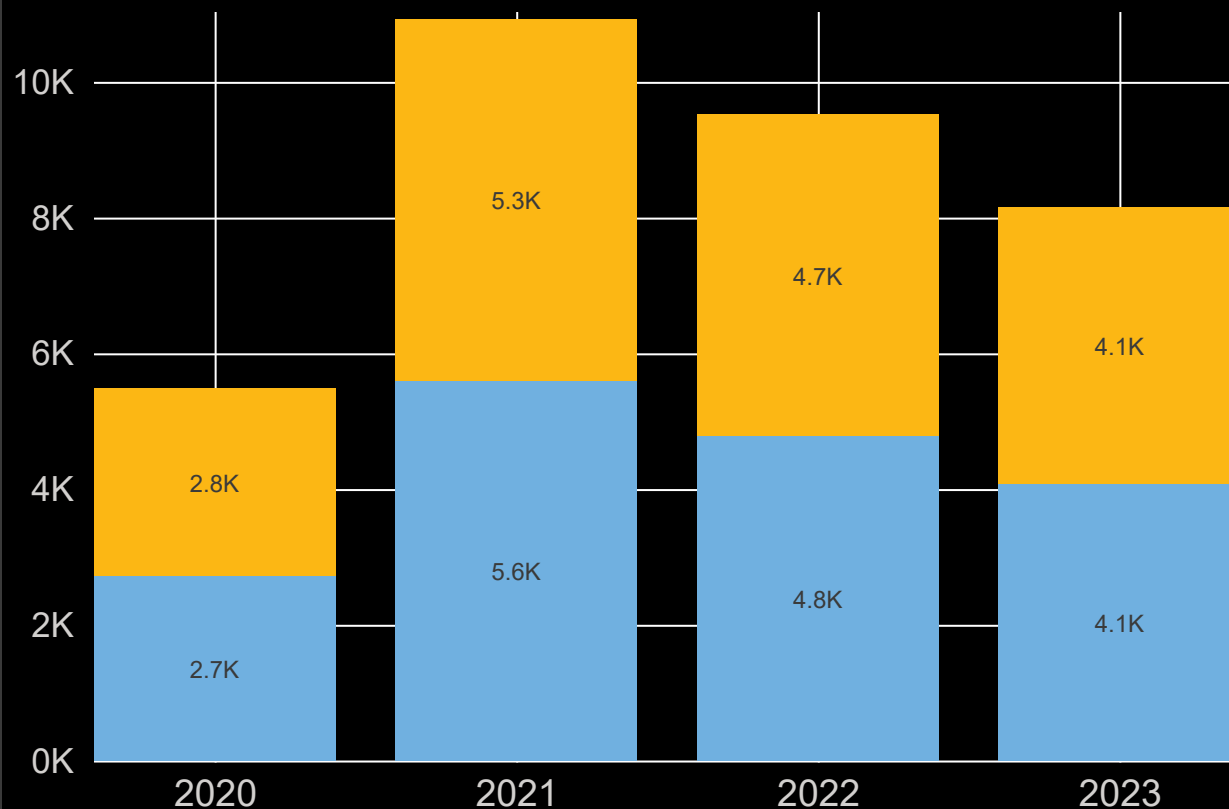
1.97K

Date

All

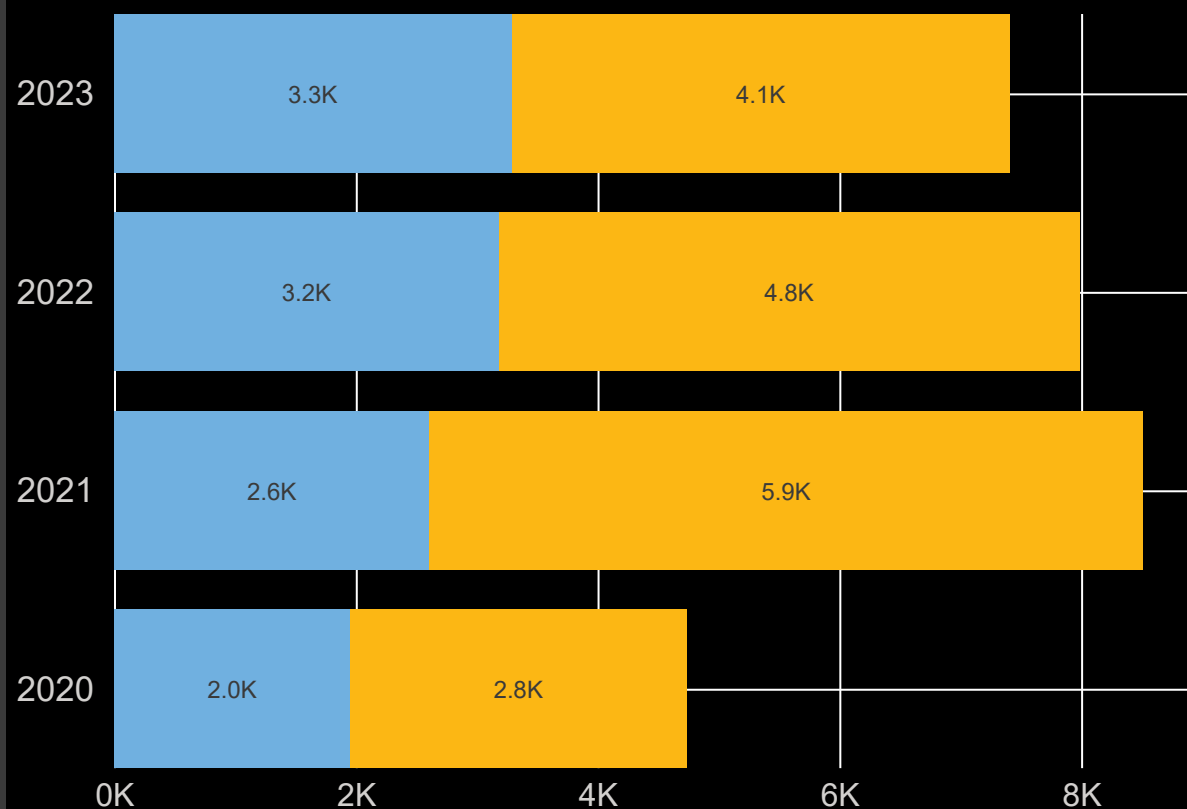
DMART Market Summary

● Max of Open ● Max of Close

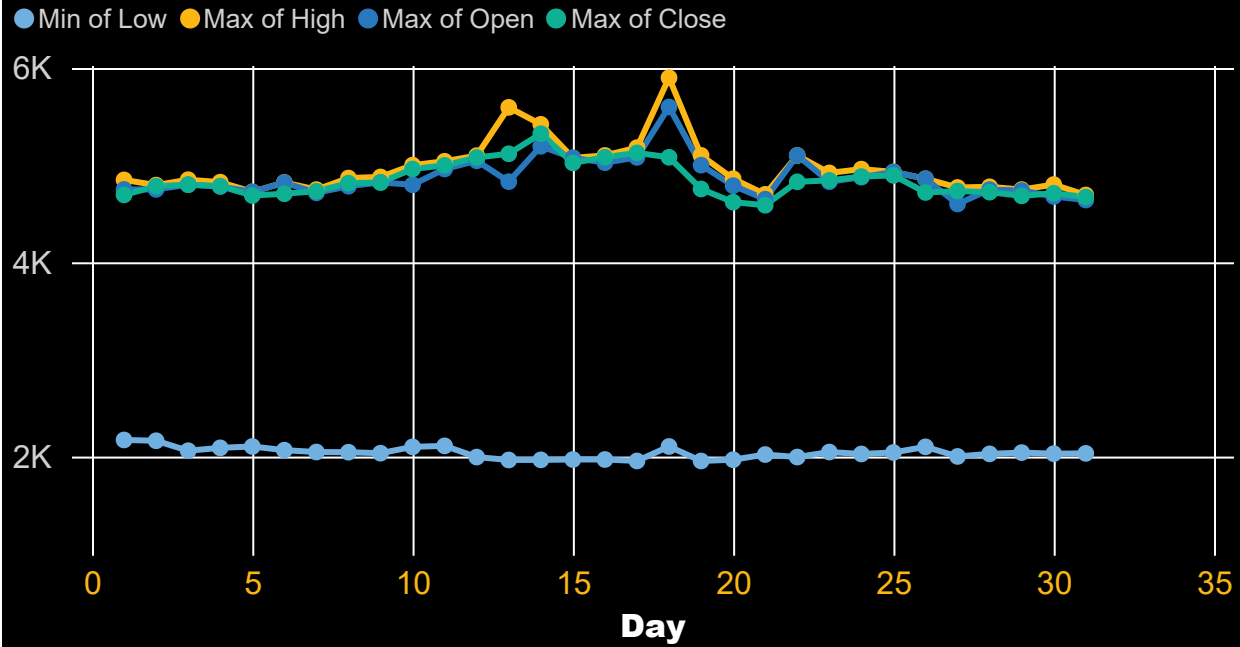


DMART Market Summary

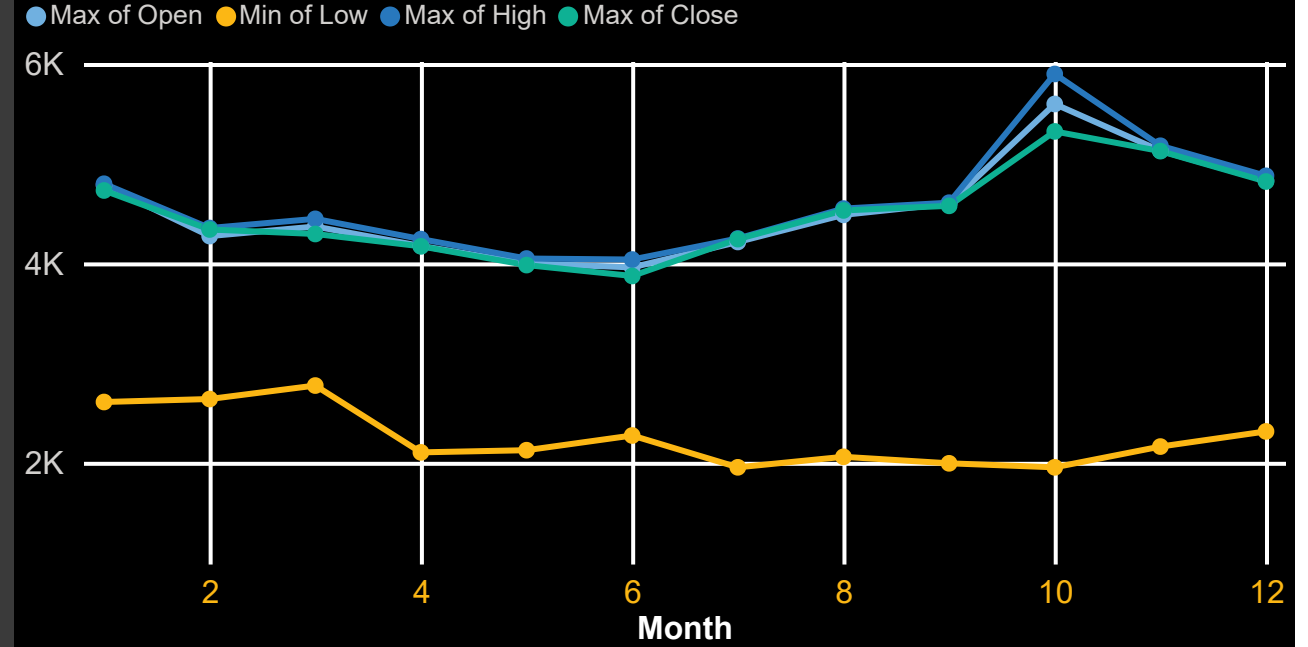
● Min of Low ● Max of High



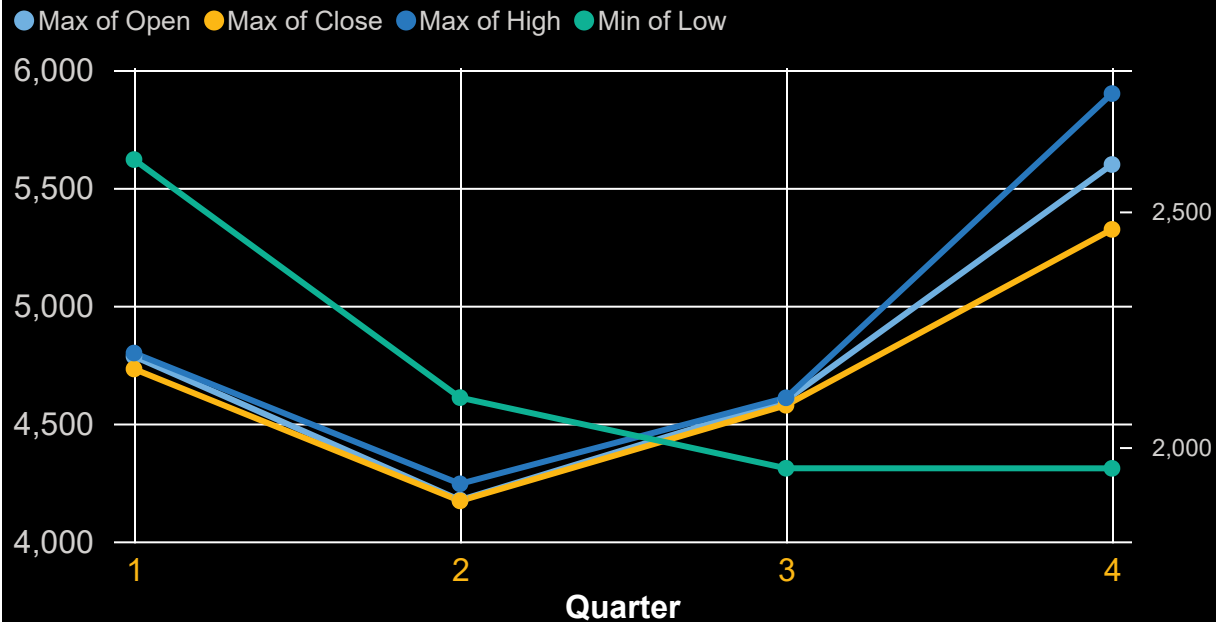
DMART Stock Day-Wise



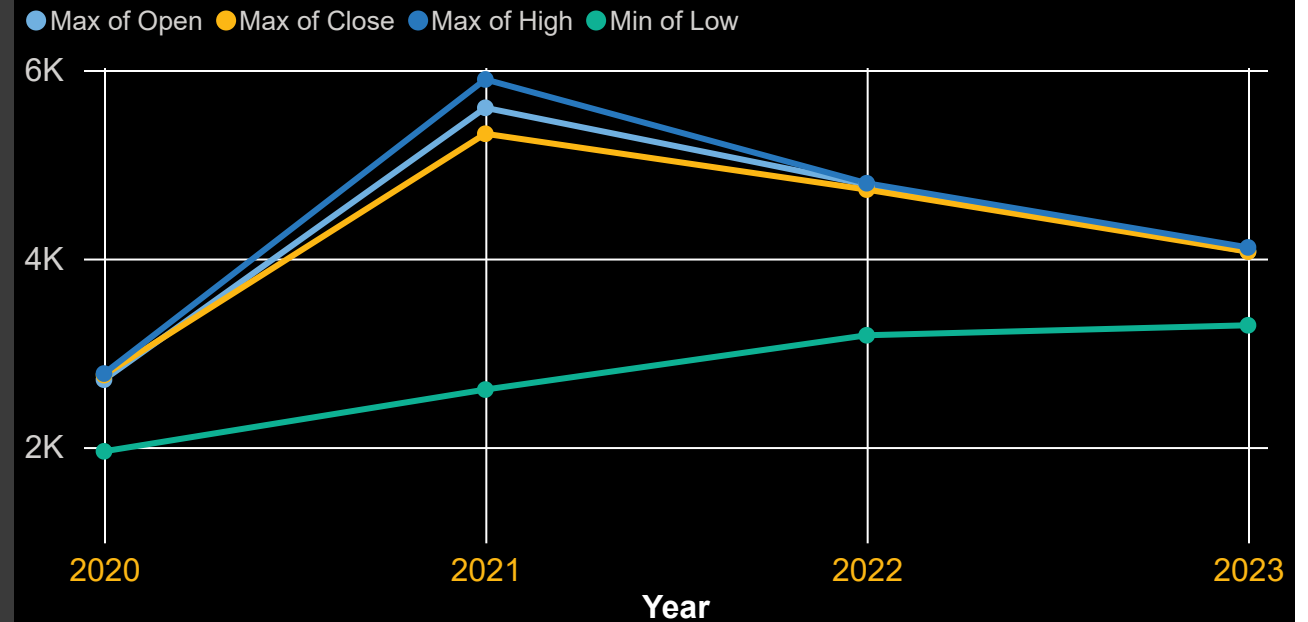
DMART Stock Month-wise



DMART Stock Quarter-Wise



DMART Stock Year-Wise



Year ▲	Quarter	Month	Day	Sum of Open	Sum of Close	Sum of High	Sum of Low
2020	Qtr 2	April	13	2,320.00	2,273.05	2,320.00	2,273.05
2020	Qtr 2	April	15	2,161.00	2,180.90	2,320.00	2,159.40
2020	Qtr 2	April	16	2,151.00	2,137.85	2,210.00	2,104.90
2020	Qtr 2	April	17	2,214.00	2,212.10	2,230.00	2,200.00
2020	Qtr 2	April	20	2,229.95	2,256.25	2,285.00	2,150.05
2020	Qtr 2	April	21	2,200.00	2,238.20	2,288.50	2,199.45
2020	Qtr 2	April	22	2,235.00	2,290.05	2,320.00	2,225.00
2020	Qtr 2	April	23	2,290.05	2,303.50	2,350.00	2,290.05
2020	Qtr 2	April	24	2,299.45	2,310.50	2,346.50	2,269.45
2020	Qtr 2	April	27	2,300.00	2,323.95	2,350.00	2,274.00
2020	Qtr 2	April	28	2,339.00	2,305.80	2,340.00	2,285.00
2020	Qtr 2	April	29	2,310.00	2,344.35	2,350.00	2,305.80
2020	Qtr 2	April	30	2,349.00	2,383.65	2,389.75	2,325.00
2020	Qtr 2	May	4	2,310.20	2,281.30	2,345.00	2,269.95
2020	Qtr 2	May	5	2,320.00	2,198.95	2,329.95	2,185.30
2020	Qtr 2	May	6	2,200.00	2,175.60	2,249.00	2,126.55
2020	Qtr 2	May	7	2,180.00	2,182.10	2,210.30	2,144.00
2020	Qtr 2	May	8	2,190.00	2,255.00	2,284.00	2,185.00
2020	Qtr 2	May	11	2,280.00	2,313.55	2,358.00	2,270.00
Total				25,66,368.40	25,60,377.00	26,00,997.55	25,26,012.35