



SPAR09752
MCGRORY GLASS
SPECIAL
2 9/16" THICK DOOR
OFFSET
NB MD8410



**68-1647 CLADDED
LIFT LEVER RHRB**



**68-1646 CLADDED
LIFT LEVER LHRB**



**68-5374
STANDARD
TOP CASE ASSY**

SPAR10068
MCGRORY GLASS
SPECIAL
2 9/16" THICK DOOR
OFFSET
NB MD8410 WITH 100
AUX

**94-0196 SPECIAL
AUX LEVER 1.5" LONG**



**AUX SCREWS
10-24 X 3"**



**68-1647 CLADDED
LIFT LEVER RHRB**



**68-1646 CLADDED
LIFT LEVER LHRB**

**68-5374
STANDARD
TOP CASE ASSY**



SPAR10063
MCGRORY GLASS
SPECIAL
2 9/16" THICK DOOR
OFFSET
NB MD8413

PE-0262 BUSHING



97-0930
TORQUE PLATE



97-0528
HUB PLATE



PE-0256 PLATE



97-0967 SPINDLE



68-0852 STANDARD CAM



01-1550 2X ET SCREWS
3.25" LONG



68-1647 CLADDED
LIFT LEVER RHRB




68-1646 CLADDED
LIFT LEVER LHRB



68-5374
STANDARD
TOP CASE ASSY





SPAR10066
MCGRORY GLASS
SPECIAL
2 9/16" THICK DOOR
OFFSET
NB MD8413 WITH
100 AUX

SPAR10079
MCGRORY GLASS
SPECIAL
2 9/16" THICK DOOR
OFFSET
MD 8513

97-0918 SPINDLE




**01-1550 ET SCREWS
3.25" LONG**




SPAR10080
MCGRORY GLASS
SPECIAL
2" THICK DOOR
OFFSET
MD 8513



SPAR10086
MCGRORY GLASS
SPECIAL
2" THICK DOOR
OFFSET
NB MD8413 WITH
100 AUX



SPAR10087
MCGRORY GLASS
SPECIAL
2" THICK DOOR
OFFSET
NB MD8413



SPAR10089
MCGRORY GLASS
SPECIAL
2" THICK DOOR
OFFSET
NB MD8410

68-5374
STANDARD
TOP CASE ASSY




68-1647 CLADDED
LIFT LEVER RHRB



68-1646 CLADDED
LIFT LEVER LHRB



SPAR10091
MCGRORY GLASS
SPECIAL
2" THICK DOOR
OFFSET
NB MD8410 WITH
100 AUX



Use new PE-0256-6 once available this part will replace PE-0256 older rev and PE-0262

OLD DESIGN



NEW PE-0256-6

