

Filter By City

All

Filter By room class

All

Filter By Hotel Name

All

May 22

Jun 22

Jul 22

19

20

21

22

23

24

25

26

27

28

29

>

Revenue

\$1.69bn

↑ 0.2%

RevPar

7.34K

↑ 0.2%

DSRN

2.53K

→ 0.00

Occupancy%

57.79%

↑ 0.0%

ADR

12.70K

↑ 0.2%

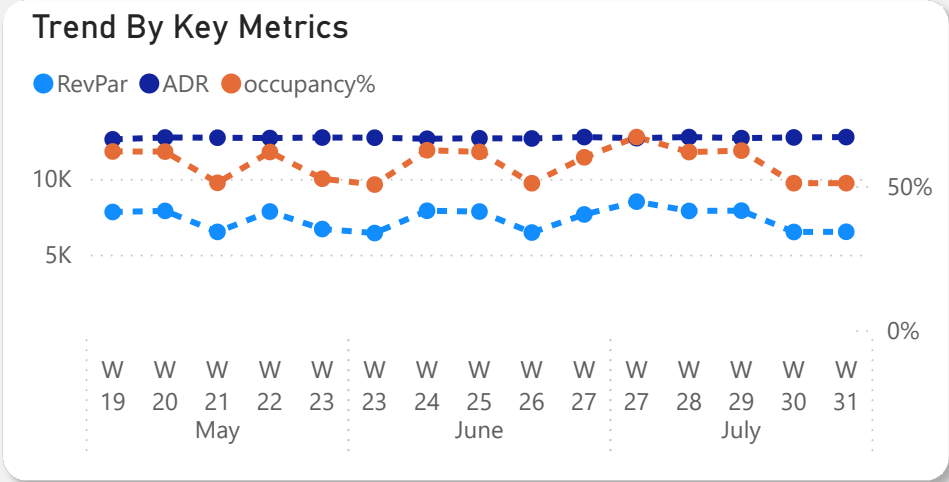
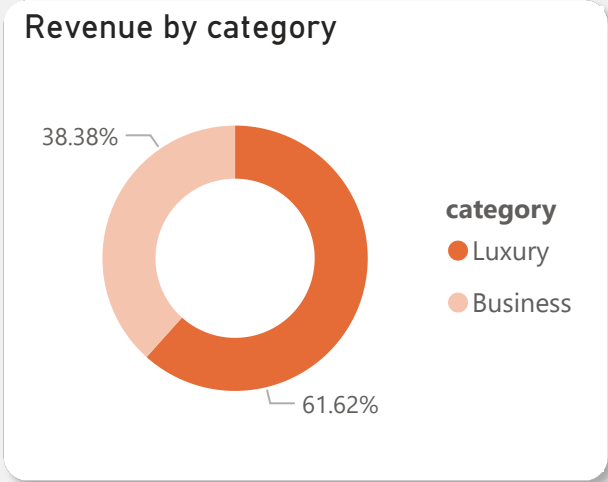
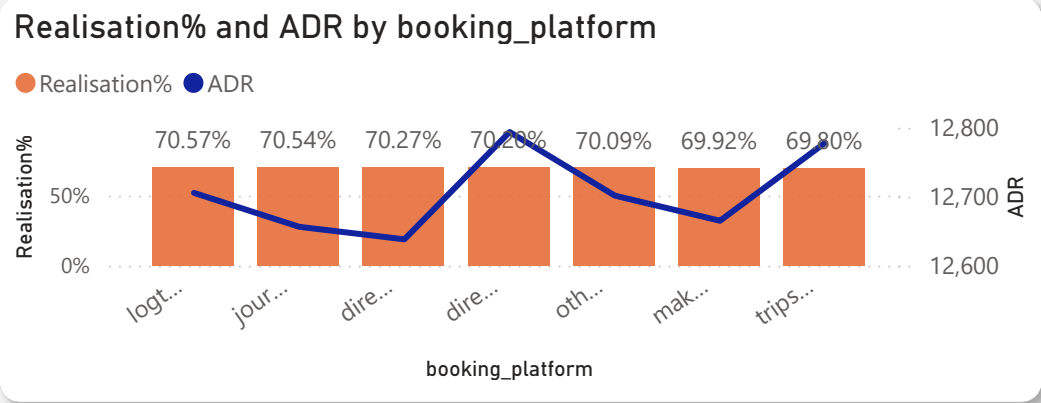
Realization

70.14%

↓ -0.0%

% values in bottom are week on week change.

day_type	RevPar	occupancy%	ADR	Realisation%
Weekday	7,083	55.8%	12,682	69.9%
Weekend	7,972	62.6%	12,725	70.6%
Total	7,337	57.8%	12,696	70.1%

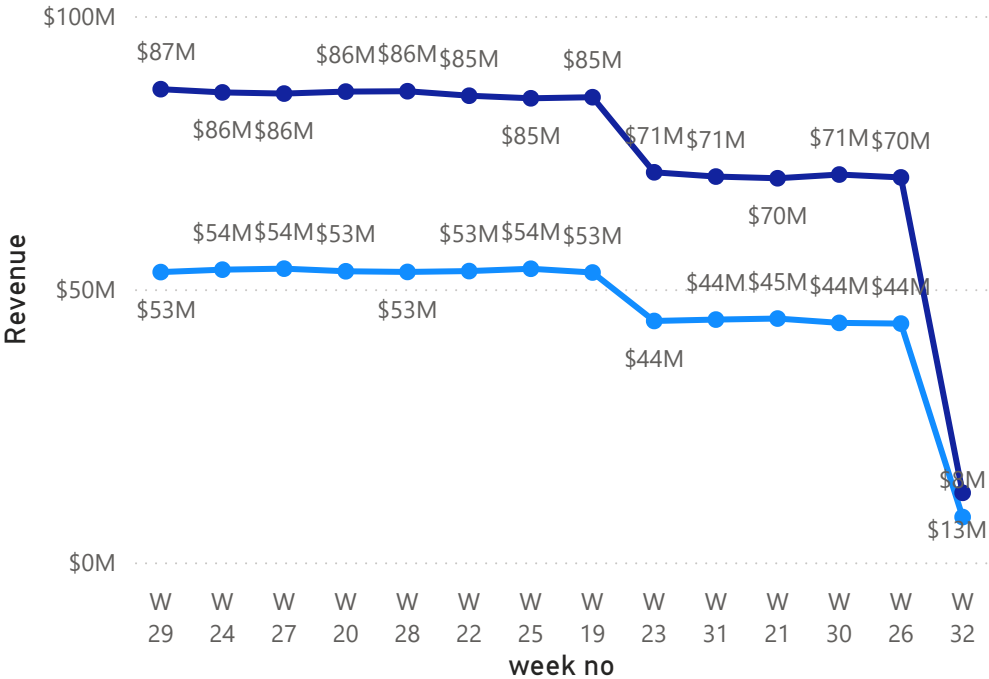


property_name	city	Revenue	Total_Booking	RevPar	occupancy%	ADR	DSRN	DBRN	DURN	Realisation%	Cancellation%	Average Rate
Atliq Seasons	Mumbai	\$65M	3934	7K	45%	17K	97	43	31	71%	25%	2.30
Atliq Exotica	Hyderabad	\$47M	5192	4K	45%	9K	128	57	40	71%	24%	2.33
Atliq Bay	Mumbai	\$51M	3388	7K	45%	15K	83	37	26	70%	25%	2.37
Atliq Grands	Bangalore	\$54M	4316	6K	44%	12K	107	47	33	70%	24%	2.37
Atliq City	Delhi	\$54M	4635	6K	54%	12K	95	51	36	71%	24%	3.01
Atliq Palace	Bangalore	\$68M	5347	7K	53%	13K	110	59	41	69%	25%	3.02
Atliq City	Mumbai	\$87M	5940	8K	53%	15K	123	65	45	70%	25%	3.04
Atliq Exotica	Bangalore	\$59M	4645	7K	54%	13K	95	51	36	71%	25%	3.04
Atliq Grands	Mumbai	\$74M	4975	8K	54%	15K	102	55	38	70%	26%	3.05
Atliq Grands	Hyderabad	\$46M	4420	6K	53%	10K	91	49	34	70%	25%	3.06
Atliq Bay	Delhi	\$56M	4762	6K	53%	12K	98	52	36	69%	25%	3.07
Atliq Palace	Hyderabad	\$44M	4669	5K	53%	9K	97	51	36	70%	26%	3.07
Atliq Blu	Bangalore	\$72M	5669	7K	53%	13K	117	62	43	70%	25%	3.08
Atliq Blu	Hyderabad	\$55M	6374	6K	65%	9K	107	70	49	70%	24%	4.25
Total		\$1,688M	132939	7K	58%	13K	2,528	1,461	1,025	70%	25%	3

RevPAR - Revenue per available room | DSRN - Daily sellable room nights | ADR - Average Daily Rate | DBRN - Daily Booked Room Nights | DURN - Daily Utilized Room Nights

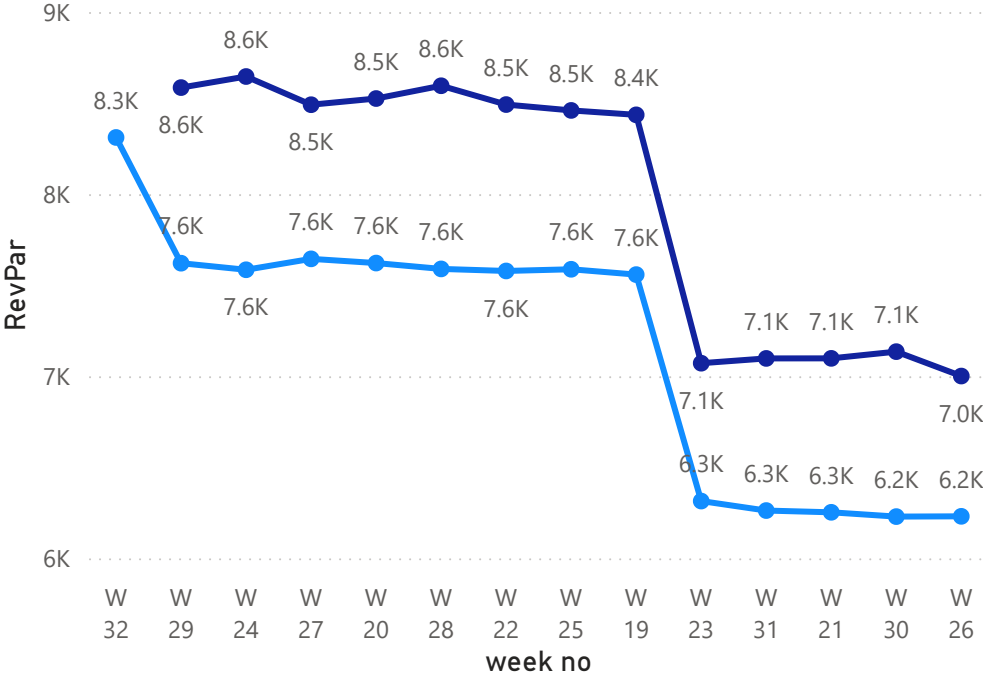
Revenue by week no and category

category ● Business ● Luxury

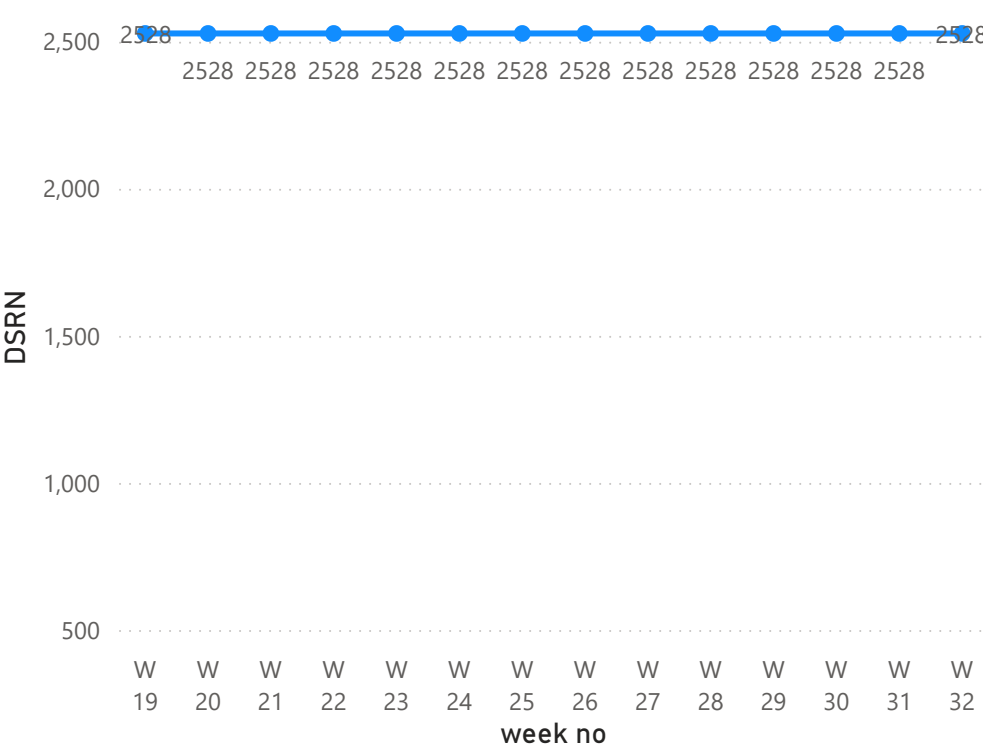


RevPar by week no and day_type

day_type ● Weekday ● Weekend

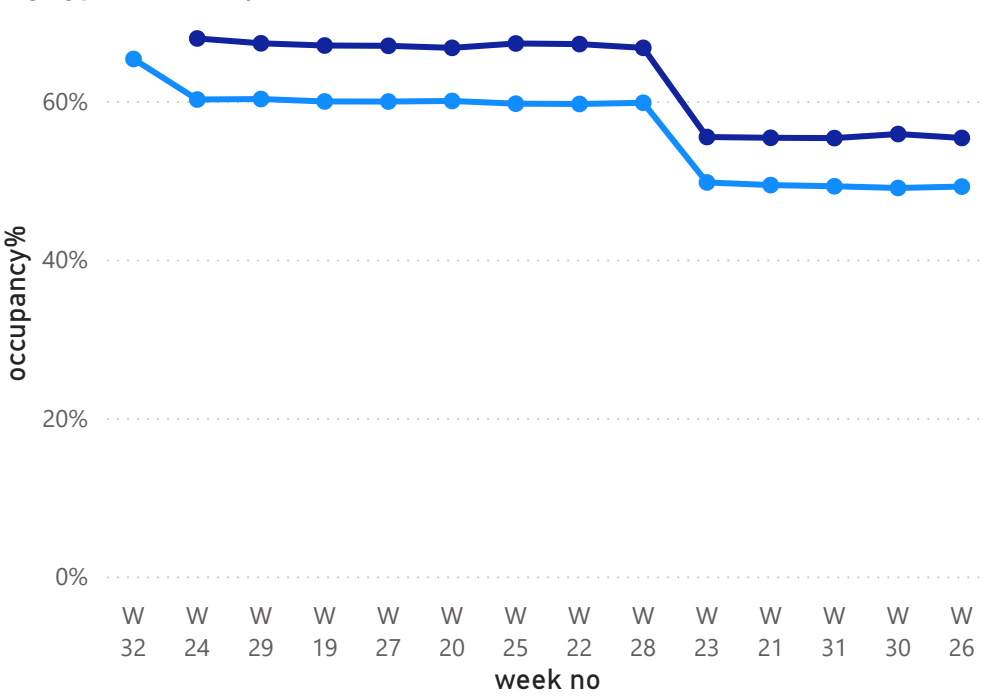


DSRN by week no

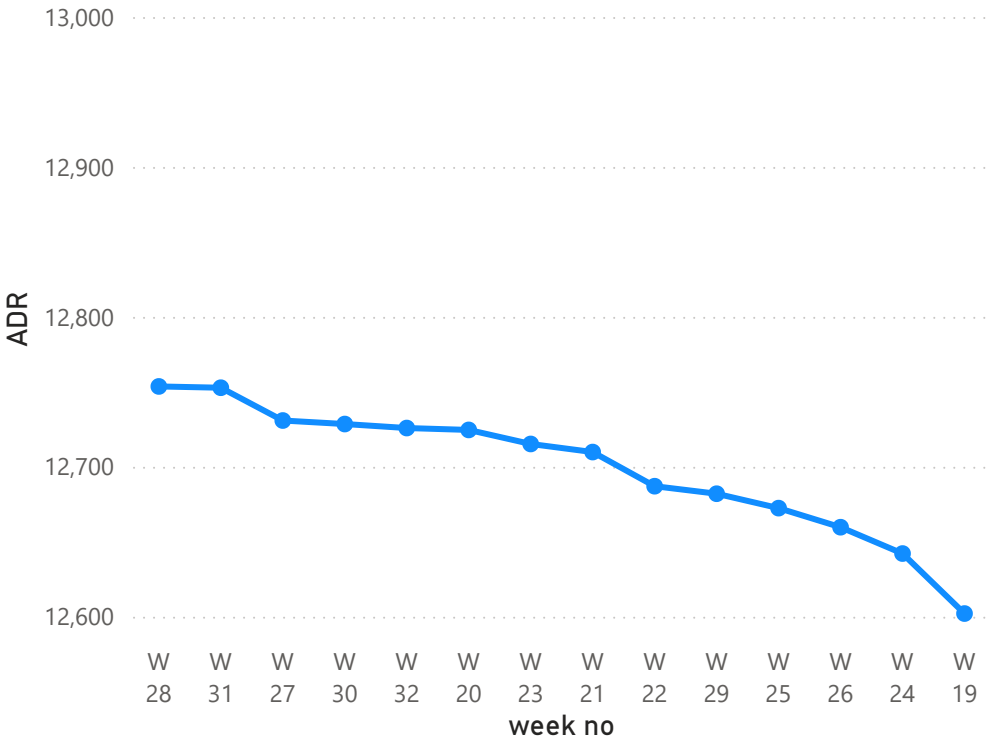


occupancy% by week no and day_type

day_type ● Weekday ● Weekend



ADR by week no



Realisation% by week no and day_type

day_type ● Weekday ● Weekend

