



## Sales Report

Selecione a data

01/01/2013



31/12/2014



118,73 Mi

Total de Vendas

1,13 Mi

Unidades Vendidas

9,21 Mi

Soma de Discounts

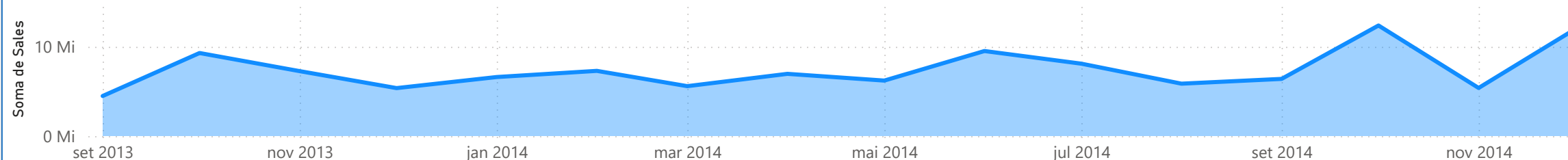
9,21 Mi

Soma de Discounts

118,73 Mi

Soma de Sales

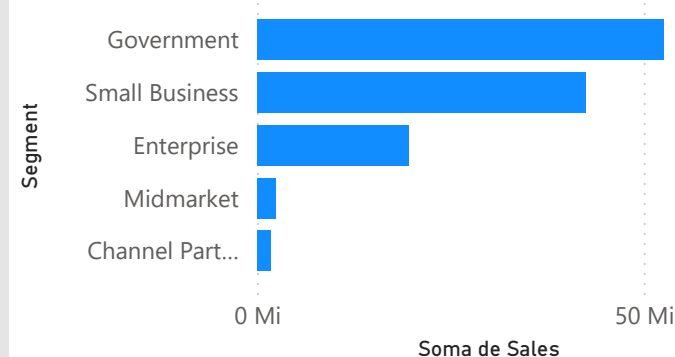
Soma de Sales por Date



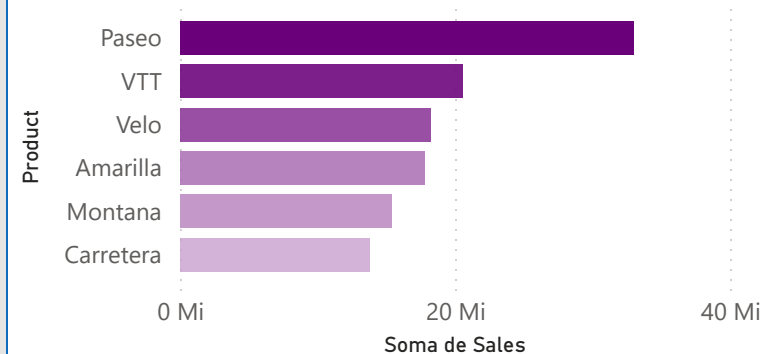
Sales x Segment

Bar Chart

Pier Chart



Soma de Sales por Product



Sales x Country





## Report de Lucro Detalhado

2013

2014

Country

Ano

France

**Soma de Profit**  
16.893.702,26

Canada  
3.529.228,89

**France**  
3.781.020,78

Germany  
3.680.388,82

Mexico  
2.907.523,11

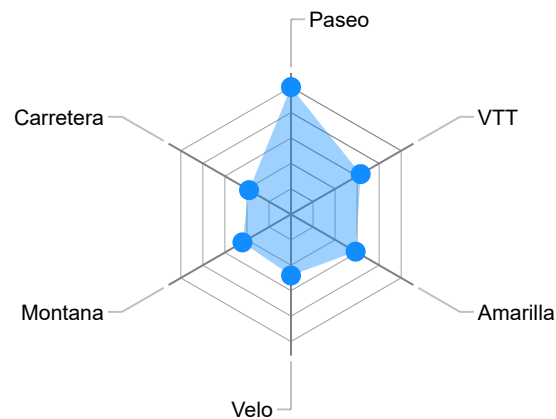
United States of Ameri...  
2.995.540,67

2013  
811.332,17

2014  
2.969.688,61

### Soma de Profit por Product

Axis ● Soma de Profit



### Soma de Profit por Segment

Government

Small Business

Channel P...

Mi...

### Soma de Profit por Trimestre

● Aumentar ● Diminuir ● Total

