

Sales Overview

Year

201920202021

Month

JanOctNovDecFebMarAprMayJunJulAugSep

Customer City

All

Sub Category

All

Category

All

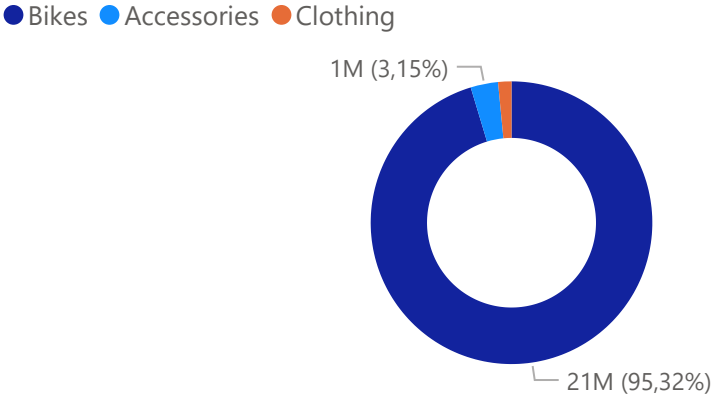
Product Name

All

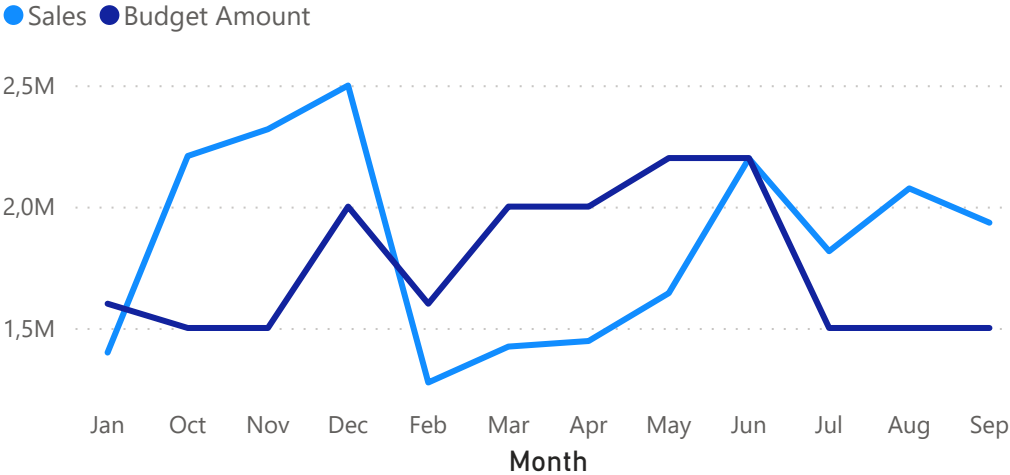
22M

Sales

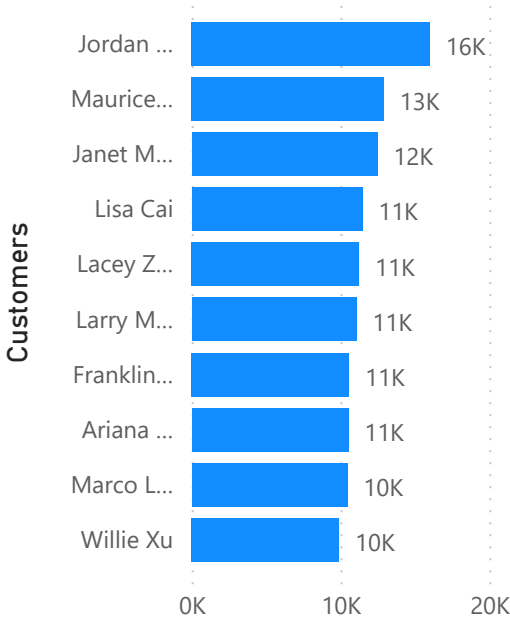
Sales by Product Category



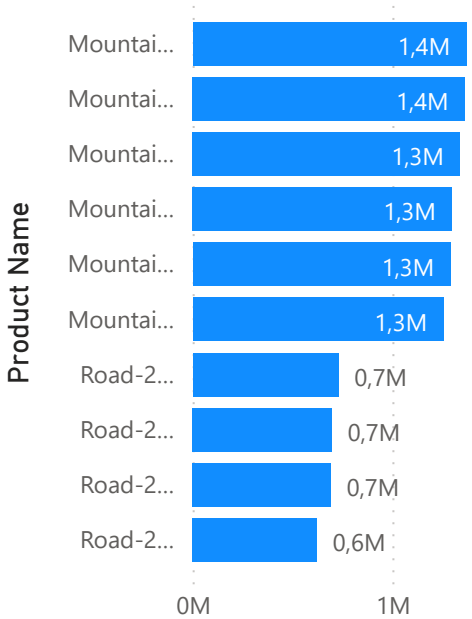
Sales and Budget Amount by Month



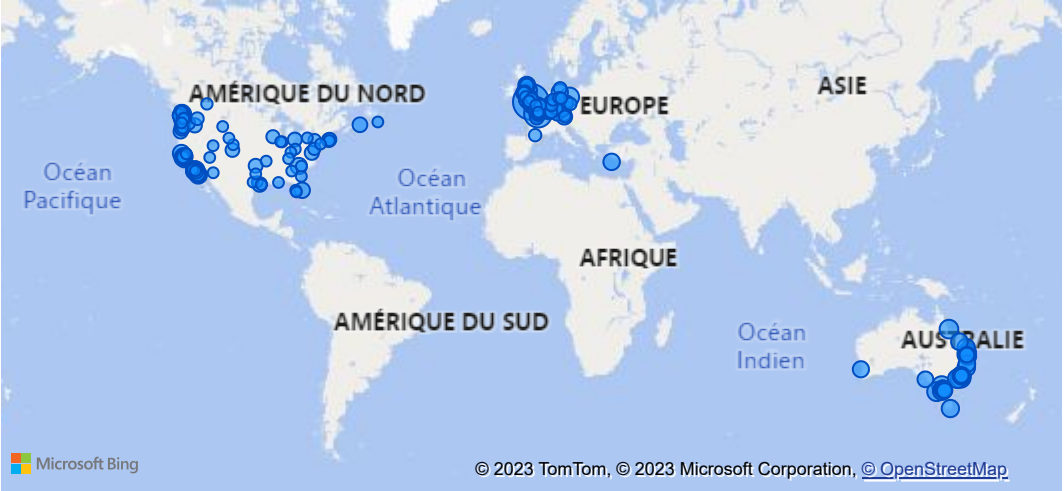
Sales by Top 10 Full Name



Sales by Top 10 Product Name



Sales by Customer City



Customer Details

Year

201920202021

Month

JanOctNovDecFebMarAprMayJunJulAugSep

Customer City

All

Sub Category

All

Category

All

Product Name

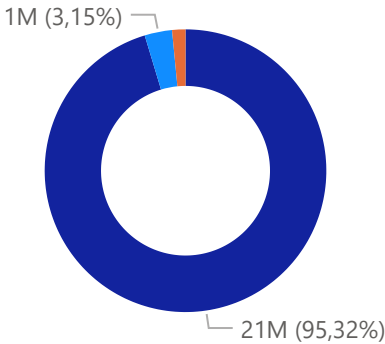
All

22M

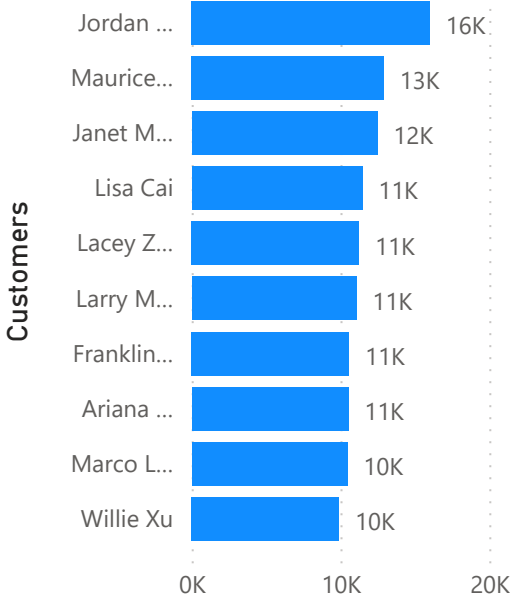
Sales

Sales by Product Category

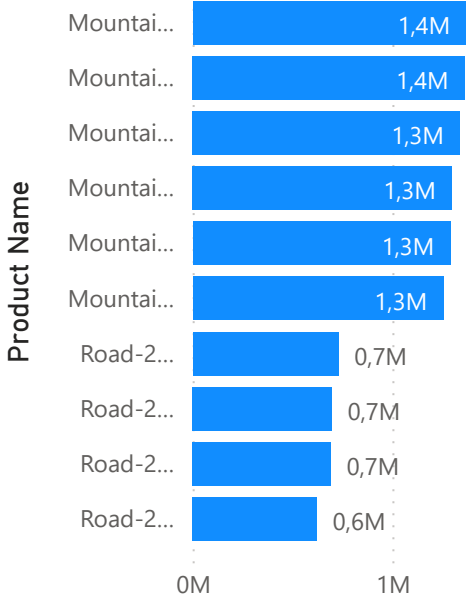
BikesAccessoriesClothing



Sales by Top 10 Full Name



Sales by Top 10 Product Name



Customer	Jan	Oct	Nov	Dec	Feb	Mar	Apr	May	Jun	Jul	Aug	Sep	Total
Jordan Turner	2 377		5 311		2 443			2 355		540	2 433	540	15 9
Maurice Shan	4 885			2 049		2 322				1 269		2 384	12 9
Janet Munoz	4 876	2 419	2 071			3 122							12 4
Lisa Cai		2 428		2 330			708	811	554		2 588	2 049	11 4
Lacey Zheng	2 462		2 805	2 419					594	549	2 419		11 2
Larry Munoz	2 320		781	2 419				575	540		2 384	2 049	11 0
Franklin Xu		1 274	2 419	2 377							2 182	2 334	10 5
Ariana Gray			2 620	2 419	2 502					575		2 413	10 5
Marco Lopez				5 705	2 330							2 433	10 4
Willie Xu		2 295	2 393			777			2 071	2 375			9 9
Total	1 398 749	2 208 453	2 318 876	2 498 862	1 275 489	1 423 390	1 446 358	1 643 471	2 198 338	1 816 234	2 074 983	1 933 673	22 236 8