

# Market Analysis For National Clothing Chain Report

1000

Number Of Customer Analyzed

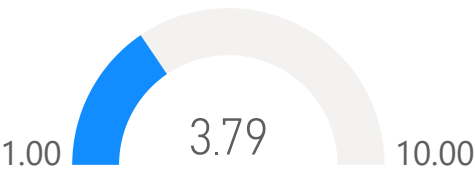
Chronograph Watch

Best Product Name

Winter Gloves

Worst Product Name

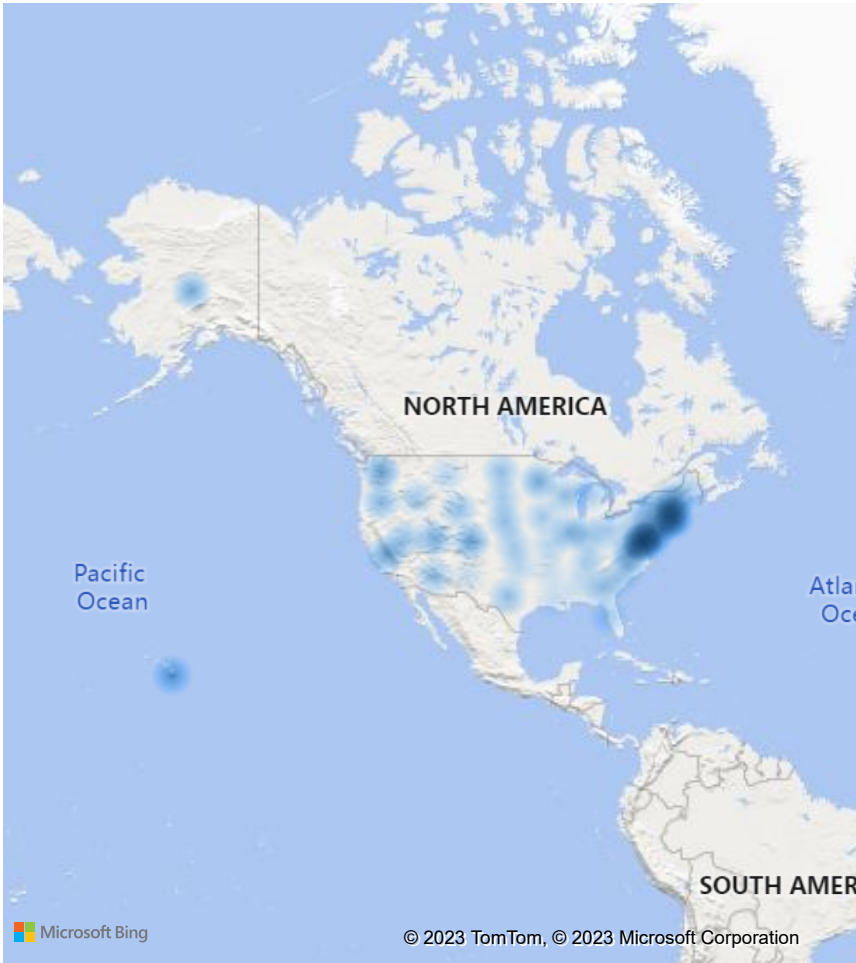
Avg Customer Rating



Avg Return Rate



Average Income by State



Income Correlation & Sales



$$x = (-722.14 - Y) / -0.01$$

Linear Regression Formula

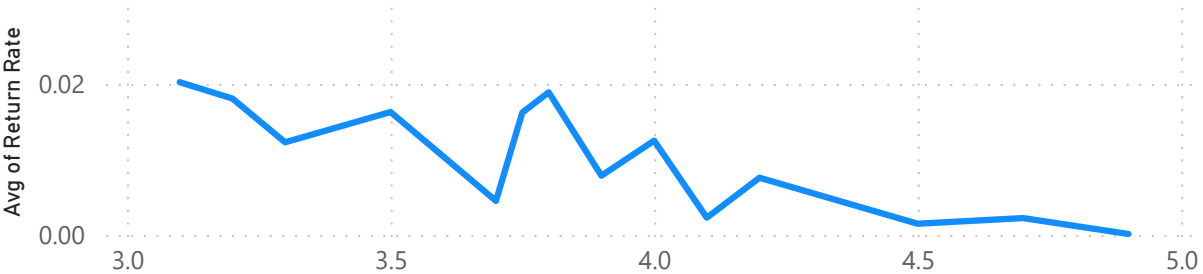
Correlation Coefficient Between Avg Income (X) and Avg Sales (Y)

0.78

Total Purchase & Last 6 Months Purchases by Quarter

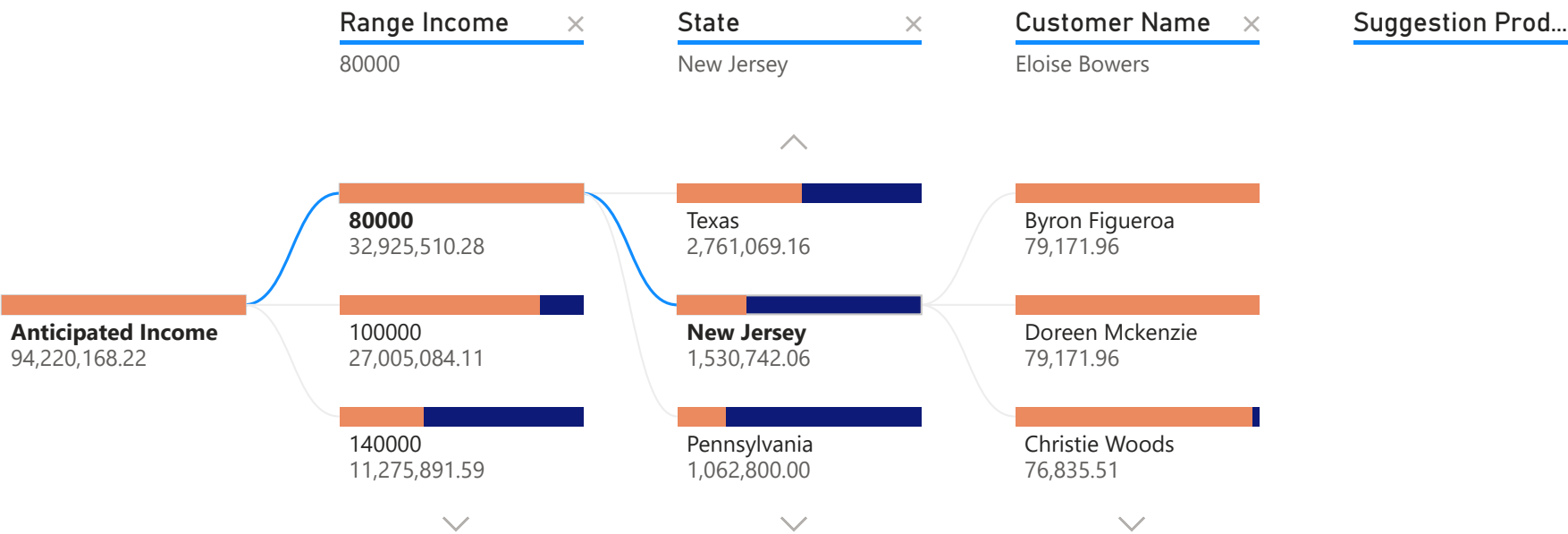
21.83K!  
Goal: \$74.41K (-70.66%)

Avg of Return Rate by Customer Rating

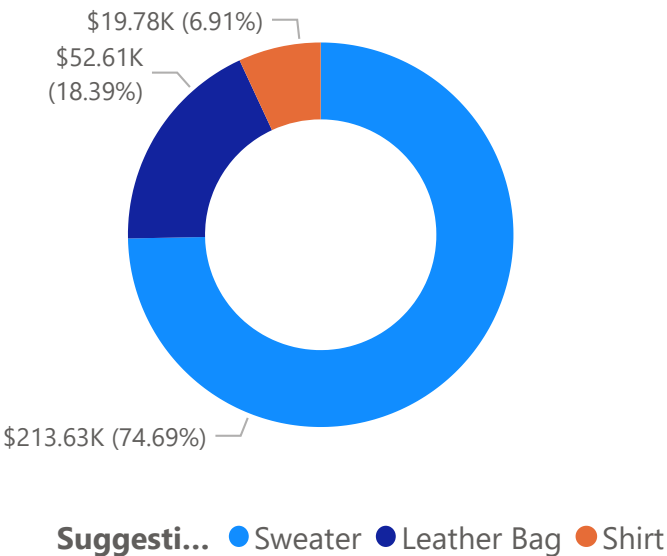


# Market Analysis For National Clothing Chain Report

Predicted Income Tree



Last 6 Months Purchases by Suggestion Product



Potential Sales For Product Stock

Product Name	Sum of Number In Stock	Sum of Current Price	Potential Sales	Sum of Customer Rating (Stars)
Leather Bag	246	\$1,000	\$246,000	3.30
Oversized Coat	173	\$650	\$112,450	3.20
Chronograph Watch	65	\$350	\$22,750	4.90
Sweater Dress	314	\$215	\$67,510	3.80
Leather Sneakers	95	\$175	\$16,625	4.70
Leather Wallet	105	\$175	\$18,375	3.20
Long Dress	373	\$125	\$46,625	4.50
Total	3191	\$3,230	\$10,306,930	64.45

Average of Number In Stock by Product Name

