



\$24.9M

REVENUE

\$10.5M

PROFIT

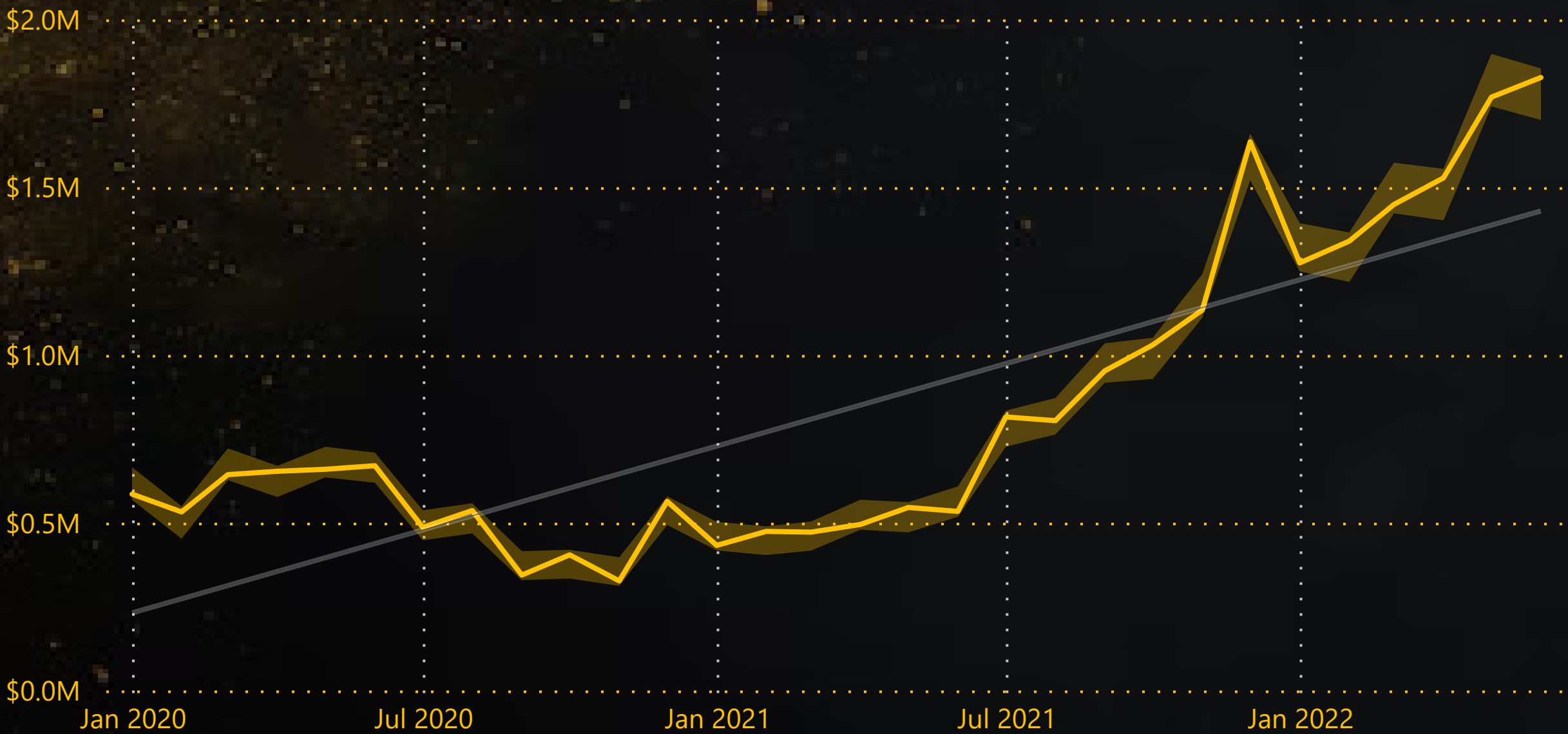
25.2K

ORDERS

2.2%

RETURN RATE

Revenue Trending



Orders by Category



Top 10 Products

	Orders	Revenue	Return %
Water Bottle - 30 oz.	3,983	\$39,755	1.95%
Patch Kit/8 Patches	2,952	\$13,506	1.61%
Mountain Tire Tube	2,846	\$28,333	1.64%
Road Tire Tube	2,173	\$17,265	1.55%
Sport-100 Helmet, Red	2,099	\$73,444	3.33%
AWC Logo Cap	2,062	\$35,882	1.11%
Sport-100 Helmet, Blue	1,995	\$67,120	3.31%
Fender Set - Mountain	1,975	\$87,041	1.36%
Sport-100 Helmet, Black	1,940	\$65,270	2.68%
Mountain Bottle Cage	1,896	\$38,062	2.02%

Monthly Revenue

\$1.83M !

Prev Month: \$1.77M (-3.31%)

Monthly Orders

2,146 ✓

Prev Month: 2165 (+0.88%)

Monthly Returns

166 ✓

Prev Month: 169 (+1.78%)

Most Ordered Product Type:

Tires and Tubes

Most Returned Product Type:

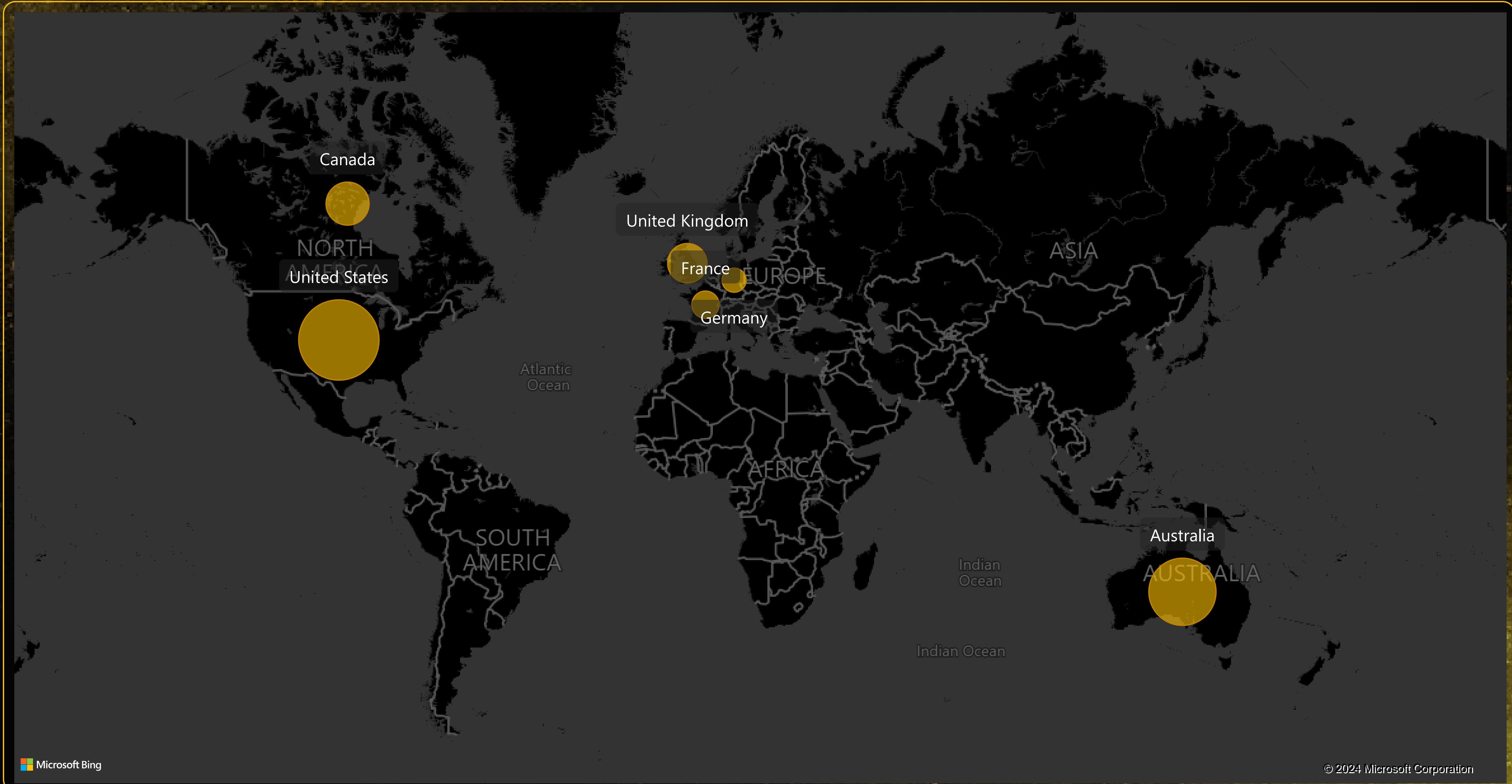
Shorts

Select all

Europe

North America

Pacific



Selected Product:

**Sport-100  
Helmet, Red**

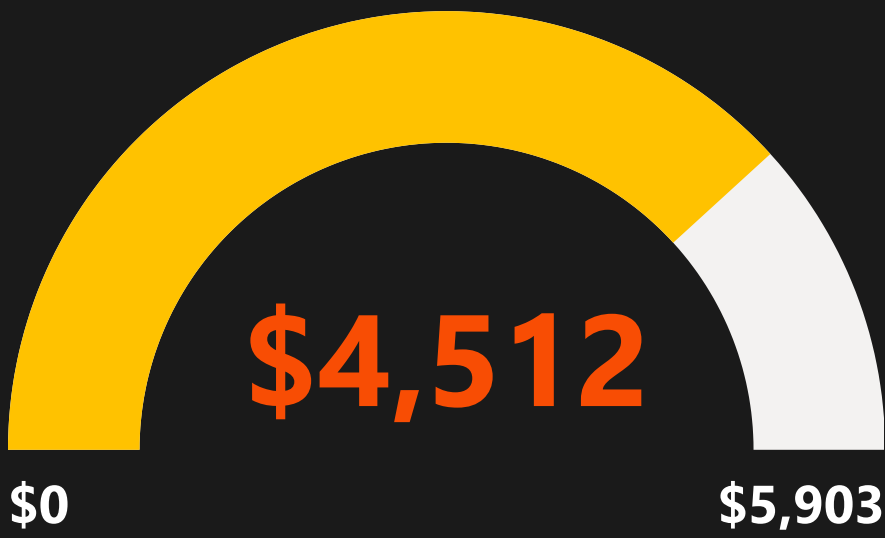
Monthly Orders vs. Target



Monthly Revenue vs. Target



Monthly Profit vs. Target



Price Adjustment (%)

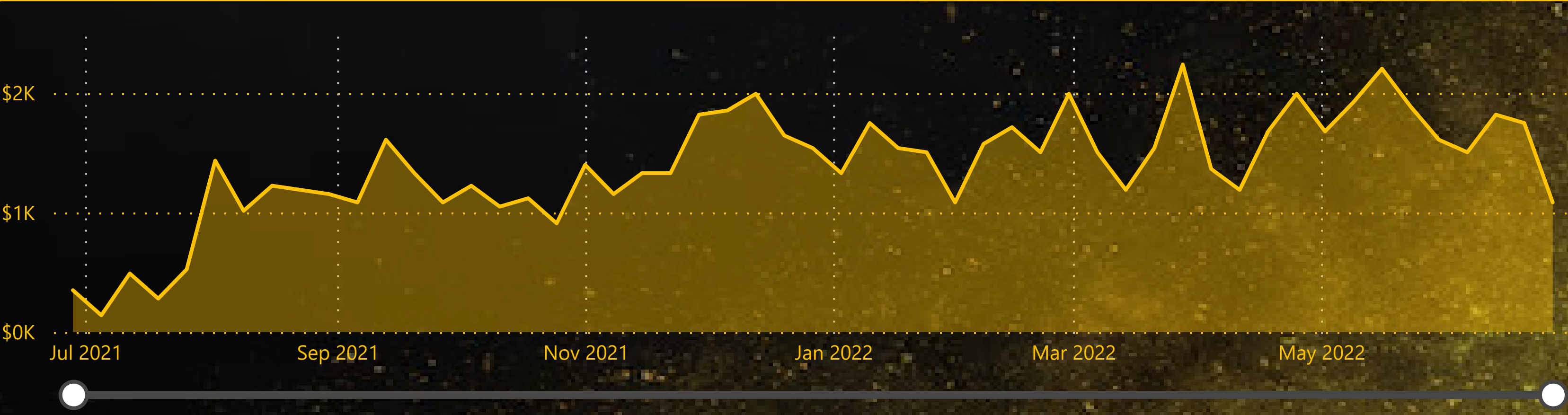
0.10



Product Metric Selection

- ☐ Orders
- ☒ Revenue
- ☐ Profit
- ☐ Returns
- ☐ Return %

Profit Trending





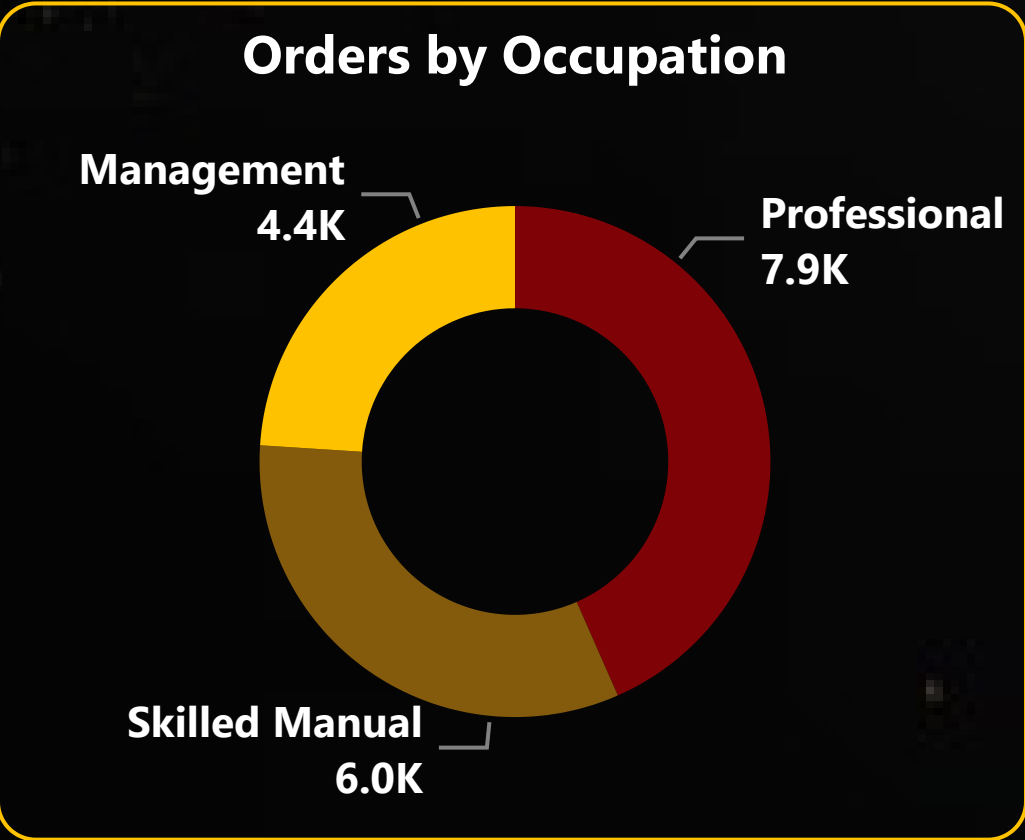
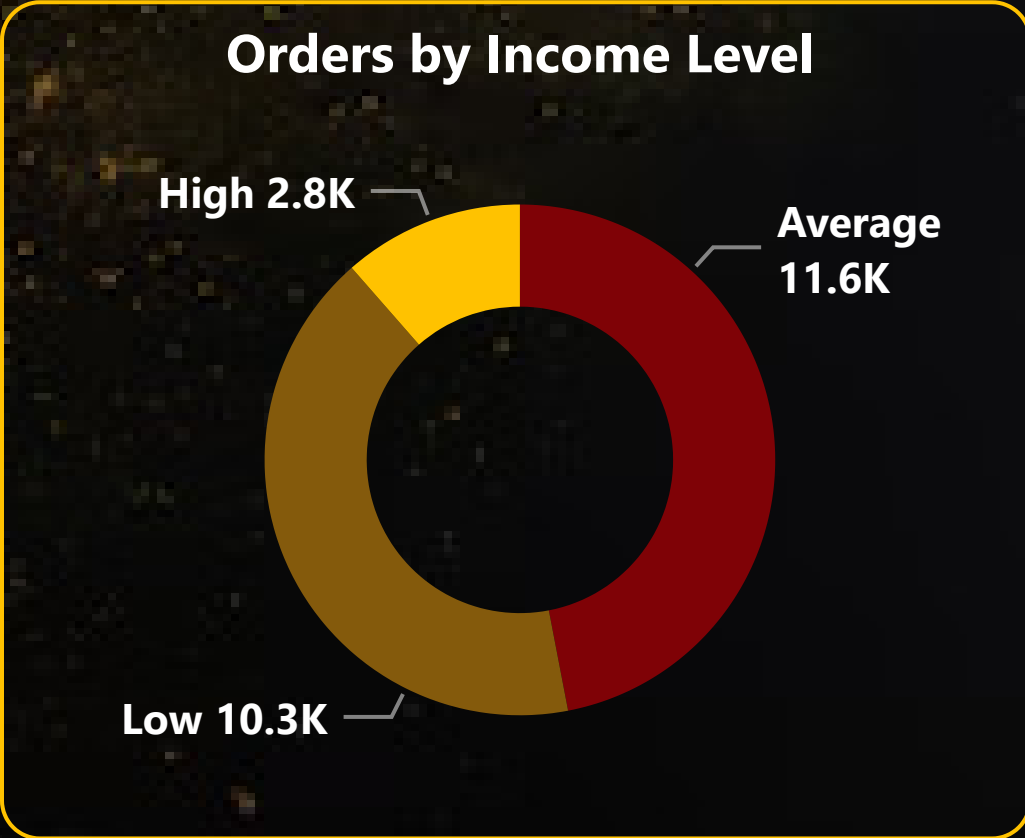


17.4K

UNIQUE CUSTOMERS

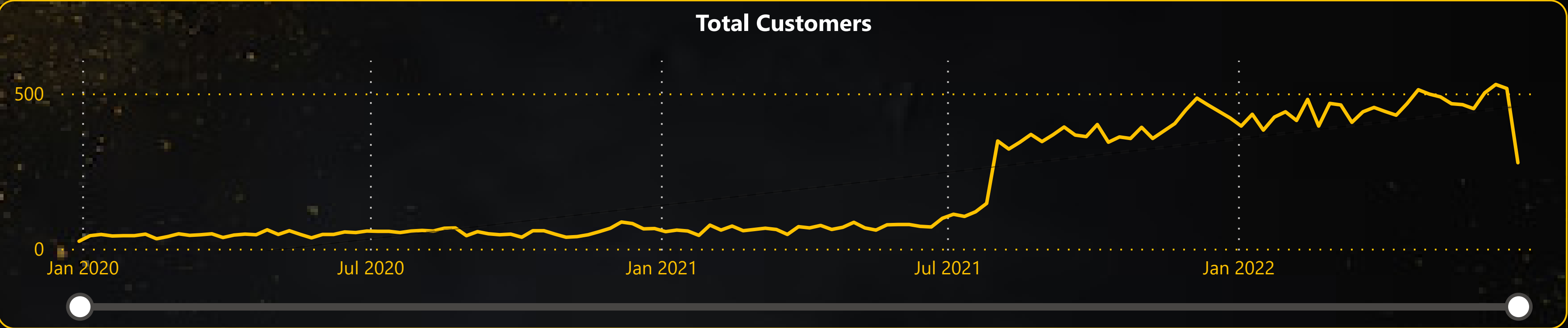
\$1,431

REVENUE PER CUSTOMER



Total Customers

Revenue per Customer



Top 100 Customers			
Customer Key	Full Name	Orders	Revenue
11091	Mr. Dalton Perez	26	\$1,513
11223	Mrs. Hailey Patterson	26	\$1,616
11300	Mr. Fernando Barnes	26	\$1,839
11330	Mr. Ryan Thompson	26	\$1,597
11331	Mrs. Samantha Jenkins	26	\$1,740
11185	Mrs. Ashley Henderson	25	\$1,717
11200	Mr. Jason Griffin	25	\$1,614
11176	Mr. Mason Roberts	24	\$1,526
11262	Mrs. Jennifer Simmons	24	\$1,465
11277	Mr. Charles Jackson	24	\$1,777
11287	Mr. Henry Garcia	24	\$1,443
11566	Ms. April Shan	24	\$1,424
11711	Mr. Daniel Davis	24	\$1,404
11276	Mrs. Nancy Chapman	23	\$1,111
11203	Mr. Luis Diaz	17	\$1,002
11215	Mrs. Ana Perry	17	\$1,336
11078	Ms. Gina Martin	16	\$991
11211	Mrs. Samantha Russell	16	\$948
Total		1,272	\$615,329

20202022

Top Customer (by Revenue):

Mr. Maurice Shan

Orders:

6

Revenue:

\$12,408



Among customers in skilled manual roles in 2022, Ruben Suarez drove the most revenue at \$4,683

Analyzing Total Orders

CategoryName ×

Accessories

SubcategoryName ×

Tires and Tubes

ProductName ×

Patch Kit/8 Patches

ProductCost ×

\$0.8565

