



SALES DASHBOARD & PRODUCT DETAILS

1.13M

Sum of Units Sold

16.89M

Sum of Profit

9.21M

Sum of Discounts

118.73M

Sum of Sales

PRODUCT

- ☐ Amarilla
- ☐ Carretera
- ☐ Montana
- ☐ Paseo
- ☐ Velo

SEGMENT

- ☐ Channel Partners
- ☐ Enterprise
- ☐ Government
- ☐ Midmarket
- ☐ Small Business

COUNTRY

- ☐ Canada
- ☐ France
- ☐ Germany
- ☐ Mexico
- ☐ United States of America

Product	Sum of Profit	Sum of Units Sold
Paseo	4,797,437.95	338,239.50
VTT	3,034,608.02	168,783.00
Velo	2,305,992.47	162,424.50
Amarilla	2,814,104.06	155,315.00
Montana	2,114,754.88	154,198.00
Carretera	1,826,804.89	146,846.00
Total	16,893,702.26	1,125,806.00


DATE

Date

9/1/2013



12/1/2014

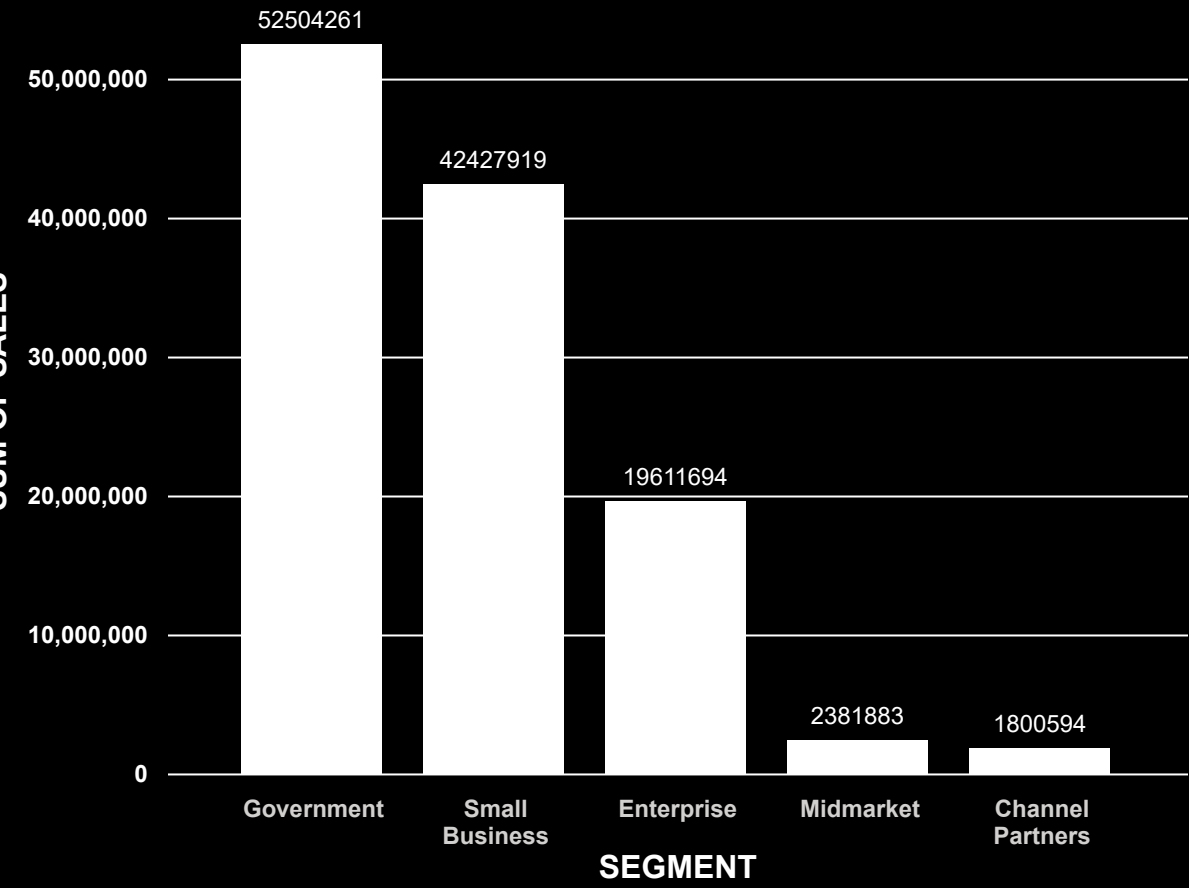


Ask a question about your data

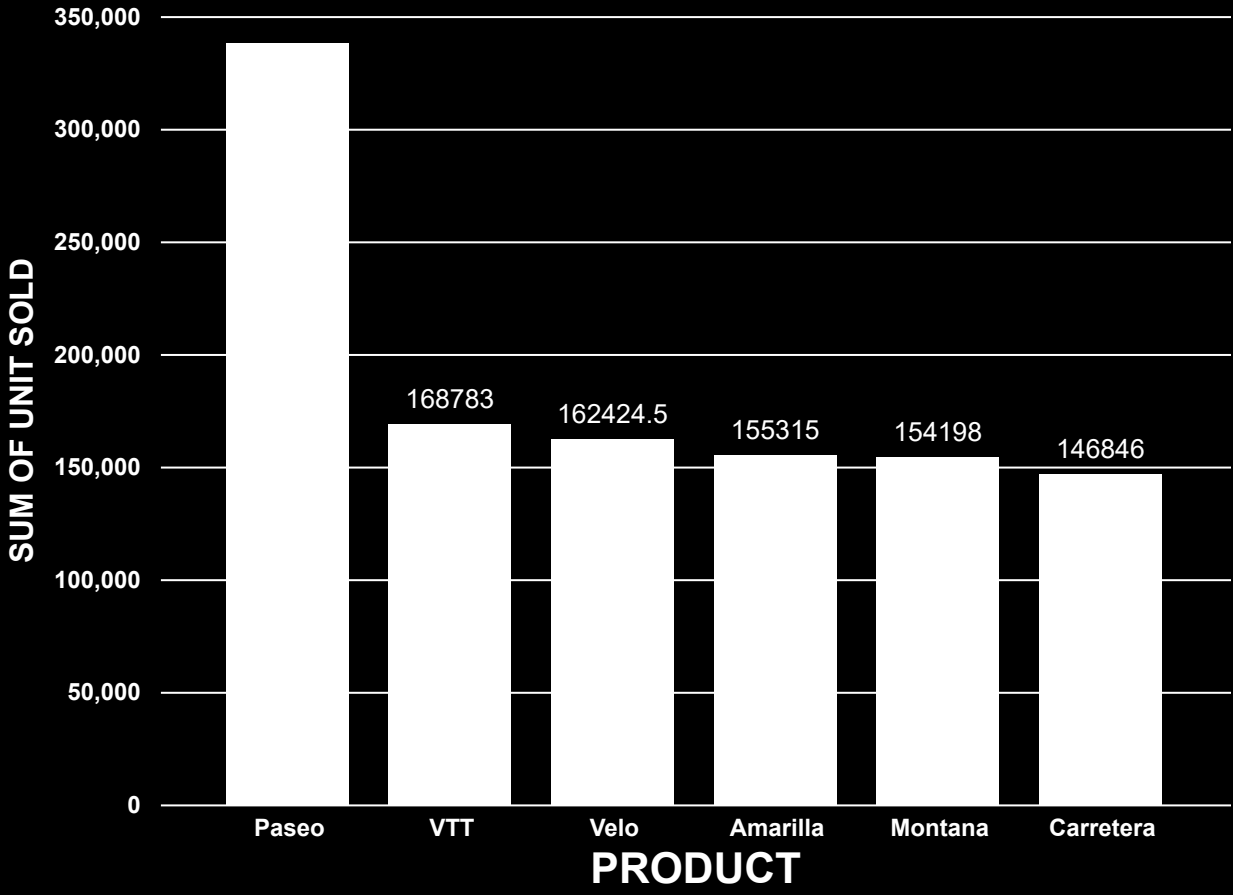
Try one of these to get started

count products

Sales by Segment



Sum of Units Sold by Product



Map and filled map visuals aren't enabled for your org. Contact your tenant admin to fix this. [See details](#)