



Overall



Vehicle Type



Revenue



Cancellation



Ratings

Date

01-07-2024

31-07-2024

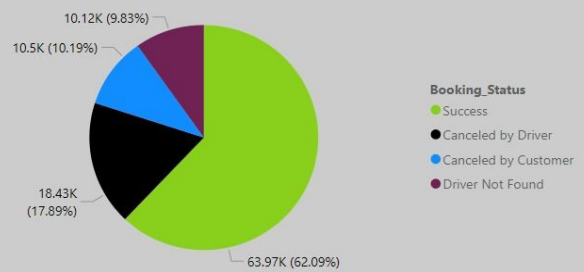
Total Bookings

103024

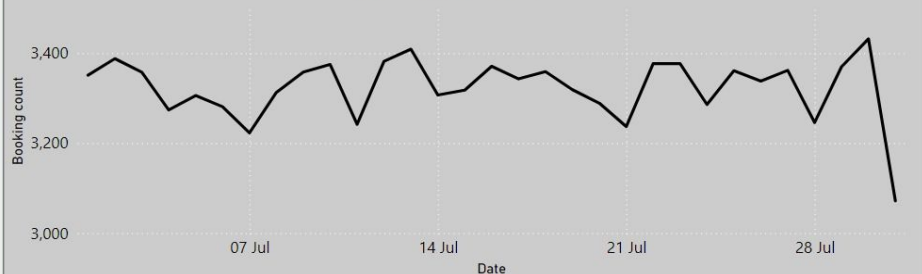
Total Booking Value

35M

Booking Status Breakdown



Ride Volume Over Time





Overall



Vehicle Type



Revenue



Cancellation



Ratings

01-07-2024

31-07-2024

Vehicle Type	Total Booking Value	Success Booking Value	Avg. Distance Travelled	Total Distance Travelled
Prime Sedan	8.30M	5.22M	25.01	235K
Prime SUV	7.93M	4.88M	24.88	224K
Prime Plus	8.05M	5.02M	25.03	227K
Mini	7.99M	4.89M	24.98	226K
Auto	8.09M	5.05M	10.04	92K
Bike	7.99M	4.97M	24.93	228K
E-Bike	8.18M	5.05M	25.15	231K



Overall

Vehical type

Revenue

Cancellation

Ratings



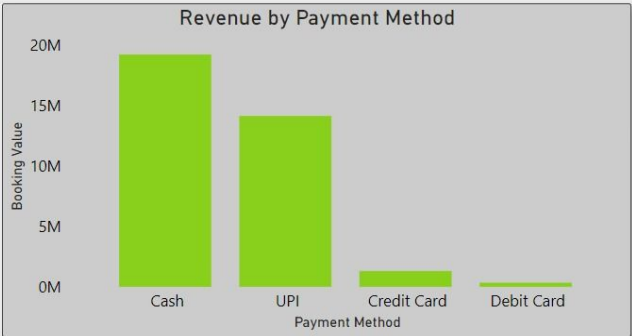
Overall

Vehicle Type

Revenue

Cancellation

Ratings

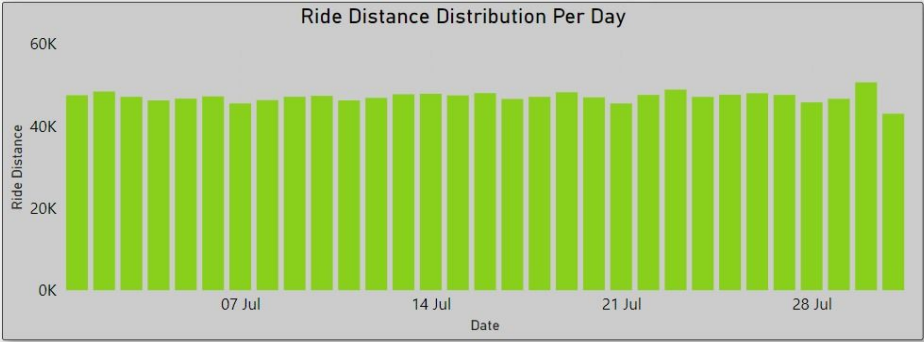


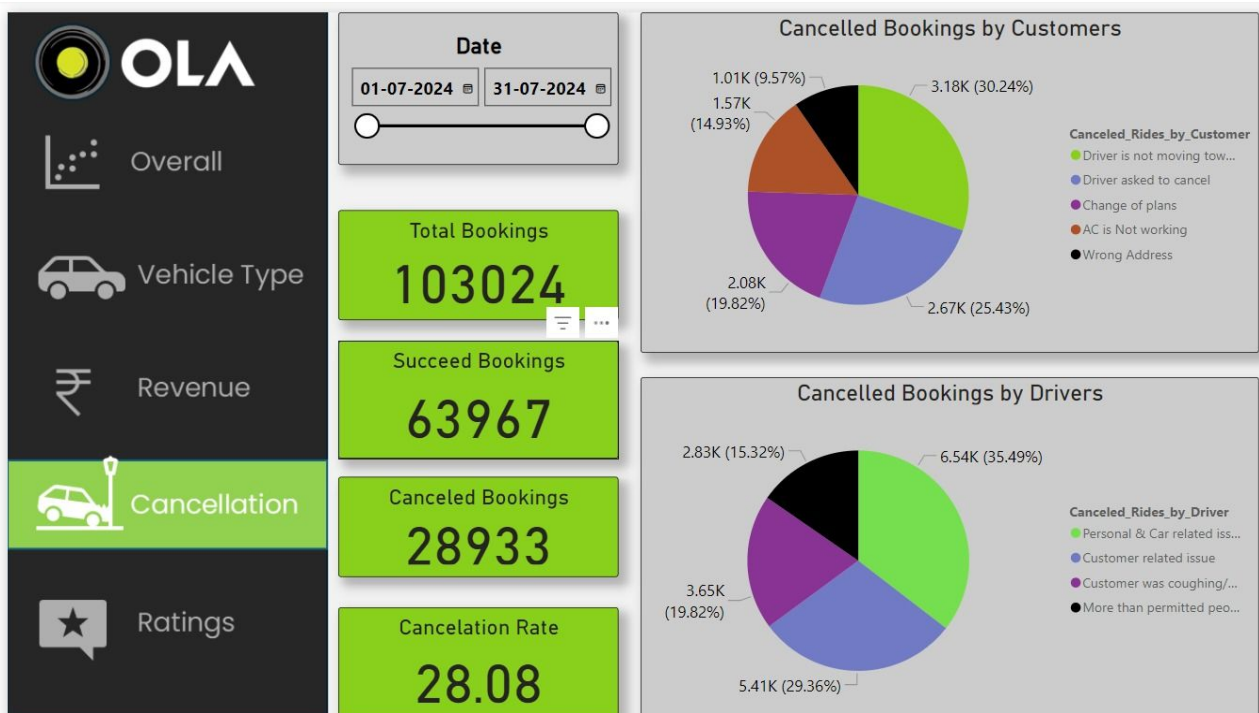
Date

01-07-202431-07-2024

Top 5 Customers by Total Booking Value

Customer ID	Sum of Booking Value
CID308763	6281
CID353074	6110
CID734557	6177
CID785112	8025
CID836942	6019
Total	32612







Overall



Vehicle Type



Revenue



Cancellation



Ratings

Date

01-07-2024

31-07-2024

### Driver Ratings

Prime Sedan	Prime SUV	Prime Plus	Mini	Auto	Bike	E-Bike
4.00	4.00	4.01	4.00	4.00	3.99	3.99

### Customer Ratings

Prime Sedan	Prime SUV	Prime Plus	Mini	Auto	Bike	E-Bike
3.99	4.01	4.00	3.99	4.00	3.98	4.01