


**HR Analytics
Dashboard**

**HR Analytics Attrition
by Travel**

HR Analytics Q&A





HR Analytics Dashboard

Department

Human Resources

Research & Development

Sales

1470

Employee Count

237

Sum of Attritin Cou...

16.12%

Attrition Rate

37

Average of Age

6.50K

Average of Salary

7

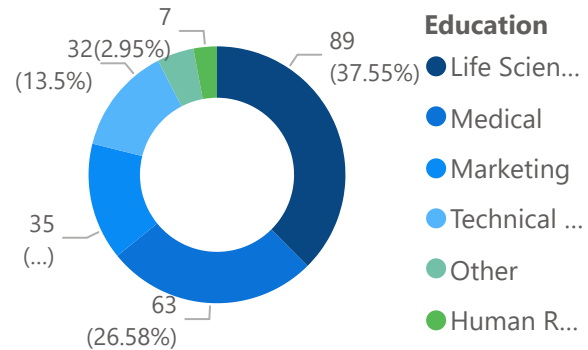
Average Years

Attrition by Gender

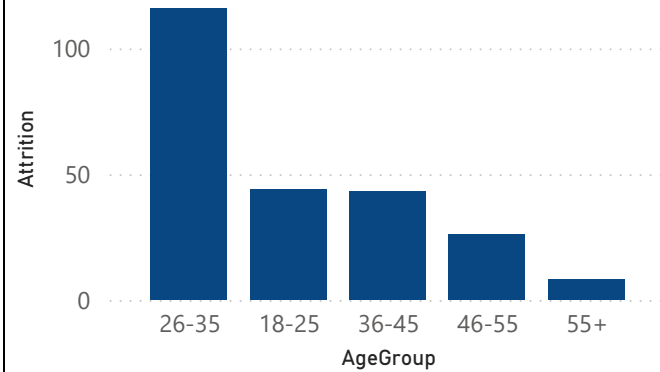
Male

Female

Attrition by Education

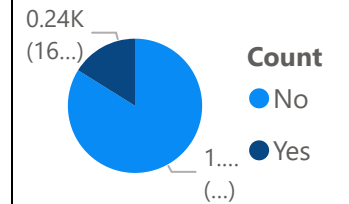


Attrition by AgeGroup

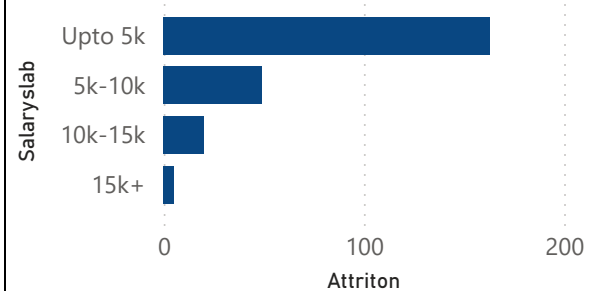


JobRole	1	2	3	4	Total
Laboratory Technician	20	8	21	13	62
Sales Executive	16	9	18	14	57
Research Scientist	13	10	15	9	47
Sales Representative	7	10	9	7	33
Human Resources	5	2	3	2	12
Manufacturing Director	2	2	4	2	10
Healthcare Representative	2	2	1	4	9
Manager	1	2	1	1	5
Research Director	0	1	1	0	2
Total	66	46	73	52	237

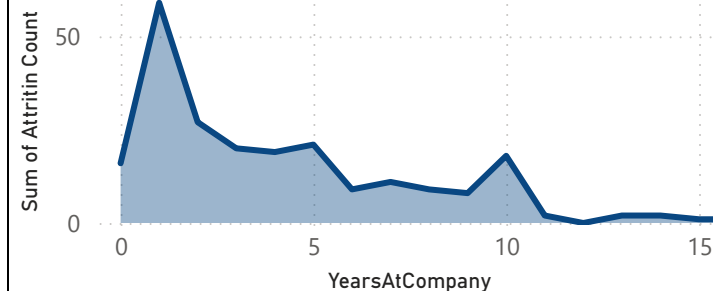
Attrition by Count



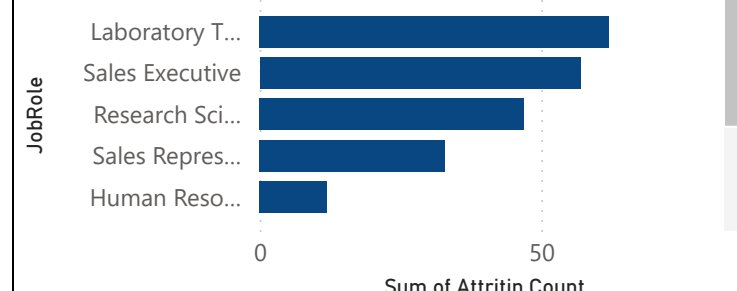
Attrition by Salaryslab



Sum of Attritin Count by YearsAtCompany



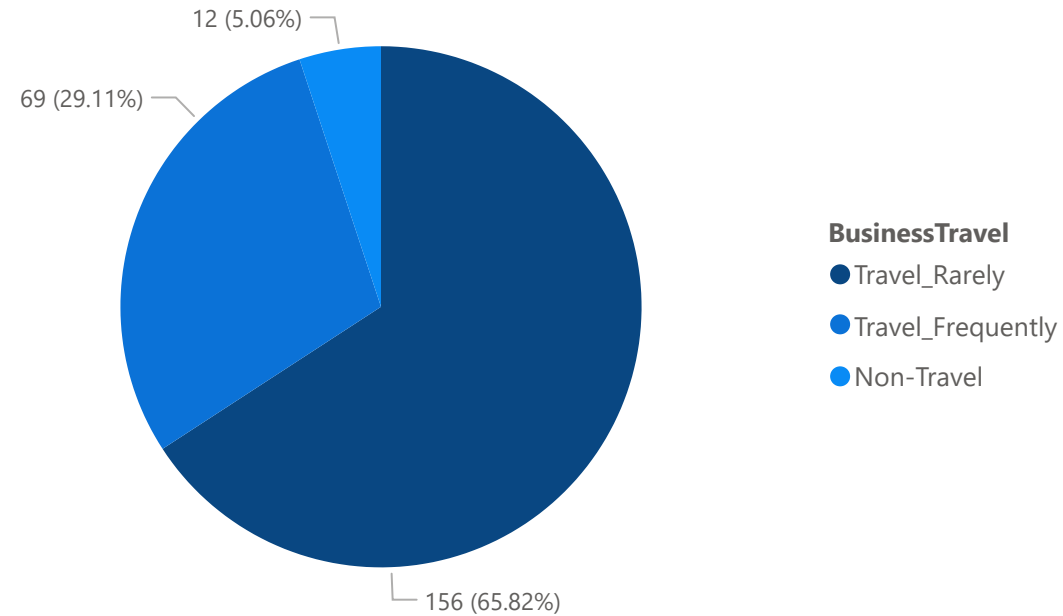
Sum of Attritin Count by JobRole





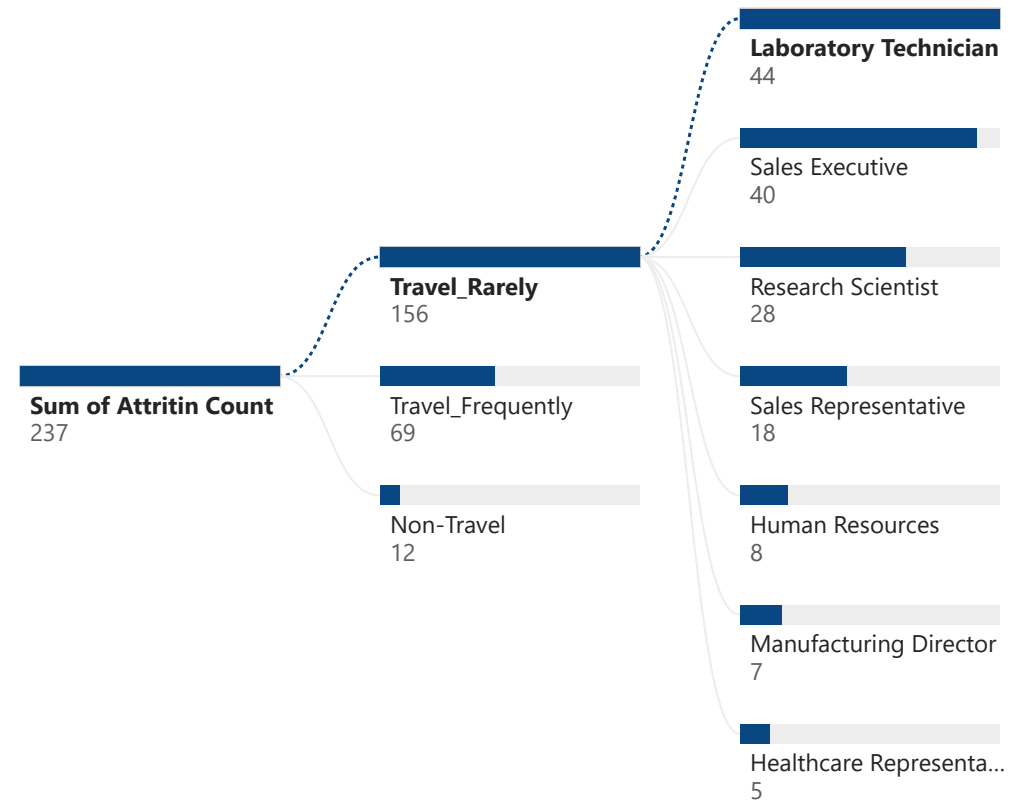
HR Analytics Attrition by Travel

Sum of Attritin Count by BusinessTravel



BusinessTravel x
Travel_Rarely

JobRole x





HR Analytics Q&A



Top 5 Job role by attrition rate



Showing results for *Top 5 HR analytics job role of HR analytics by attrition rate of those HR analytics*



JobRole

Sales Representative

Laboratory Technician

Human Resources

Sales Executive

Research Scientist

0%

10%

20%

30%

40%

Attrition Rate

