

Years

2019

2020

Years

QTR 1

QTR 2

QTR 3

QTR 4

Years

Store 1

Store 2

Store 3

Total Revenue

127.41M

Avg Revenue

39.04K

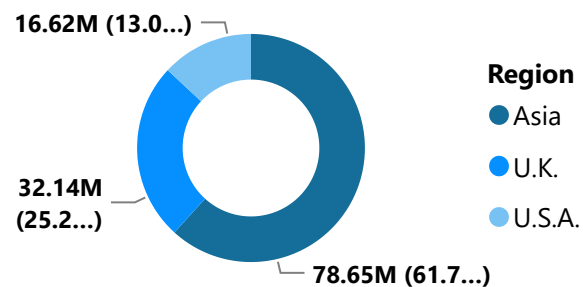
Total Countries

3264

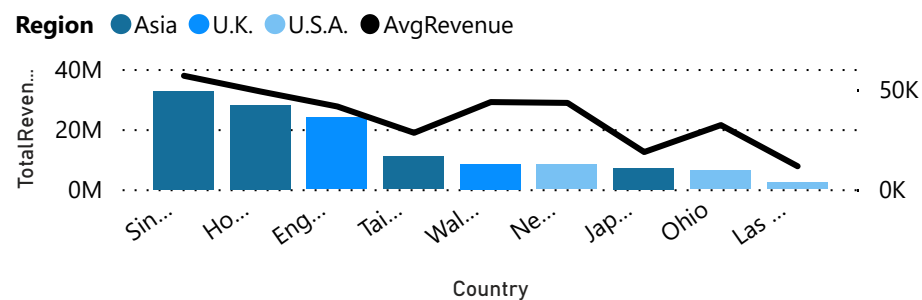
Total Transactions

3264

TotalRevenue by Region



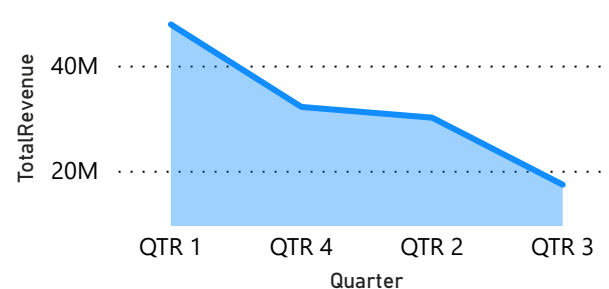
TotalRevenue and AvgRevenue by Country and Region



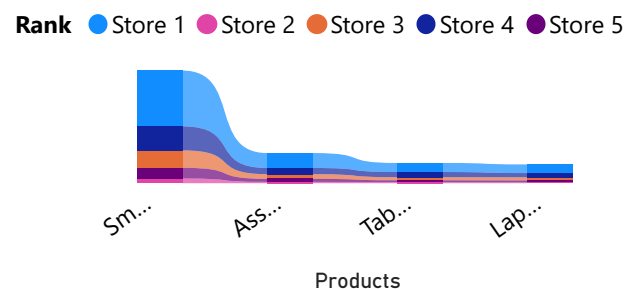
TotalRevenue by Store



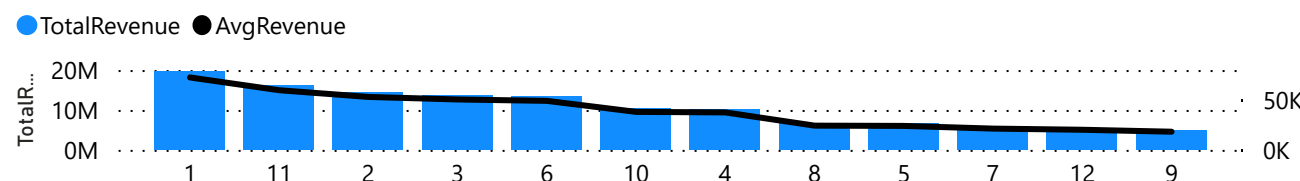
TotalRevenue by Quarter



TotalRevenue by Products and Rank



TotalRevenue and AvgRevenue by Month



Sales Reps	TotalTransaction	TotalRevenue
Aaron C.	192	21,63,330.71
Andrew T.	192	2,09,20,686.97
Bryan K.	192	82,73,187.89
Claire P.	192	69,30,946.28
Dennis C.	192	86,49,488.06
Edson L.	192	34,53,300.71
Emma J.	192	22,00,990.77
George C.	192	61,47,842.04
Jansen B.	192	1,37,43,773.06
Jason W.	192	83,13,976.45
Louis N.	192	1,90,08,610.84
Michelle L.	192	33,84,749.78
Simon W.	192	31,12,132.04
Total	3264	12,74,14,058.93