

# MOCK SALES DASHBOARD

01-01-2019

20-04-2019

Product ID

All

Product Name

All

EMP Name

All

Supervisor

All

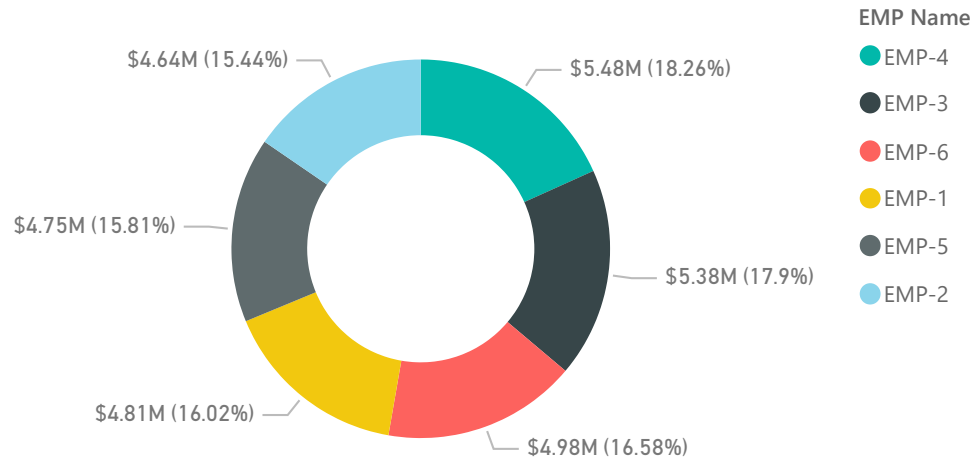
\$30.03M

Revenue

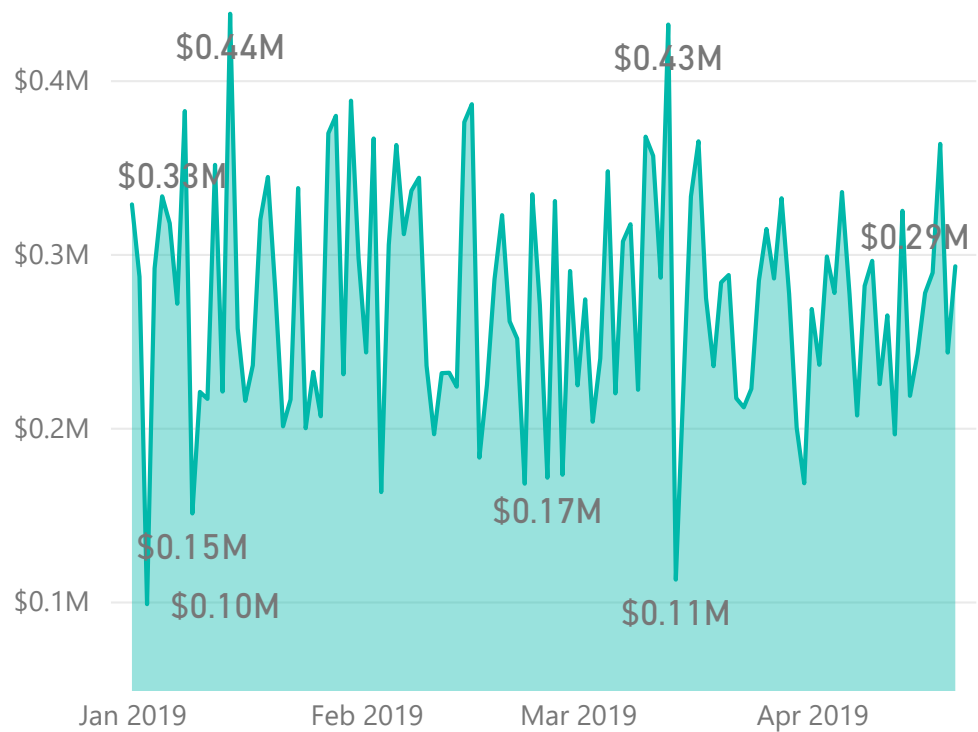
346K

Unit Sold

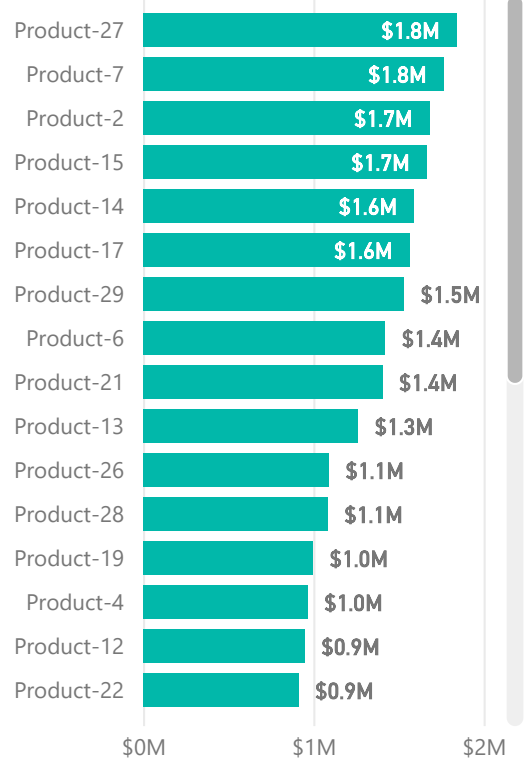
## Revenue by Supervisor and EMP Name



## Revenue by Date



## Revenue by Product



## Count of Price per unit by Product ID

# MOCK SALES DASHBOARD

01-01-2019

20-04-2019

Product ID

All

Product Name

All

EMP Name

All

Supervisor

All

Date	EMP ID	Supervisor	EMP Name	Product ID	Unit Sold	Revenue
11-03-2019	10013	Supervisor-3	EMP-13	P10007	545	\$79,025
21-02-2019	10007	Supervisor-2	EMP-7	P10021	530	\$74,730
19-01-2019	10004	Supervisor-1	EMP-4	P10027	530	\$73,670
01-02-2019	10019	Supervisor-4	EMP-19	P10015	566	\$69,052
21-02-2019	10007	Supervisor-2	EMP-7	P10029	535	\$69,015
21-03-2019	10001	Supervisor-1	EMP-1	P10029	531	\$68,499
01-01-2019	10019	Supervisor-4	EMP-19	P10007	463	\$67,135
12-01-2019	10005	Supervisor-1	EMP-5	P10021	471	\$66,411
08-01-2019	10006	Supervisor-1	EMP-6	P10007	457	\$66,265
01-04-2019	10005	Supervisor-1	EMP-5	P10006	574	\$64,862
10-02-2019	10011	Supervisor-3	EMP-11	P10021	455	\$64,155
24-03-2019	10018	Supervisor-4	EMP-18	P10027	458	\$63,662
Total					1122881	\$9,66,21,081

## Count of Price per unit by Product ID

P10001 30

P10002 30

P10003 30