



SALES DASHBOARD

SUPERMARKET SHOP

SALE TYPE

All

PAYMENT MODE

All



LeaneXcel
Solutions

YEAR

☐ 2021

☒ 2022

TOTAL SALES

24K



TOTAL PROFIT

4555



PROFIT %

24%



TOP
PRODUCT

15 Ft

3K



TOP
CATEGORY

9K



MONTH

☒ Jan

☐ Feb

☐ Mar

☐ Apr

☐ May

☐ Jun

☐ Jul

☐ Aug

☐ Sep

☐ Oct

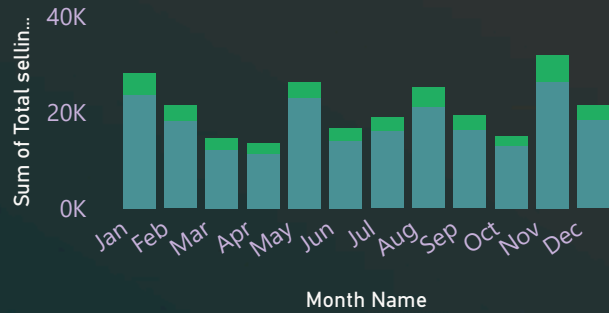
☐ Nov

☐ Dec



MONTHLY

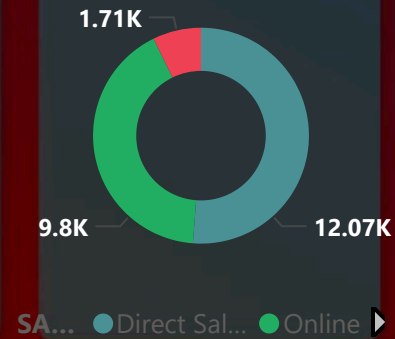
Sum of Total selling value Profit



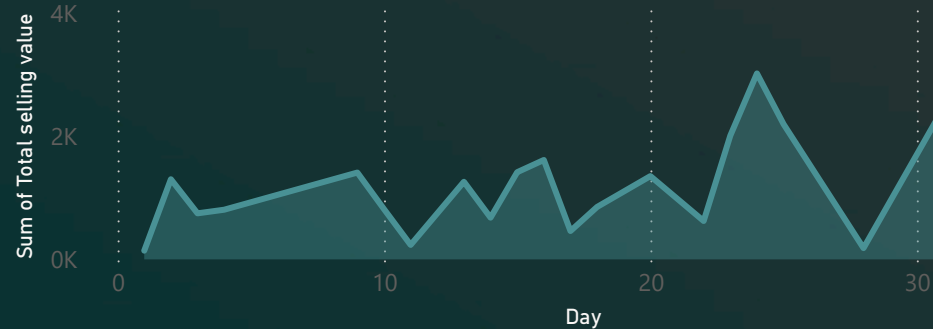
PRODUCT



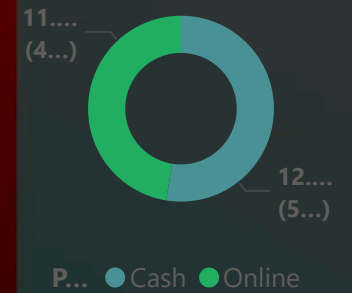
SALES TYPE



DAILY



PAYMENT MODE



CATEGORY

