



AtliQ Technologies

2386

Total Working Days

4064

Present Days

Months

All

170.33%

Presence %

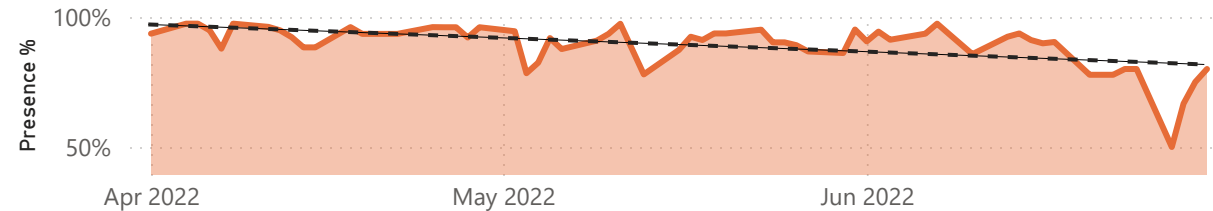
11.15%

WFH %

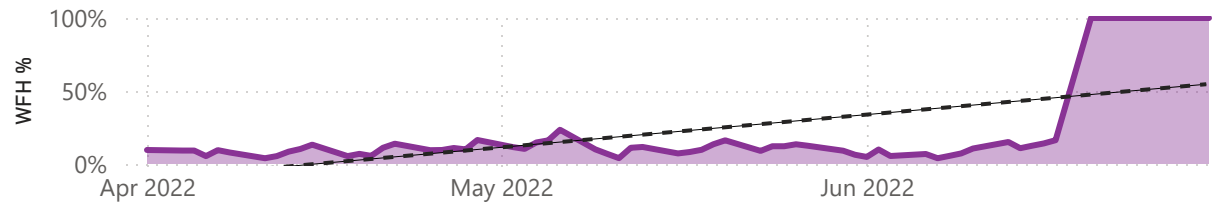
1.18%

SL %

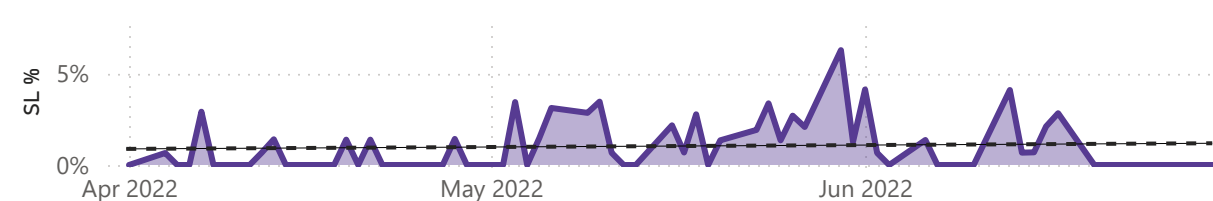
% of Present over Time



% of WFH over Time



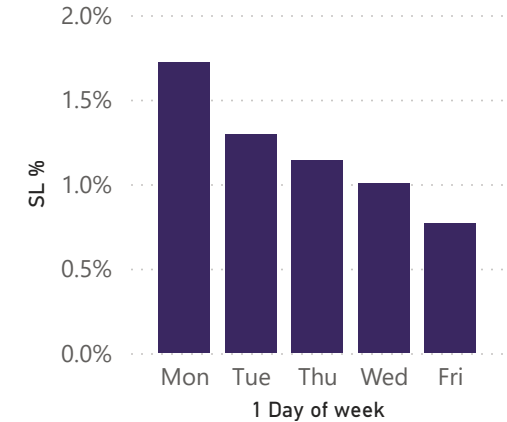
% of SL over Time



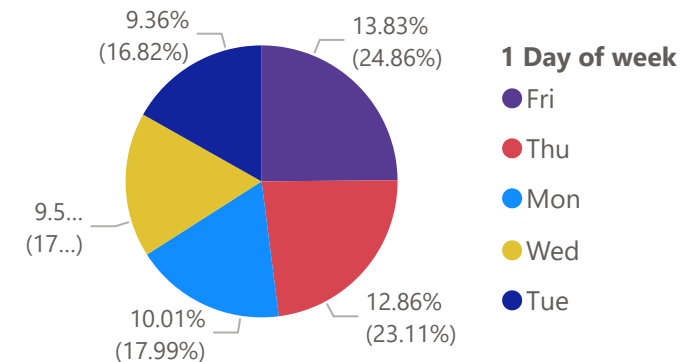
HR Analytics DASHBOARD

Name.1	Presence %	SL %	WFH %
Aditya Walls	200.00%	0.00%	7.14%
Adriel Pace	177.42%	0.00%	5.45%
Adyson Moyer	177.42%	0.00%	10.91%
Alexander Davenport	157.14%	0.00%	100.00%
Alyson Huber	260.00%	0.00%	0.00%
Ana Little	140.00%	2.38%	0.00%
Andrew Cummings	166.67%	0.00%	40.00%
April Ayers	174.19%	1.85%	0.00%
Athena Rios	192.86%	0.00%	7.41%
Ayanna Atkins	106.45%	18.18%	9.09%
Bo Cordova	142.11%	1.85%	33.33%
Total	170.33%	1.18%	11.15%

% of SL by Days



% of WFH by Days



% of Presence by Days

