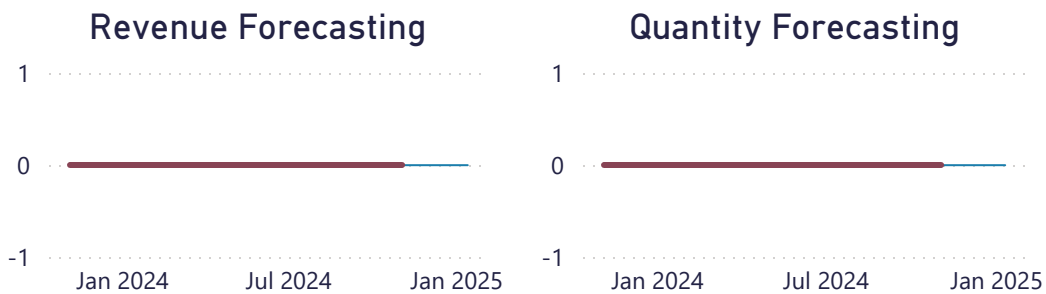
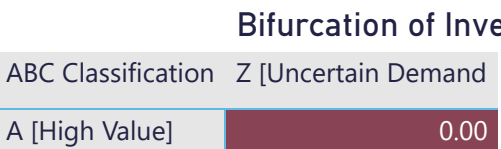
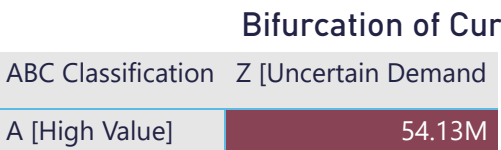
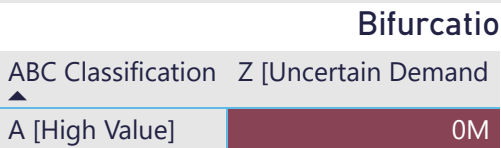


# Dynamic Inventory Analysis



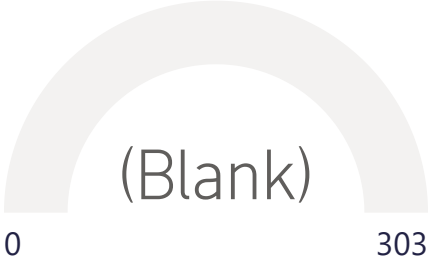
## ABC and XYZ Analysis



## KPIs



## Stock Reorder



## Select for Analysis

SKU Name

All

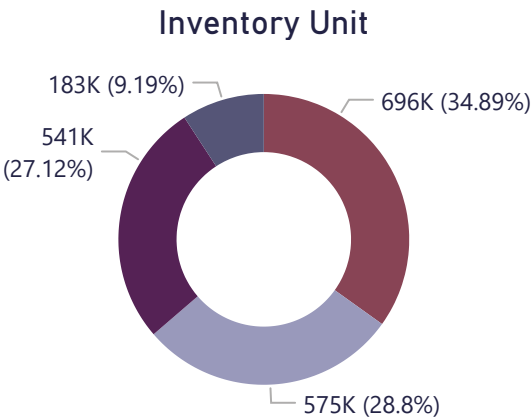
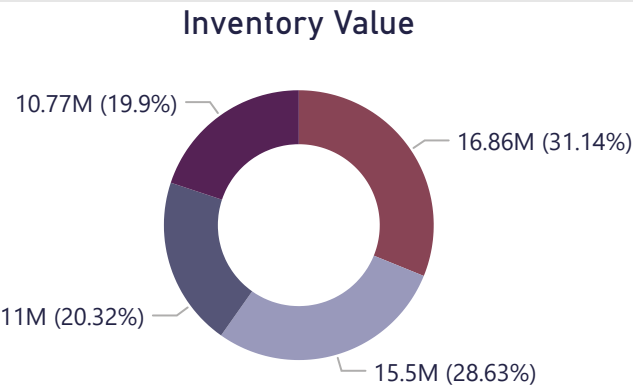
ABC Classification

All

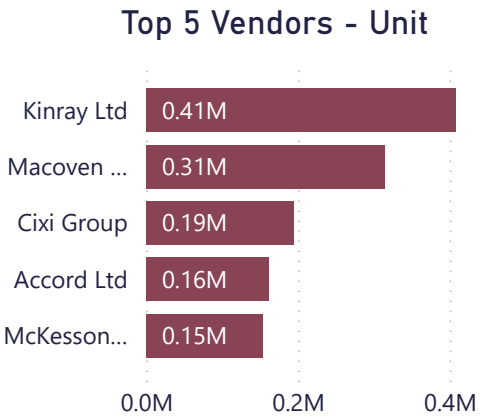
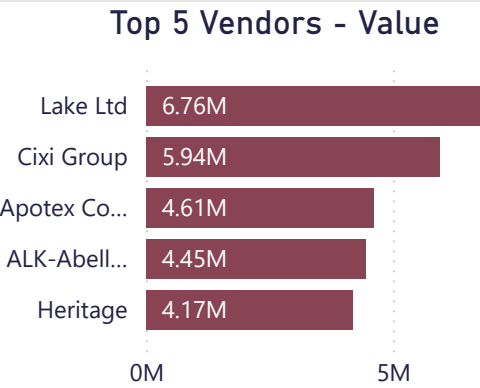
XYZ Classification

All

## Warehouse Position



## Vendor Analysis



# Pareto Analysis in Inventory Management

ABC Classification 

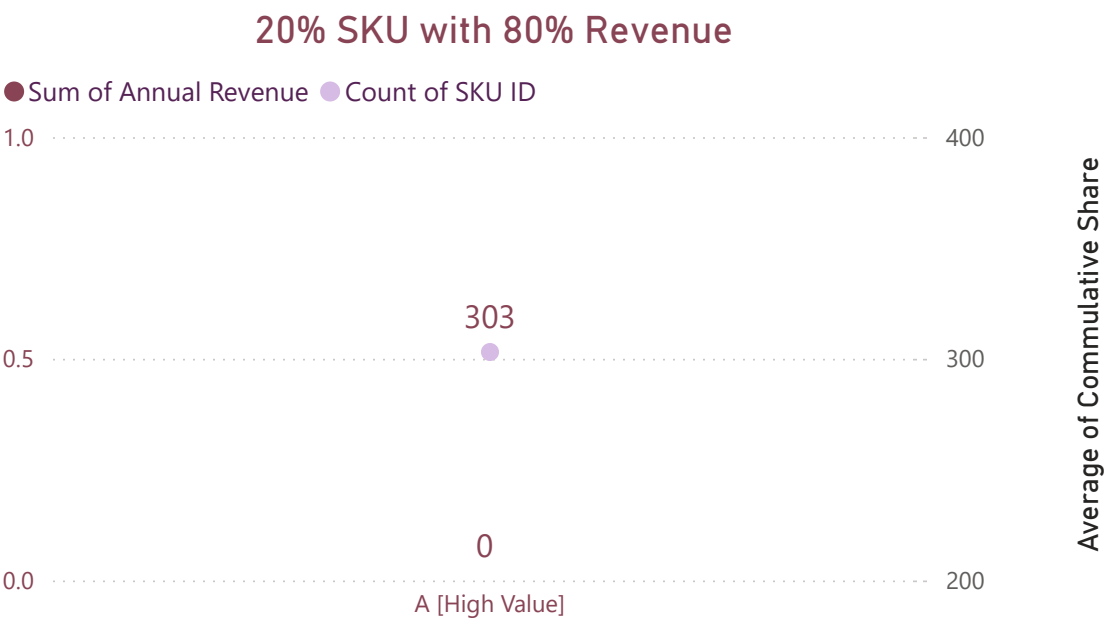
▼

All▼

XYZ Classification 

▼

All▼



## ABC & XYZ Analysis

Details of Inventory									
SKU ID	Current Inventory Quantity	Re order point	Safety Stock	Stock Status	Average Lead Time (days)	Annual Revenue	Annual Revenue Share %	XYZ Classification	ABC Classification
1009AA	7,210.00	0.00	0.00	In Stock	30	0	NaN	Z [Uncertain Demand	A [High Value]
1077CA	46,516.00	0.00	0.00	In Stock	45	0	NaN	Z [Uncertain Demand	A [High Value]
1083AA	48,210.00	0.00	0.00	In Stock	45	0	NaN	Z [Uncertain Demand	A [High Value]
1116CA	33,398.00	0.00	0.00	In Stock	90	0	NaN	Z [Uncertain Demand	A [High Value]
1126CA	39,270.00	0.00	0.00	In Stock	45	0	NaN	Z [Uncertain Demand	A [High Value]
1130AA	13,622.00	0.00	0.00	In Stock	90	0	NaN	Z [Uncertain Demand	A [High Value]
1145BA	1,816.00	0.00	0.00	In Stock	45	0	NaN	Z [Uncertain Demand	A [High Value]
1161AA	197.00	0.00	0.00	In Stock	90	0	NaN	Z [Uncertain Demand	A [High Value]
1163CA	2,161.00	0.00	0.00	In Stock	90	0	NaN	Z [Uncertain Demand	A [High Value]
1193BA	2,957.00	0.00	0.00	In Stock	90	0	NaN	Z [Uncertain Demand	A [High Value]