



# Credit Card Transection Report

Q4

Q3

Q2

Q1

Week\_Start\_Date

All

Revenue

55.3M

Total Interest

7.8M

Trans\_Amount

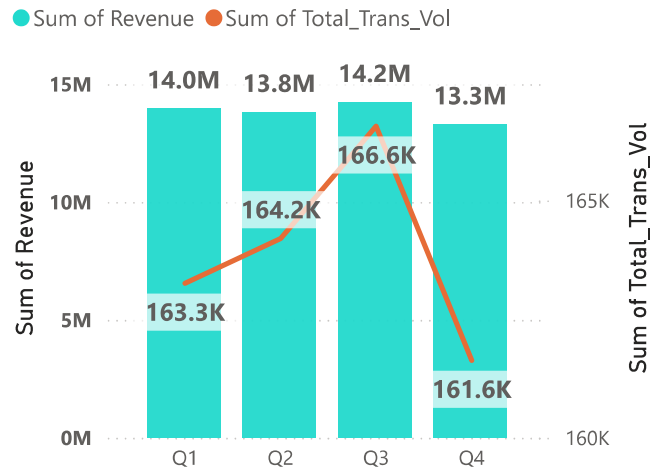
44.5M

Trans\_Count

655.7K

Card_Category	Sum of Revenue	Sum of Total_Trans_Amt	Sum of Interest_Earned
Platinum	1135608	953314	161629
Gold	2454072	2024078	373784
Silver	5586332	4586746	812081
Blue	46139398	36957875	6495888
Total	55315410	44522013	7843382

QTR Revenue and Total trans count



F

M

Silver

Blue

Gold

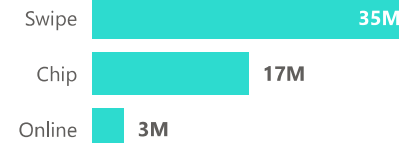
Platinum

Medium

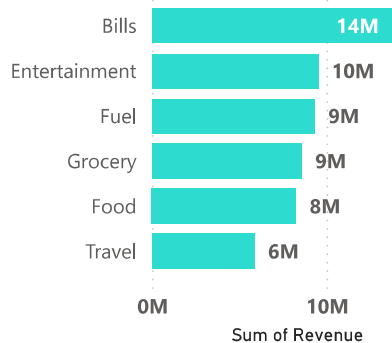
Low

High

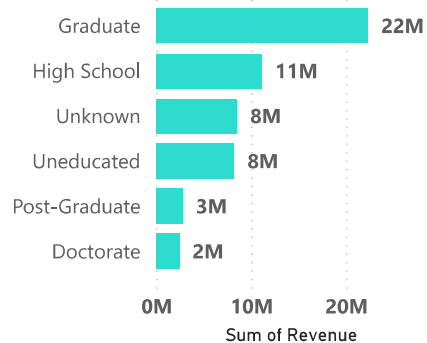
Revenue by Expenditure Type



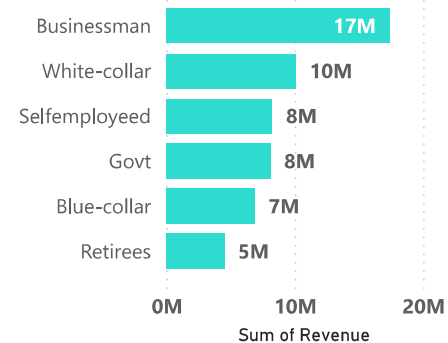
Revenue by Expenditure Type



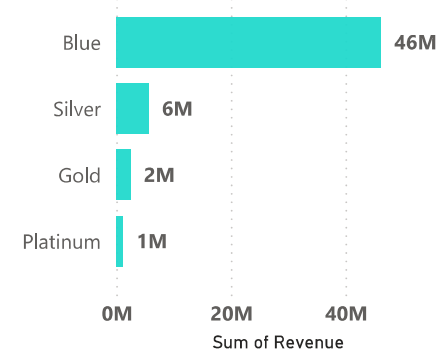
Revenue by Expenditure Type



Revenue by Expenditure Type



Revenue by Card Category



# Credit Card Customer Report

Q4

Q3

Q2

Q1

Week\_Start\_Date

All

Revenue

55M

Total Interest

8M

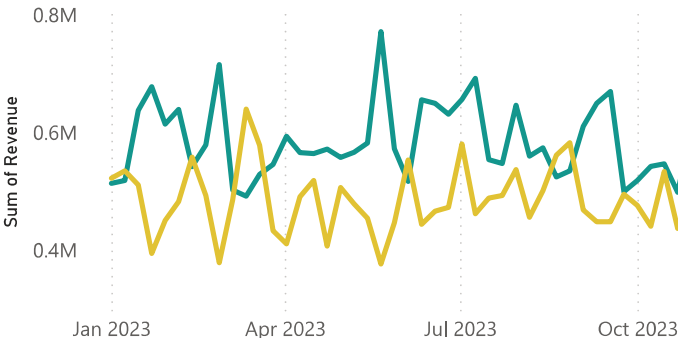
Income

576M


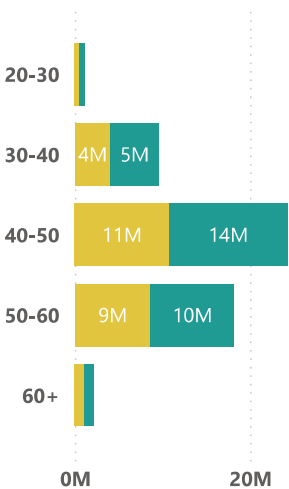
CSS

3.19

Revenue by Week



Revenue by Age Group



Silver

Blue

Gold

Platinum

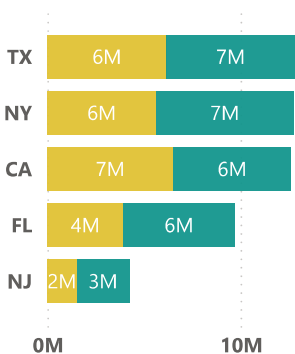
Swipe

Online

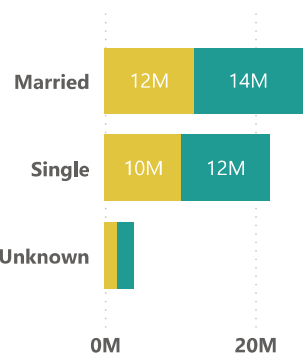
Chip

Customer_Job	Sum of Revenue	Sum of Interest_Earned	Sum of Income
Retirees	4535184	630359	48675030
Blue-collar	6904279	952801	72262158
Govt	8111701	1160016	88773989
Selfemployed	8261758	1119742	75313288
White-collar	10114656	1441074	103930055
Businessman	17387832	2539390	186959919
Total	55315410	7843382	575914439

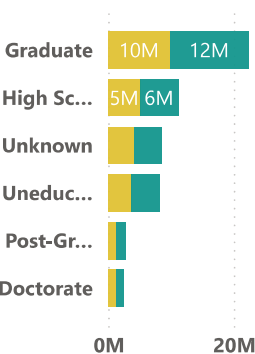
Top 5 States



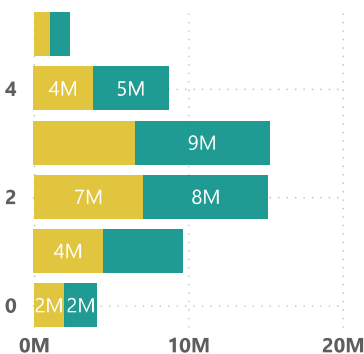
Revenue by Marital Status



Revenue by Education



Revenue by Dependent



Revenue by Income Group

