

Pizza Delivery Dashboard

\$8,17,860
Revenue

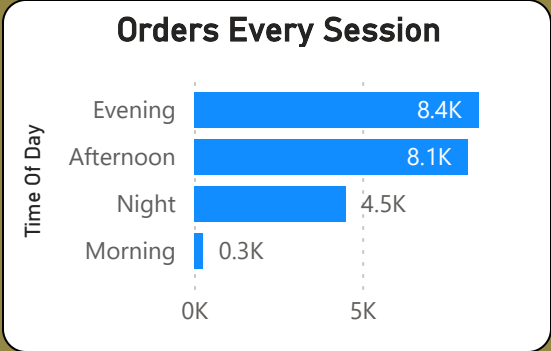
21350
Total Orders

49574
Pizza Sold

32
Pizza Types

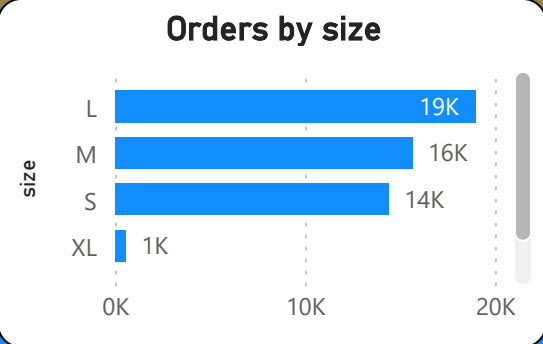
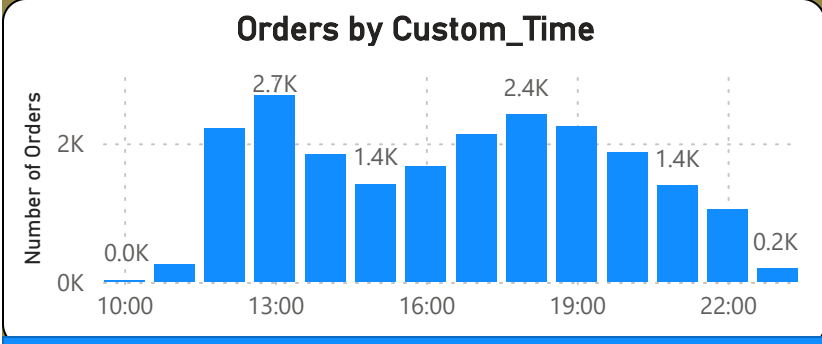
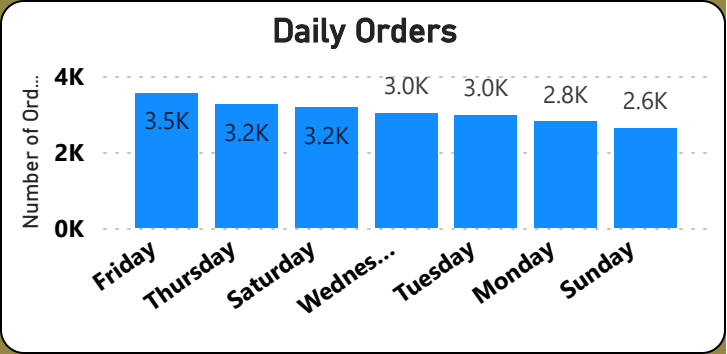
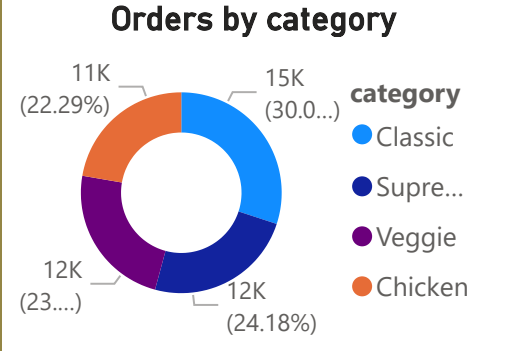
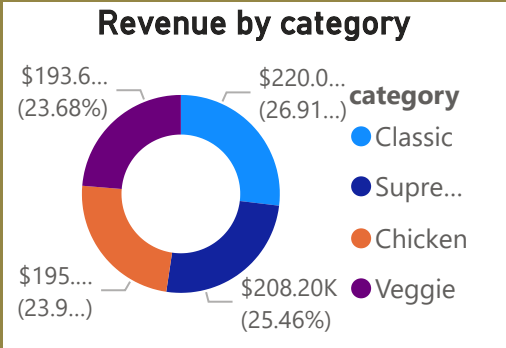
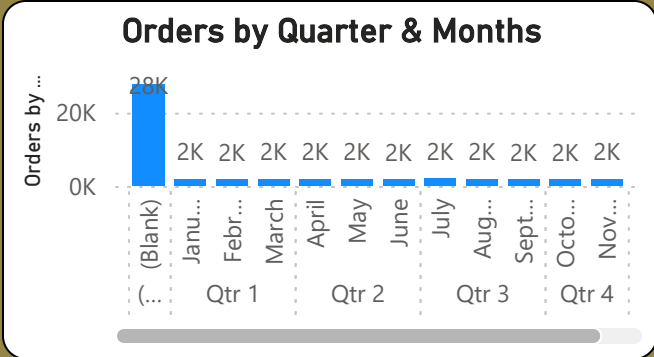
Name of Week

Select all



Hourly Orders

Name of Week	10:00:00	11:00:00	12:00:00	13:00:00	14:00:00	15:00:00	16:00:00	17:00:00	18:00:00	19:00:00	20:00:00	21:00:00	22:00:00	23:00:00	Total
Saturday		1	186	250	231	250	255	313	348	367	376	306	212	63	31
Sunday		2	195	234	242	233	227	301	338	302	233	181	126	10	26
Thursday	1	55	382	472	307	210	262	331	388	312	249	159	98	13	32
Tuesday	1	49	339	437	261	191	227	315	300	309	245	158	130	11	29
Wednesday		47	387	442	268	181	241	319	326	294	221	163	127	8	30
Total	2	259	2212	2686	1836	1411	1669	2130	2409	2238	1875	1393	1041	189	213



Bottom 5

name	Sum of Sales
The Brie Carre Pizza	\$11,588.50
The Green Garden Pizza	\$13,955.75
The Mediterranean Pizza	\$15,360.50
The Spinach Pesto Pizza	\$15,596.00
The Spinach Supreme Pizza	\$15,277.75
Total	\$71,778.50

Top 5

name	Sum of Sales
The Barbecue Chicken Pizza	\$42,768.00
The California Chicken Pizza	\$41,409.50
The Classic Deluxe Pizza	\$38,180.50
The Spicy Italian Pizza	\$34,831.20
Total	\$2,00,623.50