

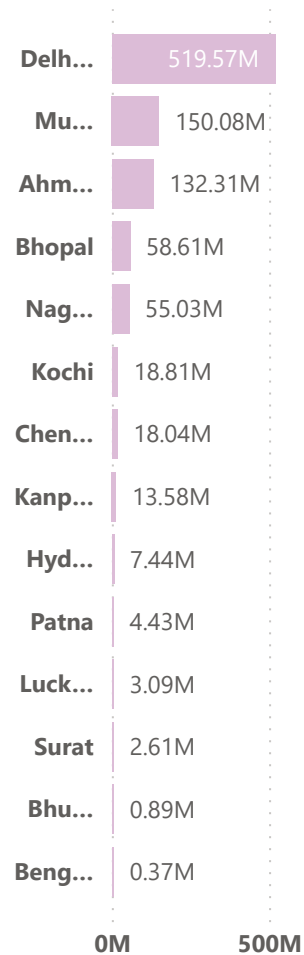
984.87M

Revenue

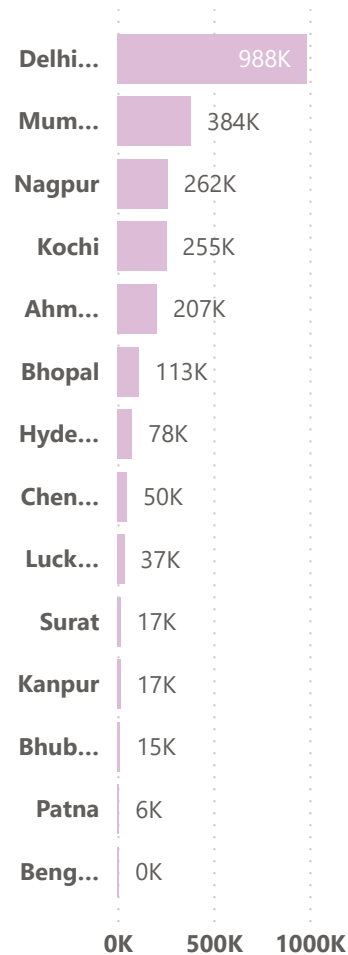
2M

Sales quantity

Revenue by Markets



Sales quantity by Markets



2017

2018

2019

2020

Jun
2017

Jul
2017

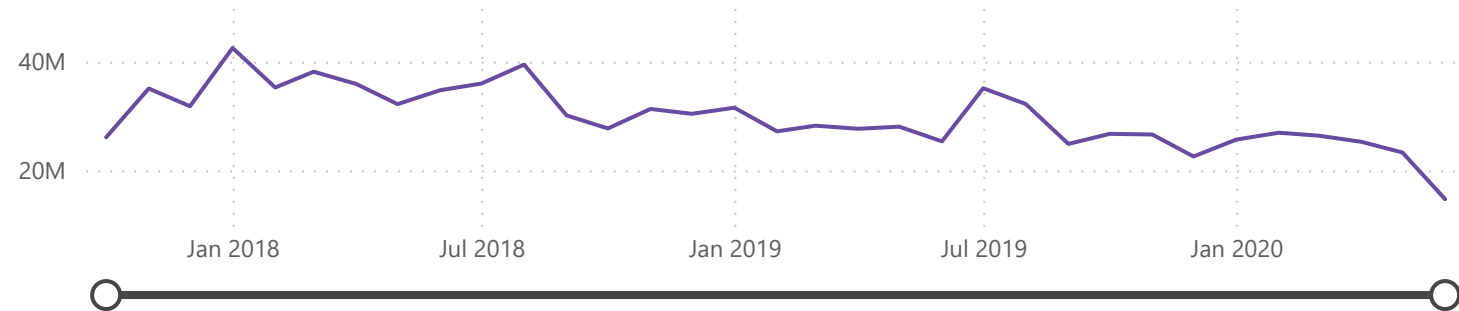
Aug
2017

Sep
2017

Oct
2017



Revenue Trend



Top customer by Revenue:

Electricalsara Stores

Top Market by Revenue:

Delhi NCR

Top 5 Products by Revenue

product_code	Revenue	Sum of sales_qty
Prod318	6,89,67,202.00	74195
Prod316	6,08,83,452.00	44477
Prod334	3,14,68,996.00	29221
Prod324	4,14,55,364.00	20878
Prod329	3,43,81,481.00	8485
Total	23,71,56,495.00	177256

Revenue by zone

