



Sales Analysis

Sales by Category

Technology	4.7M
Furniture	4.1M
Office Supplies	3.8M

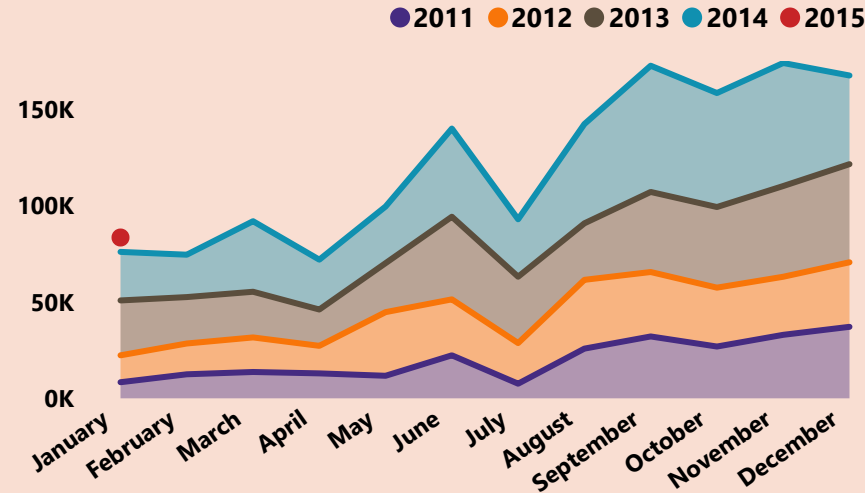
Sales by Sub-Category

Phones	1.7M
Copiers	1.5M
Chairs	1.5M
Bookcases	1.5M
Storage	1.1M

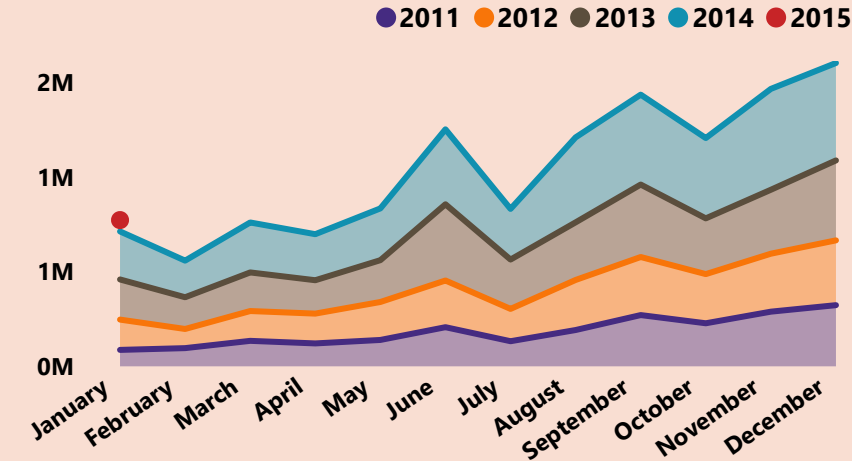
Sales by Ship Mode

Standard Class	7.6M
Second Class	2.6M
First Class	1.8M
Same Day	0.7M

Monthly Profit by Year



Monthly Sales by Year



REVENUE

1.5M

SALES

12.6M

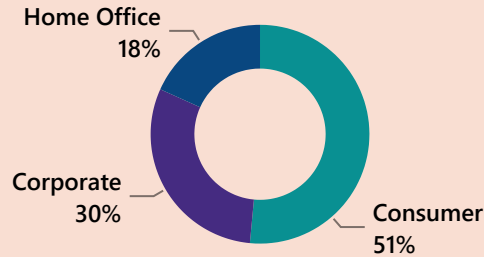
Quantity

178K

Region

All

Sales by Segment



Sales and Profit by States

