

FILTER PANE

Outlet Location ...
All

Outlet Size
All

Item Type
All

\$1.20M

Total Sales

8523

No of Items



\$141

AVG SALES



3.9

AVG RATING



OUTLET ESTABLISHMENT

\$250K

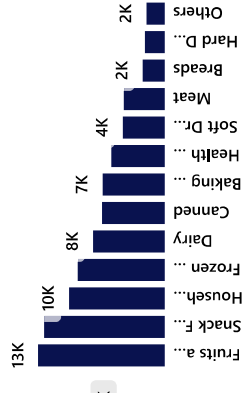
\$200K

\$150K

\$100K

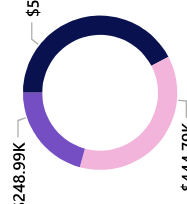
\$50K

Sum of Item Weight by Item Type



OUTLET SIZE

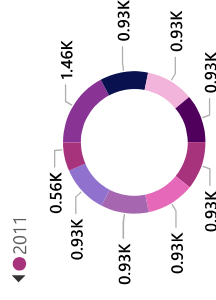
Medium Small High



OUTLET LOCATION



Count of Outlet Identifier by Outlet Establishment Year



OUTLET TYPE

Outlet Type	Total Sales	No of Items	Avg Sales	Avg Rating	Item Visibility
Grocery Store	\$151.94K	1083	\$140	4	113.57
Supermarket Type1	\$787.55K	5577	\$141	4	338.65
Supermarket Type2	\$131.48K	928	\$142	4	56.62
Supermarket Type3	\$130.71K	935	\$140	4	54.80

ITEM TYPE

Total Sales

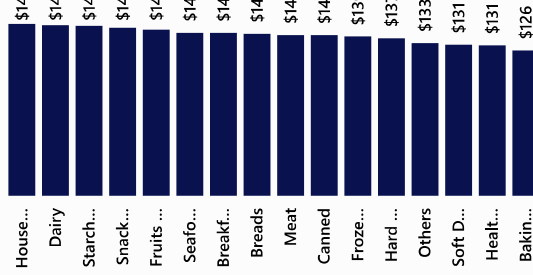
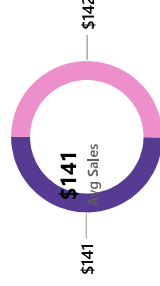
Avg Sales

No of Items

Avg Rating

Regular Low Fat

Regular Low Fat



FAT BY OUTLET

Low Fat Regular

