

Sales Report



Transaction Status

All

Region

All

Purchase Type

All

Country

All

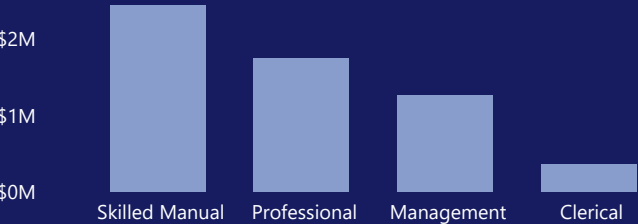
Total Sales
\$24,37,14,927

Total Ordered Quantity
53,719


Total Customer
98

Top Contributor
ADAM FLORES

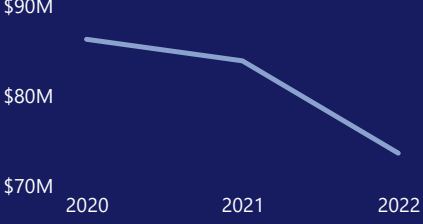
AnnualIncome by Occupation



Total Ordered by Category



Sales by Year

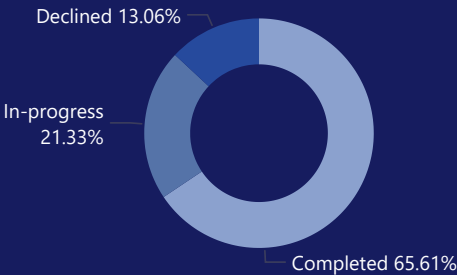


Product	TotalSales
Product 1	\$3,29,88,470
Product 7	\$2,36,57,782
Product 2	\$2,28,00,138
Product 11	\$2,16,43,668
Product 4	\$1,99,68,232
Total	\$12,10,58,290

Region	Country	2020	2021	2022	Total
Asia	China	\$99,51,615	\$99,10,127	\$67,33,706	\$2,65,95,448
	India	\$2,83,94,307	\$2,56,01,480	\$2,16,91,584	\$7,56,87,371
	Total	\$3,83,45,922	\$3,55,11,607	\$2,84,25,290	\$10,22,82,819
Australia		\$57,02,460	\$66,99,094	\$72,16,150	\$1,96,17,704
Europe	France	\$71,40,407	\$56,91,746	\$60,88,423	\$1,89,20,576
	Germany	\$78,77,283	\$72,36,163	\$89,94,117	\$2,41,07,563
	United Kingdom	\$61,36,349	\$76,30,621	\$52,73,600	\$1,90,40,570
	Total	\$2,11,54,039	\$2,05,58,530	\$2,03,56,140	\$6,20,68,709
North America	Canada	\$61,98,399	\$82,24,749	\$62,98,097	\$2,07,21,245
	United States	\$1,48,45,979	\$1,28,63,335	\$1,13,15,136	\$3,90,24,450
	Total	\$2,10,44,378	\$2,10,88,084	\$1,76,13,233	\$5,97,45,695
Total		\$8,62,46,799	\$8,38,57,315	\$7,36,10,813	\$24,37,14,927

SalesAmount by Transaction status

Transactio... Completed In-progress Declined



Time Basd Analytics



Current Year Total Sales

\$7,36,10,813

Last Year Total Sales

\$17,01,04,114

YOY%

-56.73%

Top Contributor

ADAM FLORES

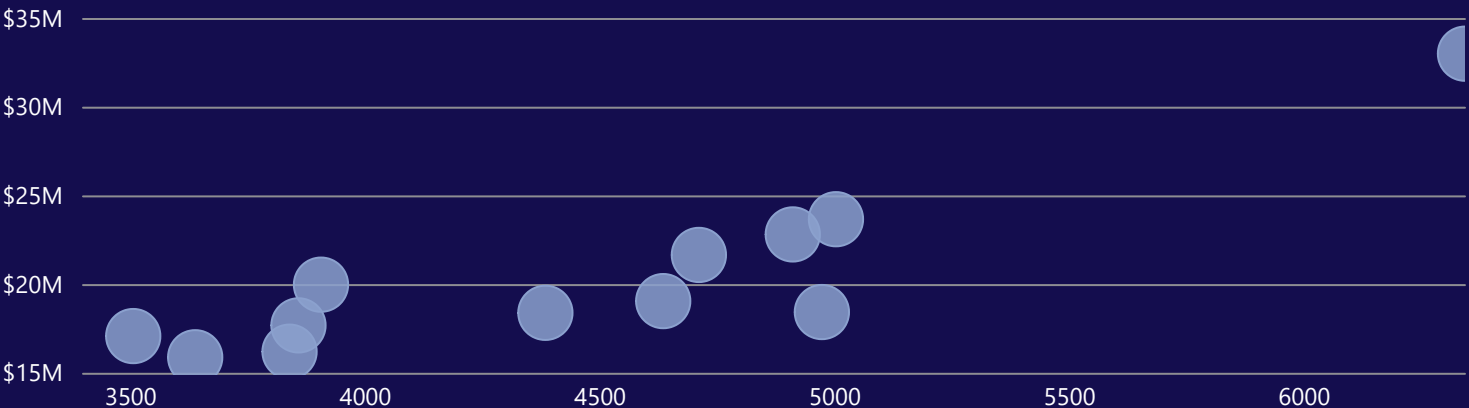
Current Year Total Ordered Quantity

53,719

Last Year Total Ordered Quantity

36,872

Orders Vs Sales



Year

All



Region

All



Country

All



		Category	ABX Rocks		Others		RNR Flips		XYD Nails	
Year	MaritalStatus	Occupation	Total_Qty	Total_Sales	Total_Qty	Total_Sales	Total_Qty	Total_Sales	Total_Qty	Total_Sales
2020	M	Clerical	537	\$35,10,657	327	\$18,02,146	264	\$16,66,909	642	\$26,27,898
		Management	27	\$98,631	254	\$10,05,837	435	\$17,73,619	544	\$34,44,572
		Professional	700	\$31,97,975	80	\$3,75,813	573	\$23,24,489	712	\$28,53,892
		Skilled Manual	2147	\$97,08,274	720	\$24,59,872	1316	\$53,38,977	1846	\$94,26,469
	S		2849	\$1,42,02,510	987	\$41,54,385	1725	\$72,48,743	2064	\$90,25,131
2021	M	Clerical	501	\$27,42,072	187	\$13,69,396	672	\$33,97,648	585	\$31,18,590
		Management	275	\$6,55,403	330	\$16,82,936	207	\$10,07,659	359	\$23,97,189
		Professional	525	\$27,53,208	397	\$17,32,052	117	\$5,50,448	841	\$28,63,750
		Skilled Manual	1232	\$60,54,153	851	\$28,76,665	1548	\$60,68,143	1986	\$97,71,858
	S	Clerical	225	\$10,19,433	23	\$23,529	285	\$14,89,855	474	\$24,79,291
		Management	322	\$14,76,939			49	\$3,87,933	195	\$6,46,358
		Professional	604	\$26,93,532	317	\$7,38,362	577	\$32,35,985	1073	\$43,85,209
		Skilled Manual	1578	\$82,91,144	379	\$20,45,235	777	\$31,90,574	632	\$27,12,766
2022	M		2556	\$1,19,63,774	1830	\$92,34,180	2500	\$86,02,998	2943	\$1,30,76,061



Years

- ☐ Select all
- ☐ 2020
- ☐ 2021
- ☐ 2022

Country

- ☐ Select all
- ☐ Australia
- ☐ Canada
- ☐ China
- ☐ France
- ☐ Germany
- ☐ India
- ☐ United Kingdom
- ☐ United States

Category

- ☐ Select all
- ☐ ABX Rocks
- ☐ Others
- ☐ RNR Flips
- ☐ XYD Nails

Sales All Countries

\$24,37,14,927

Sales Selected Countries

\$24,37,14,927

Sales Unselected Countries

\$0

Country	Sales YTD	Sales QTD	Country Sales % ▲
France	\$7,36,10,813	\$1,49,65,838	7.76%
United Kingdom	\$6,93,62,924	\$1,07,17,949	7.81%
Australia	\$7,23,79,434	\$1,37,34,459	8.05%
Canada	\$7,32,88,013	\$1,46,43,038	8.50%
Germany	\$7,19,05,994	\$1,32,61,019	9.89%
China	\$7,31,86,183	\$1,45,41,208	10.91%
United States	\$7,32,05,905	\$1,45,60,930	16.01%
India	\$7,25,60,219	\$1,39,15,244	31.06%
Total	\$7,36,10,813	\$1,49,65,838	100.00%


MoM% Sales



Country	Sales All Countries	Selected Country ▼	Unselected Countries	Sales QTD	Sales YTD
India	\$24,37,14,927	\$7,56,87,371	\$16,80,27,556	\$1,39,15,244	\$7,25,60,219
United States	\$24,37,14,927	\$3,90,24,450	\$20,46,90,477	\$1,45,60,930	\$7,32,05,905
China	\$24,37,14,927	\$2,65,95,448	\$21,71,19,479	\$1,45,41,208	\$7,31,86,183
Germany	\$24,37,14,927	\$2,41,07,563	\$21,96,07,364	\$1,32,61,019	\$7,19,05,994
Canada	\$24,37,14,927	\$2,07,21,245	\$22,29,93,682	\$1,46,43,038	\$7,32,88,013
Australia	\$24,37,14,927	\$1,96,17,704	\$22,40,97,223	\$1,37,34,459	\$7,23,79,434
United Kingdom	\$24,37,14,927	\$1,90,40,570	\$22,46,74,357	\$1,07,17,949	\$6,93,62,924
France	\$24,37,14,927	\$1,89,20,576	\$22,47,94,351	\$1,49,65,838	\$7,36,10,813
Total	\$24,37,14,927	\$24,37,14,927	\$0	\$1,49,65,838	\$7,36,10,813

Category	Sales QTD	Sales YTD	Category_Sales %
ABX Rocks	\$1,46,43,038	\$7,32,88,013	30.43%
Others	\$1,45,41,208	\$7,31,86,183	15.39%
RNR Flips	\$1,39,15,244	\$7,25,60,219	22.38%
XYD Nails	\$1,49,65,838	\$7,36,10,813	31.80%
Total	\$1,49,65,838	\$7,36,10,813	100.00%

Total Sales by Year and Country



Sales Amount by Country

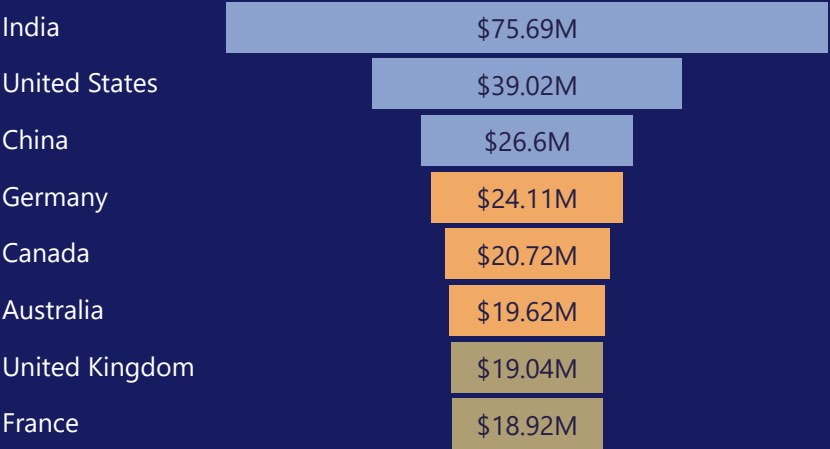


Show Category Sales

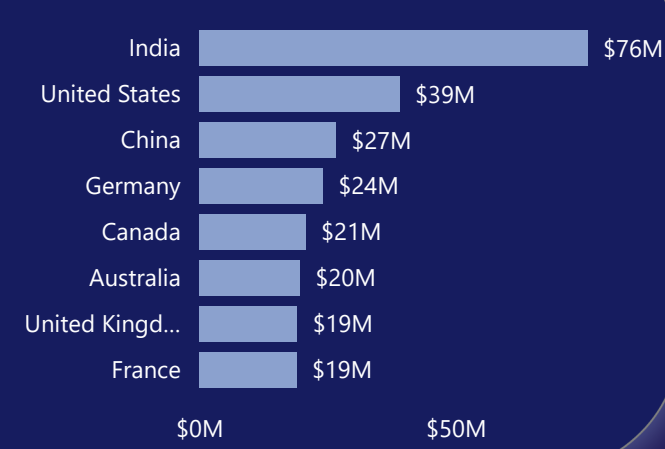
Show Country Sales

Country	TotalSales	Country_Sales %
France	\$1,89,20,576	7.76%
United Kingdom	\$1,90,40,570	7.81%
Australia	\$1,96,17,704	8.05%
Canada	\$2,07,21,245	8.50%
Germany	\$2,41,07,563	9.89%
China	\$2,65,95,448	10.91%
United States	\$3,90,24,450	16.01%
India	\$7,56,87,371	31.06%
Total	\$24,37,14,927	100.00%

Country Funnel_Chart



Country Horizontal_Bar_Chart



Sales Details



Country	Product	Customer ID	Date	Purchase type	Transaction status	Total Ordered Quantity	TotalSales
India	Product 7	51225	12-08-2021	Online	Completed	98	\$8,79,844
India	Product 11	51293	03-04-2020	Offline	Completed	94	\$8,21,184
India	Product 1	51272	13-03-2020	Online	In-progress	100	\$7,75,200
India	Product 5	51266	22-09-2021	Offline	In-progress	87	\$7,62,033
India	Product 1	51277	30-09-2020	Online	In-progress	96	\$7,40,352
India	Product 2	51272	22-06-2021	Offline	Declined	92	\$7,23,488
India	Product 12	51223	13-11-2020	Online	In-progress	92	\$7,03,892
India	Product 11	51258	23-11-2022	Offline	Completed	88	\$6,96,696
India	Product 7	51257	10-09-2020	Online	Completed	83	\$6,89,232
India	Product 8	51239	29-07-2022	Offline	Completed	97	\$6,85,693
India	Product 6	51279	02-10-2020	Offline	In-progress	100	\$6,84,500
India	Product 6	51204	25-10-2020	Online	Completed	84	\$6,77,040
India	Product 8	51254	29-01-2022	Offline	Declined	84	\$6,77,040
India	Product 4	51223	16-11-2021	Online	In-progress	87	\$6,65,637
India	Product 8	51256	15-08-2022	Offline	Completed	76	\$6,58,768
India	Product 9	51229	10-05-2021	Online	In-progress	91	\$6,43,370
India	Product 1	51223	19-10-2022	Online	In-progress	82	\$6,27,382
India	Product 1	51277	05-09-2022	Online	In-progress	81	\$6,24,672
India	Product 1	51226	27-01-2020	Online	In-progress	82	\$6,16,394
India	Product 10	51274	18-03-2021	Offline	Completed	97	\$5,99,169
India	Product 1	51222	09-08-2021	Online	In-progress	67	\$5,94,893
India	Product 8	51213	03-11-2020	Offline	Completed	93	\$5,83,668
India	Product 7	51212	15-01-2021	Online	Completed	70	\$5,81,280
India	Product 3	51289	12-10-2020	Online	Completed	88	\$5,81,152
India	Product 3	51289	15-10-2021	Online	Completed	88	\$5,81,152
India	Product 9	51226	19-11-2021	Offline	Completed	91	\$5,77,122
India	Product 7	51224	14-07-2022	Online	Completed	83	\$5,62,823
Total						15,922	\$7,56,87,371



Total Sales
\$24,37,14,927

Marital Status ▲	Total Sales	Gender	Total Sales ▼
M	\$14,35,34,213	M	\$12,17,38,052
S	\$10,01,80,714	F	\$11,60,44,020
Total	\$24,37,14,927	Total	\$23,77,82,072

Country
(Blank)

Total Sales
\$24,37,14,927

Country with Total Orders
United States (53719)

Year
(Blank)

Country
(Blank)

Total Sales
\$24,37,14,927