



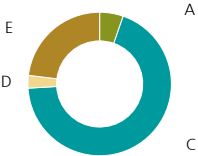
Executive Summary

as of May 27, 2025

Asset Allocation Review

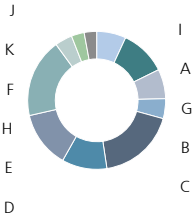
	Value on 05/27/2025 (\$)	% of Portfolio
A Cash	695,724.29	5.32
Cash	695,724.29	5.32
B Fixed Income	0.00	0.00
C Equity	8,987,042.07	68.75
US	5,024,443.37	38.44
International	3,962,598.70	30.31
D Commodities	373,860.00	2.86
Commodities	373,860.00	2.86
E Non-Traditional	3,015,488.43	23.07
Hedge Funds	1,721,819.00	13.17
Private Investments	1,293,669.43	9.90
F Other	0.00	0.00
Total Portfolio	\$13,072,114.79	100%

Balanced mutual funds and Insurance & Annuity products are allocated in the 'Other' category

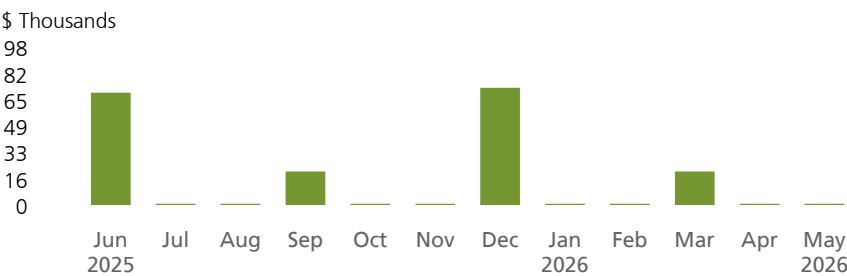


Equity Sector Analysis

	Value on 05/27/2025 (\$)	% of Equity
A Consumer Discretionary	964,256.96	10.80
B Energy	416,509.89	4.66
C Financials	1,637,626.53	18.34
D Health Care	943,598.48	10.57
E Industrials	1,185,375.14	13.27
F Materials	363,400.12	4.07
G Consumer Staples	618,811.23	6.93
H Information Technology	1,655,679.09	18.54
I Communication Services	615,953.89	6.90
J Utilities	260,269.15	2.90
K Real Estate	269,546.67	3.02
Total classified equity	\$8,931,027.15	100%



Expected Cash Flow



■ Taxable income

Total taxable income: \$210,831.56

Total expected cash flow: \$210,831.56

Cash flows displayed account for known events such as maturities and mandatory puts.

Credit Quality of Bond Holdings

Portfolio does not contain applicable holdings - exhibit intentionally left blank.



Disclosures Applicable to Accounts at UBS Financial Services Inc.

This section contains important disclosures regarding the information and valuations presented here. All information presented is subject to change at any time and is provided only as of the date indicated. The information in this report is for informational purposes only and should not be relied upon as the basis of an investment or liquidation decision. UBS FS account statements and official tax documents are the only official record of your accounts and are not replaced, amended or superseded by any of the information presented in these reports. You should not rely on this information in making purchase or sell decisions, for tax purposes or otherwise.

UBS FS offers a number of investment advisory programs to clients, acting in our capacity as an investment adviser, including fee-based financial planning, discretionary account management, non-discretionary investment advisory programs, and advice on the selection of investment managers and mutual funds offered through our investment advisory programs. When we act as your investment adviser, we will have a written agreement with you expressly acknowledging our investment advisory relationship with you and describing our obligations to you. At the beginning of our advisory relationship, we will give you our Form ADV brochure(s) for the program(s) you selected that provides detailed information about, among other things, the advisory services we provide, our fees, our personnel, our other business activities and financial industry affiliations and conflicts between our interests and your interests.

In our attempt to provide you with the highest quality information available, we have compiled this report using data obtained from recognized statistical sources and authorities in the financial industry. While we believe this information to be reliable, we cannot make any representations regarding its accuracy or completeness. Please keep this guide as your Advisory Review.

Please keep in mind that most investment objectives are long term. Although it is important to evaluate your portfolio's performance over multiple time periods, we believe the greatest emphasis should be placed on the longer period returns.

Please review the report content carefully and contact your Financial Advisor with any questions.

Portfolio: For purposes of this report "portfolio" is defined as all of the accounts presented on the cover page or the header of this report and does not necessarily include all of the client's accounts held at UBS FS or elsewhere.

Percentage: Portfolio (in the "% Portfolio / Total" column) includes all holdings held in the account(s) selected when this report was generated. Broad asset class (in the "% broad asset class" column) includes all holdings held in that broad asset class in the account(s) selected when this report was generated.

Pricing: All securities are priced using the closing price reported on the last business day preceding the date of this report. Every reasonable attempt has been made to accurately price securities; however, we make no warranty with respect to any security's price. Please refer to the back of the first page of your UBS FS account statement for important information regarding the pricing used for certain types of securities, the sources of pricing data and other qualifications concerning the pricing of securities. To determine the value of securities in your account, we generally rely on third party quotation services. If a price is unavailable or believed to be unreliable, we may determine the price in good faith and may use other sources such as the last recorded transaction. When securities are held at another custodian or if you hold illiquid or restricted securities for which there is no published price, we will generally rely on the value provided by the custodian or issuer of that security.

Cash: Cash on deposit at UBS Bank USA is protected by the Federal Deposit Insurance Corporation (FDIC) up to \$250,000 in principal and accrued interest per depositor for each ownership type. Deposits made in an individual's own name, joint name, or individual retirement account are each held in a separate type of ownership. Such deposits are not guaranteed by UBS FS. More information is available upon request.

Mutual Fund Asset Allocation: If the option to unbundle balanced mutual funds is selected and if a fund's holdings data is available, mutual funds will be classified by the asset class, subclass, and style breakdown of their underlying holdings. Where a mutual fund or ETF contains equity holdings from multiple equity sectors, this report will proportionately allocate the underlying holdings of the fund to those sectors measured as a percentage of the total fund's asset value as of the date shown.

This information is supplied by Morningstar, Inc. on a daily basis to UBS FS based on data supplied by the fund which may not be current. Mutual funds change their portfolio holdings on a regular (often daily) basis. Accordingly, any analysis that includes mutual funds may not accurately reflect the current composition of these funds. If a fund's underlying holding data is not available, it will be classified based on its corresponding overall Morningstar classification. All data is as of the date indicated in the report.

All pooled investment vehicles (such as mutual funds, closed end mutual funds, and exchange traded funds) incorporate internal management and operation expenses, which are reflected in the performance returns. Please see relevant fund prospectus for more information. Please note, performance for mutual funds is inclusive of multiple share classes.

Variable Annuity Asset Allocation: If the option to unbundle a variable annuity is selected and if a variable annuity's holdings data is available, variable annuities will be classified by the asset class, subclass, and style breakdown for their underlying holdings. Where a variable annuity contains equity holdings from multiple equity sectors, this report will proportionately allocate the underlying holdings of the variable annuity to those sectors measured as a percentage of the total variable annuity's asset value as of the date shown.

This information is supplied by Morningstar, Inc. on a weekly basis to UBS FS based on data supplied by the variable annuity which may not be current. Portfolio holdings of variable annuities change on a regular (often daily) basis. Accordingly, any analysis that includes variable annuities may not accurately reflect the current composition of these variable annuities. If a variable annuity's underlying holding data is not available, it will remain classified as an annuity. All data is as of the date indicated in the report.

Equity Style: The Growth, Value and Core labels are determined by Morningstar. If an Equity Style is unclassified, it is due to non-availability of data required by Morningstar to assign it a particular style.

Equity Capitalization: Market Capitalization is determined by Morningstar. Equity securities are classified as Large Cap, Mid Cap or Small Cap by Morningstar. Unclassified securities are those for which no capitalization is available on Morningstar.

Equity Sectors: The Equity sector analysis may include a variety of accounts, each with different investment and risk parameters. As a result, the overweighting or underweighting in a particular sector or asset class should not be viewed as an isolated factor in making investment/liquidation decisions; but should be assessed on an account by account basis to determine the overall impact on the account's portfolio.

Classified Equity: Classified equities are defined as those equities for which the firm can confirm the specific industry and sector of the underlying equity instrument.



Disclosures Applicable to Accounts at UBS Financial Services Inc. *(continued)*

Estimated Annual Income: The Estimated Annual Income is the dividend/interest rate paid by the investment solely as of the date of this report, annualized yearly per share and multiplied by the quantity of shares held in the selected account(s). For Expected Cash Flow and Portfolio Holdings reports prior to June 23, 2023, savings products & sweep funds do not display such calculations and instead, values are displayed as N/A. For all other reports, Estimated Annual Income for savings products & sweep funds is not calculated or factored into aggregate calculations and will be displayed as 0.

Bond Rating: These ratings are obtained from independent industry sources and are not verified by UBS FS. Securities without rating information are left blank. Rating agencies may discontinue ratings on high yield securities.

NR: When NR is displayed under bond rating column, no ratings are currently available from that rating agency.

High Yield: This report may designate a security as a high yield fixed income security even though one or more rating agencies rate the security as an investment grade security. Further, this report may incorporate a rating that is no longer current with the rating agency. For more information about the rating for any high yield fixed income security, or to consider whether to hold or sell a high yield fixed income security, please contact your financial advisor or representative and do not make any investment decision based on this report.

Credit/Event Risk: Investments are subject to event risk and changes in credit quality of the issuer. Issuers can experience economic situations that may have adverse effects on the market value of their securities.

Accrued Interest: Interest that has accumulated between the most recent payment and the report date may be reflected in market values for interest bearing securities.

Tax Status: "Taxable" includes all securities held in a taxable account that are subject to federal and/or state or local taxation. "Tax-exempt" includes all securities held in a taxable account that are exempt from federal, state and local taxation. "Tax-deferred" includes all securities held in a tax-deferred account, regardless of the status of the security.

Cash Flow: This Cash Flow analysis is based on the historical dividend, coupon and interest payments you have received as of the Record Date in connection with the securities listed and assumes that you will continue to hold the securities for the periods for which cash flows are projected. The attached may or may not include principal paybacks for the securities listed. These potential cash flows are subject to change due to a variety of reasons, including but not limited to, contractual provisions, changes in corporate policies, changes in the value of the underlying securities and interest rate fluctuations. The effect of a call on any security(s) and the consequential impact on its potential cash flow(s) is not reflected in this report. Payments that occur in the same month in which the report is generated -- but prior to the report run ("As of") date -- are not reflected in this report. In determining the potential cash flows, UBS FS relies on information obtained from third party services it believes to be reliable. UBS FS does not independently verify or guarantee the accuracy or validity of any information provided by third parties. Although UBS FS generally updates this information as it is received, the Firm does not provide any assurances that the information listed is accurate as of the Record Date. Cash flows for mortgage-backed, asset-backed, factored, and other pass-through securities are based on the assumptions that the current face amount, principal pay-down, interest payment and payment frequency remain constant. Calculations may include principal payments, are intended to be an estimate of future projected interest cash flows and do not in any way guarantee accuracy.

Expected Cash Flow reporting for Puerto Rico Income Tax Purposes: Expected Cash Flow reporting may be prepared solely for Puerto Rico income tax purposes only. If you have received expected cash flow reporting for Puerto Rico income tax purposes only and are NOT subject to Puerto Rico income taxes, you have received this reporting in error and you should contact your Financial Advisor immediately. Both the Firm and your Financial Advisor will rely solely upon your representations and will not make the determination of whether you are subject to Puerto Rico income taxes. If you have received this reporting and you are NOT subject to Puerto Rico income taxes, the information provided in this reporting is inaccurate and should not be relied upon by you or your advisers. Neither UBS FS nor its employees or associated persons provide tax or legal advice. You should consult with your tax and/or legal advisors regarding your personal circumstances.

Accounts Included in this Report: The account listing may or may not include all of your accounts with UBS FS. The accounts included in this report are listed under the "Accounts included in this review" shown on the first page or listed at the top of each page. If the account is a donor advised fund account, the assets in those accounts are owned by the Sponsoring Charitable Organization, and not the donor. You and your financial advisor have procured the appropriate authorization to view the assets in the donor advised fund account. If an account number begins with "@" this denotes assets or liabilities held at other financial institutions. Information about these assets, including valuation, account type and cost basis, is based on the information you provided to us, or provided to us by third party data aggregators or custodians at your direction. We have not verified, and are not responsible for, the accuracy or completeness of this information.

Account name(s) displayed in this report and labels used for groupings of accounts can be customizable "nicknames" chosen by you to assist you with your recordkeeping or may have been included by your financial advisor for reference purposes only. The names used have no legal effect, are not intended to reflect any strategy, product, recommendation, investment objective or risk profile associated with your accounts or any group of accounts, and are not a promise or guarantee that wealth, or any financial results, can or will be achieved. All investments involve the risk of loss, including the risk of loss of the entire investment.

For more information about account or group names, or to make changes, contact your Financial Advisor.

Account changes: At UBS, we are committed to helping you work toward your financial goals. So that we may continue providing you with financial advice that is consistent with your investment objectives, please consider the following two questions:

- 1) Have there been any changes to your financial situation or investment objectives?
 - 2) Would you like to implement or modify any restrictions regarding the management of your account?
- If the answer to either question is "yes," it is important that you contact your Financial Advisor as soon as possible to discuss these changes. For MAC advisory accounts, please contact your investment manager directly if you would like to impose or change any investment restrictions on your account.

ADV disclosure: A complimentary copy of our current Form ADV Disclosure Brochure that describes the advisory program and related fees is available through your Financial Advisor. Please contact your Financial Advisor if you have any questions.

Important information for former Piper Jaffray and McDonald Investments clients: As an accommodation to former Piper Jaffray and McDonald Investments clients, these reports include performance history for their Piper Jaffray accounts prior to August 12, 2006 and McDonald Investments accounts prior to February 9, 2007, the date the respective accounts were converted to UBS FS. UBS FS has not independently verified this information nor do we make any representations or warranties as to the accuracy or completeness



Disclosures Applicable to Accounts at UBS Financial Services Inc. *(continued)*

of that information and will not be liable to you if any such information is unavailable, delayed or inaccurate.

For insurance, annuities, and 529 Plans, UBS FS relies on information obtained from third party services it believes to be reliable. UBS FS does not independently verify or guarantee the accuracy or validity of any information provided by third parties. Information for insurance, annuities, and 529 Plans that has been provided by a third party service may not reflect the quantity and market value as of the previous business day. When available, an "as of" date is included in the description.

Investors outside the U.S. are subject to securities and tax regulations within their applicable jurisdiction that are not addressed in this report. Nothing in this report shall be construed to be a solicitation to buy or offer to sell any security, product or service to any non-U.S. investor, nor shall any such security, product or service be solicited, offered or sold in any jurisdiction where such activity would be contrary to the securities laws or other local laws and regulations or would subject UBS to any registration requirement within such jurisdiction.

Performance History prior to the account's inception at UBS Financial Services, Inc. may have been included in this report and is based on data provided by third party sources. UBS Financial Services Inc. has not independently verified this information nor does UBS Financial Services Inc. guarantee the accuracy or validity of the information.

Important information about brokerage and advisory services. As a firm providing wealth management services to clients, UBS Financial Services Inc. offers investment advisory services in its capacity as an SEC-registered investment adviser and brokerage services in its capacity as an SEC-registered broker-dealer. Investment advisory services and brokerage services are separate and distinct, differ in material ways and are governed by different laws and separate arrangements. It is important that clients understand the ways in which we conduct business, that they carefully read the agreements and disclosures that we provide to them about the products or services we offer. For more information, please review client relationship summary provided at ubs.com/relationshipsummary.

UBS Financial Services account protection

The Firm is a member of the Securities Investor Protection Corporation (SIPC), which protects securities customers of its members up to \$500,000 (including \$250,000 for claims for cash). Explanatory brochure available upon request or at www.sipc.org. The SIPC asset protection limits apply to all accounts that you hold in a particular capacity.

The Firm, together with certain affiliates, has also purchased supplemental insurance. The maximum amount payable to all eligible clients, collectively under this protection is \$500 million as of December 10, 2019. Subject to the policy conditions and limitations, cash at the Firm is further protected for up to \$1.9 million in the aggregate for all your accounts held in a particular capacity. A full copy of the policy wording is available upon request.

Neither the SIPC protection nor the supplemental protection apply to:

- Certain financial assets controlled by (and included in your account value) but held away from UBS Financial Services. For example certain (i) insurance products, including variable annuities, and (ii) shares of mutual funds registered in the name of the account holder on the books of the issuer or transfer agent;
- Investment contracts or investment interests (e.g., limited partnerships and private placements) that are not registered under the Securities Act of 1933;

- Commodities contracts (e.g., foreign exchange and precious metal contracts), including futures contracts and commodity option contracts;
- Securities on loan to UBS Financial Services; and
- Deposit accounts (except certificates of deposit) at UBS Bank USA, UBS AG U.S. branches and banks in the FDIC Insured Deposit Program.

The SIPC protection and the supplemental protection do not apply to these assets even if they otherwise appear on your statements. The SIPC protection and the supplemental protection do not protect against changes in the market value of your investments (whether as a result of market movement, issuer bankruptcy or otherwise).