

CREDIT CARD TRANSACTION REPORT

Week Start Date

All

F

M

57M

Revenue

46M

Trans Amt

8M

Interest Earned

667K

Trans Count

Q4

Q3

Q2

Q1

Gold

Silver

Blue

Platinum

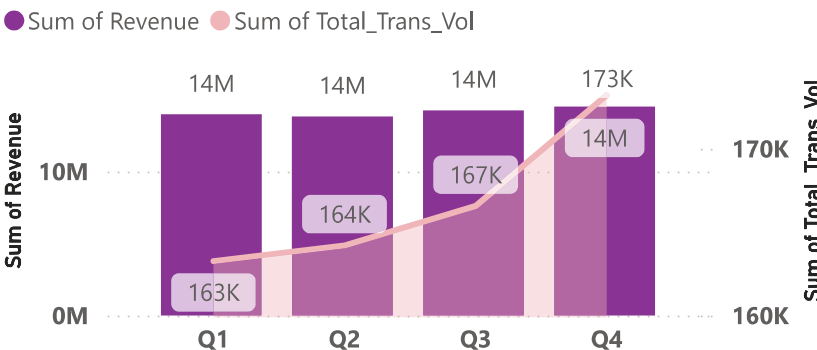
Low Income

Medium Income

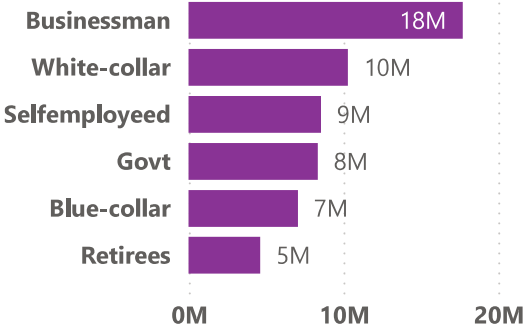
High

Card_Category	Revenue	Total_Trans_Amt	Interest_Earned
Platinum	1135608	953314	161629
Gold	2533682	2091362	384755
Silver	5659109	4647596	821923
Blue	47188612	37840749	6614173
Total	56517011	45533021	7982480

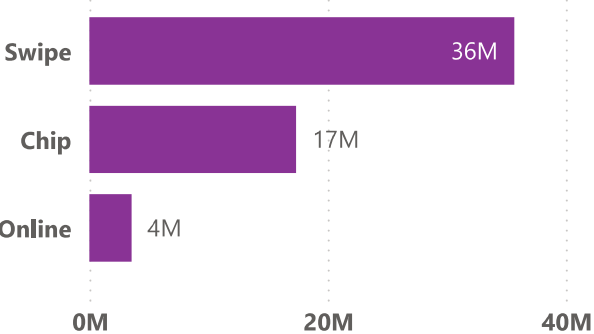
Revenue & Trans Count by Qtr



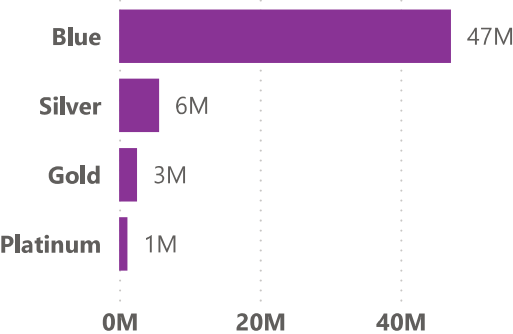
Revenue by Job Type



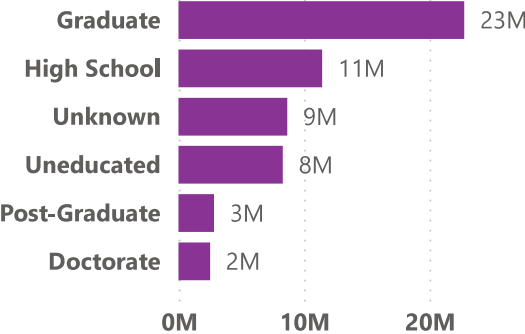
Revenue by Chip Use



Revenue by Card Type



Revenue by Education Level



Revenue by Expenditure Type

