

ZOMATO SALES & PERFORMANCE OVERVIEW

TOTAL ORDERS

10K

DELIVERED
ORDERS

9750

Total_Revenue

₹3M

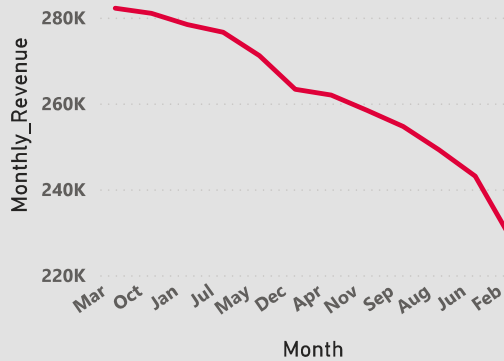
AVG_VALUE

₹323

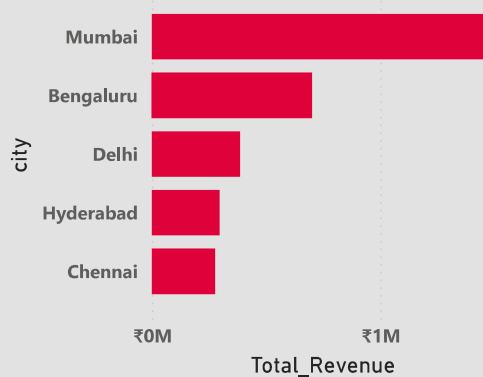
MONTH

☐ Apr
☐ Aug

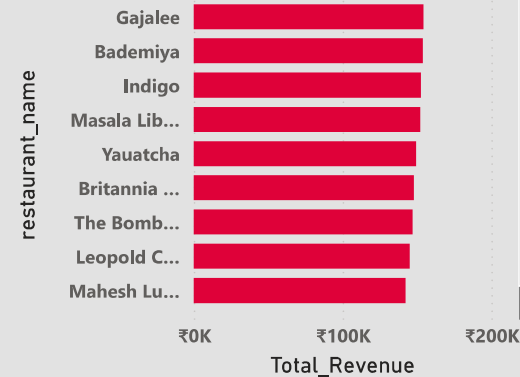
Monthly Revenue



Total Revenue by City



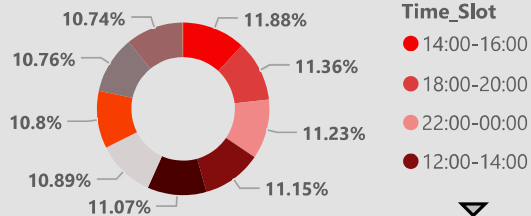
Top 10 Restaurant with highest revenue



DAY OF WEEK

- ☐ Friday
- ☐ Monday
- ☐ Saturday
- ☐ Sunday
- ☐ Thursday
- ☐ Tuesday
- ☐ Wednesday

Order_Frequency_By_Time_Slot



order_item	Total_Orders_Delivered	Total_Revenue
Chicken Biryani	729	₹2,31,203.00
Masala Dosa	704	₹2,29,058.00
Mutton Rogan Josh	697	₹2,23,072.00
Paneer Butter Masala	732	₹2,32,474.00
Pasta Alfredo	712	₹2,26,376.00
Vegetable Fried Rice	450	₹1,42,734.00

Order_Frequency_By_Time_Slot

