

Credit Card Transaction Report

Q4

Q3

Q2

Q1

week_start_date

All

Revenue

55M

Total Interest

8M

Trans. Amount

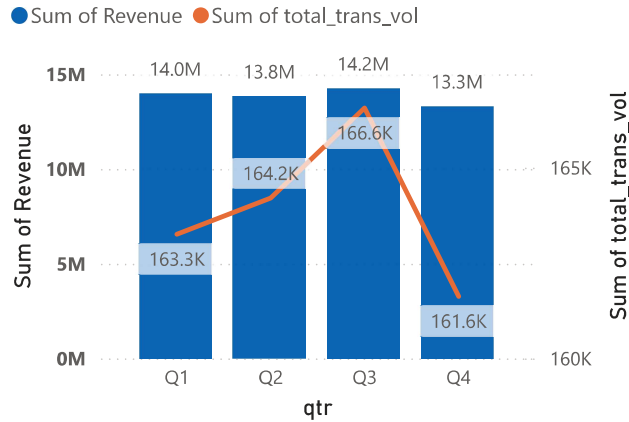
45M

Count

656K

| card_category | Sum of Revenue | Sum of total_trans_amt | Sum of interest_earned |
|---------------|----------------|------------------------|------------------------|
| Blue | 46139398 | 36957875 | 64,95,887.74 |
| Silver | 5586332 | 4586746 | 8,12,081.28 |
| Gold | 2454072 | 2024078 | 3,73,784.16 |
| Platinum | 1135608 | 953314 | 1,61,629.05 |
| Total | 55315410 | 44522013 | 78,43,382.23 |

QTR Revenue and total trans count



F

M

Silver

Blue

Gold

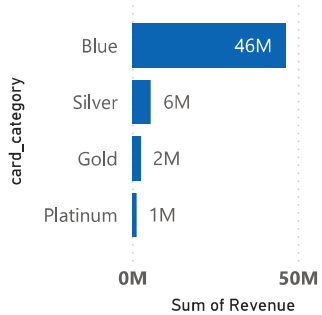
Platinum

Med

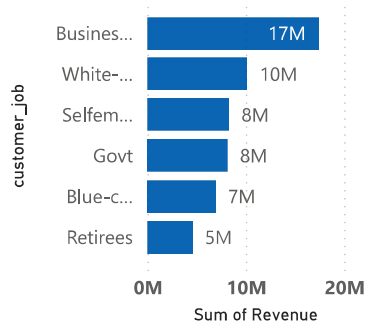
low

High

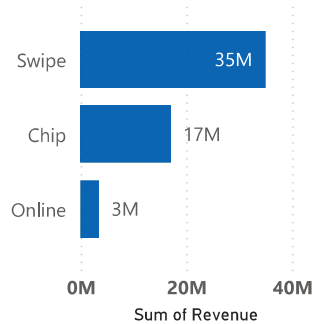
Revenue by Card Category



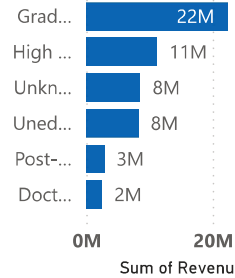
Revenue by Job Type



Revenue by Use Chip



Revenue by Education Level



Revenue by Expenditure type

