

Filter

# UNICORN COMPANIES ANALYSIS

Reset

3,711

Valuation(in \$ billion)

592

Funding(in \$ billion)

1,074

Count of Company

46

Count of Country

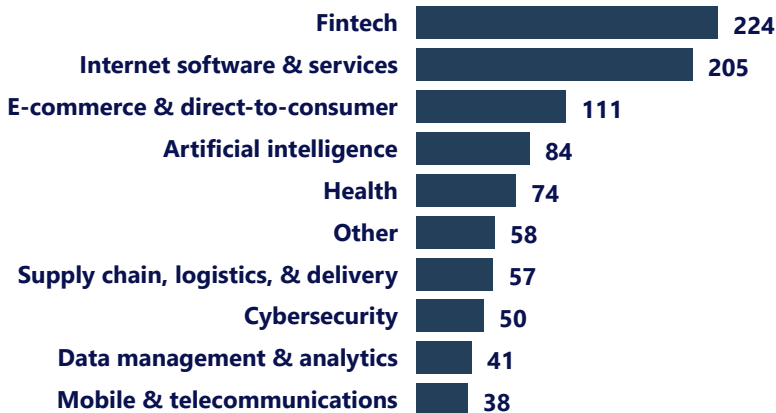
15

Count of Industry

7.00

Average of No of year

## Industrywise number of companies

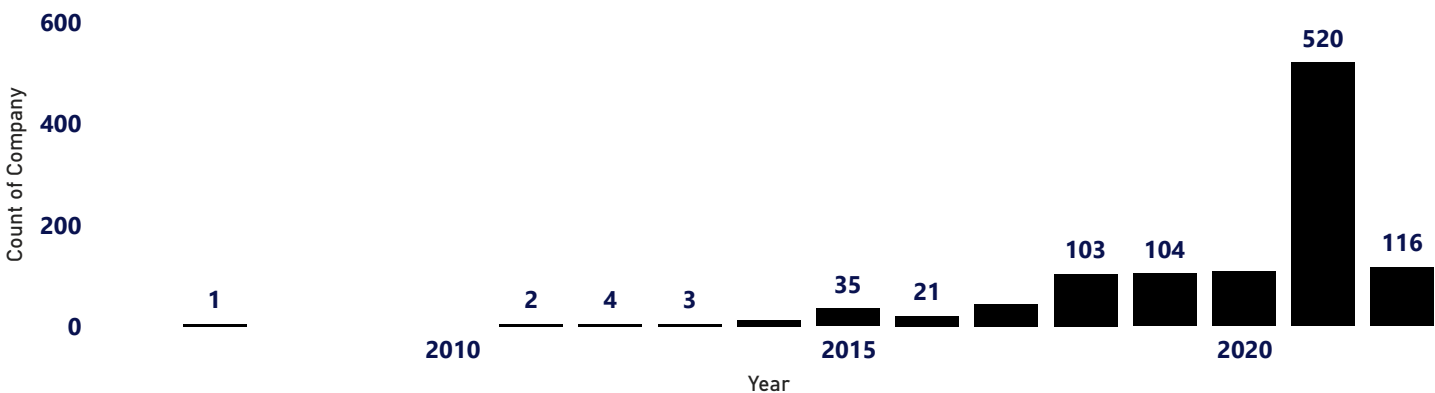


Company	Valuation to funding ratio
Zapier	400000.00%
Dunamu	12676.06%
Workhuman	11111.11%
CFGF	10526.32%
Manner	10000.00%
DJI Innovations	7619.05%
GalaxySpace	7142.86%
Canva	6993.01%
Il Makiage	6896.55%
Total	627.05%

## Count of Company by Country



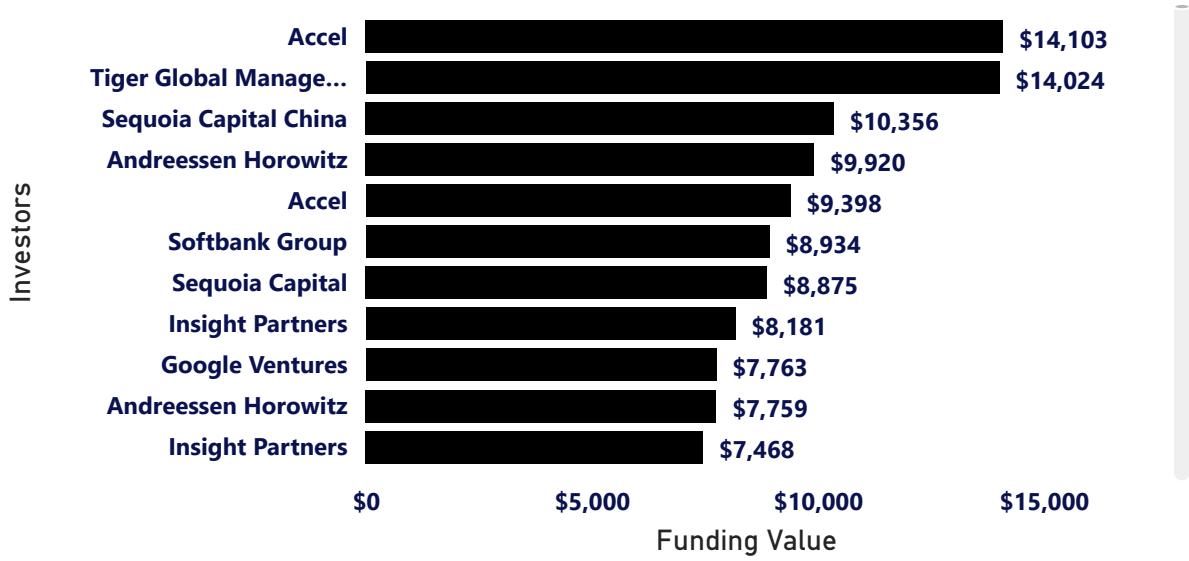
## Count of Company by Year



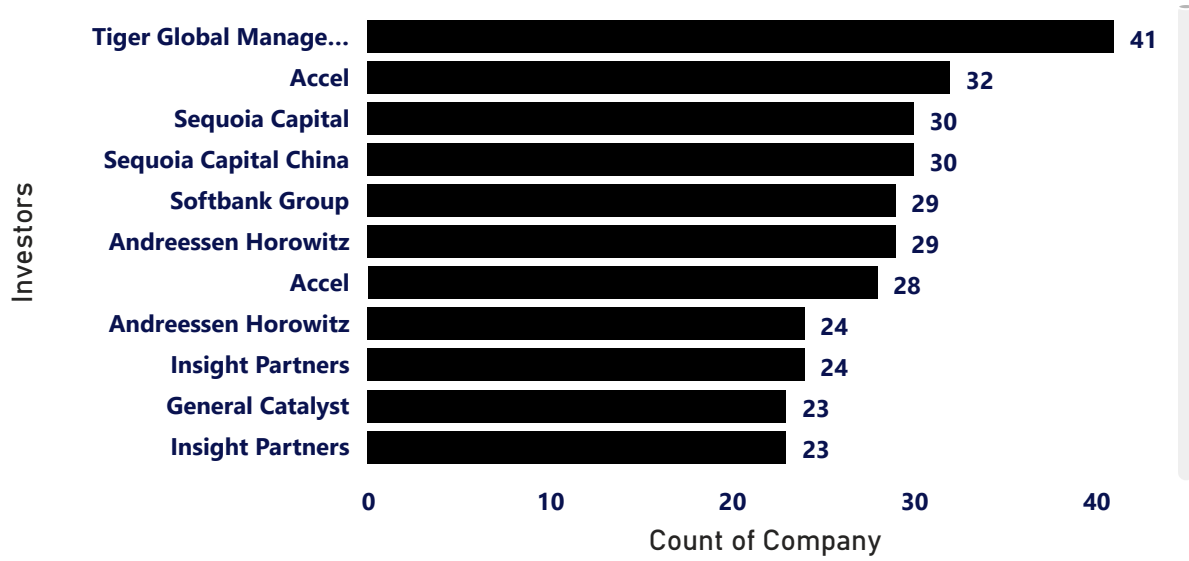
Continent	Unicorns	Funding(in \$ B)	Valuation(in \$ B)	Ratio
North America	589	293.09	2,032	693.31%
United States	562	281.15	1,933	687.53%
San Francisco	152	81.57	724	887.57%
New	103	38.16	233	610.54%
Palo Alto	18	8.53	53	621.26%
Total	1074	591.82	3,711	627.05%

# INVESTORS ANALYSIS

Funding Value by Investors



Count of Company by Investors



Company	Funding Value	First Industry	Valuation(in \$ billion)
1047 Games	\$381	Internet software & services	6
1KMXC	\$258	Hardware	3
1Password	\$2,760	Cybersecurity	21
4Paradigm	\$3	Artificial intelligence	6
56PINGTAI	\$564	Supply chain, logistics, & delivery	3
58 Daojia	\$900	Internet software & services	3
6Sense	\$1,278	Artificial intelligence	15
A24 Films	\$450	Other	6
Total	\$10,31,145	Artificial intelligence	10850