

Central

East

South

West

25K

Total Quantity

224.08K

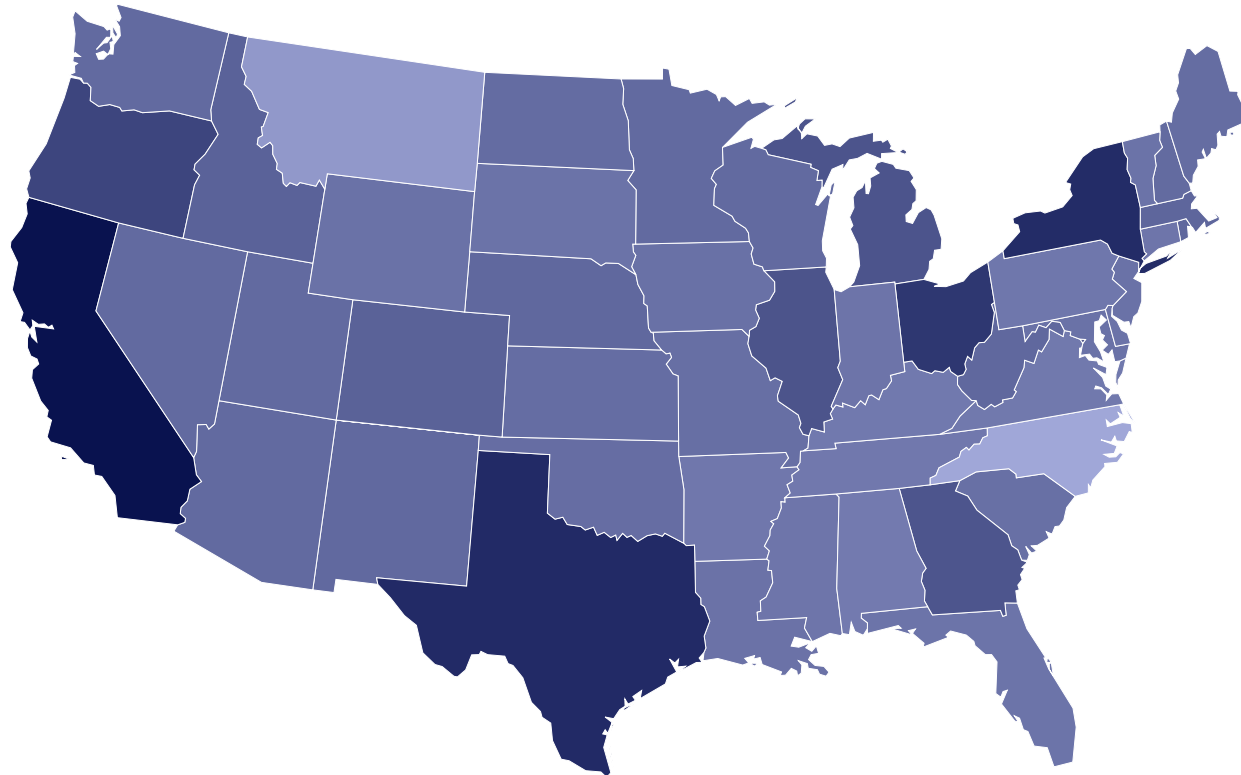
total Profit

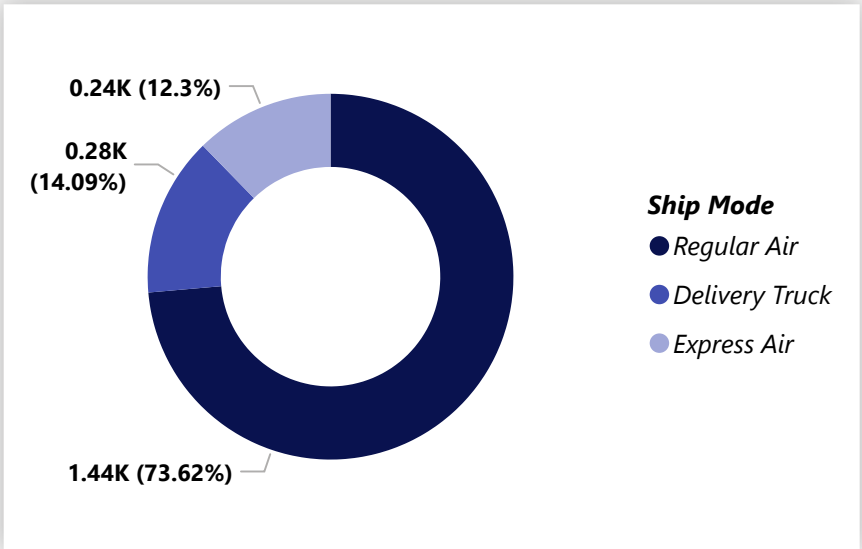
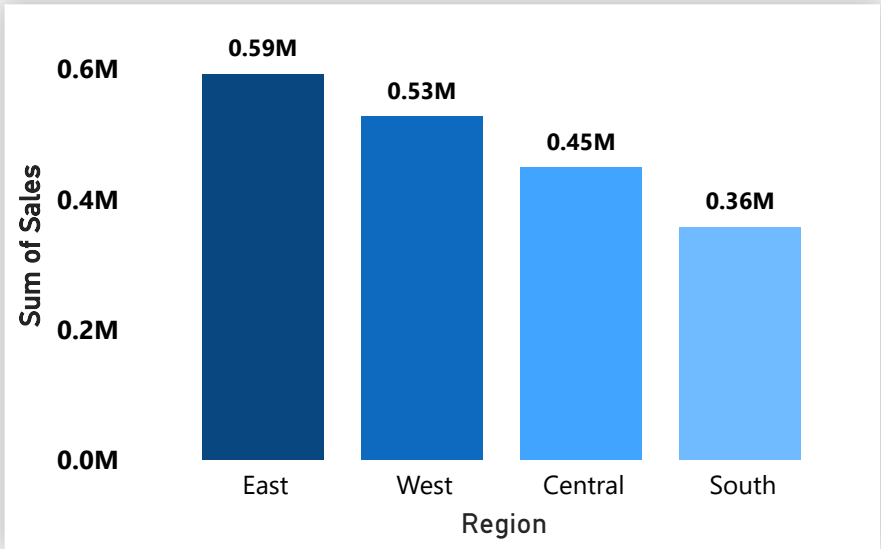
0.05

Average of Discount

1.92M

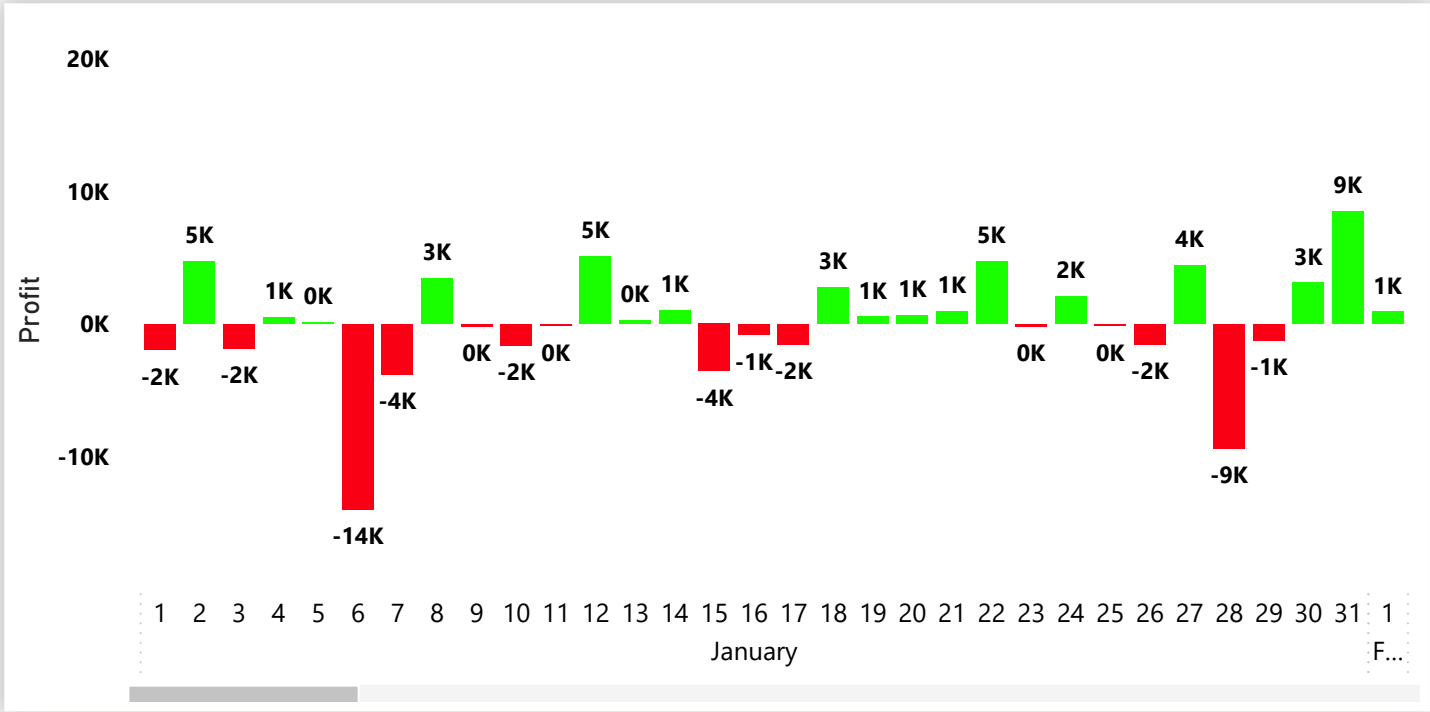
Total Sales



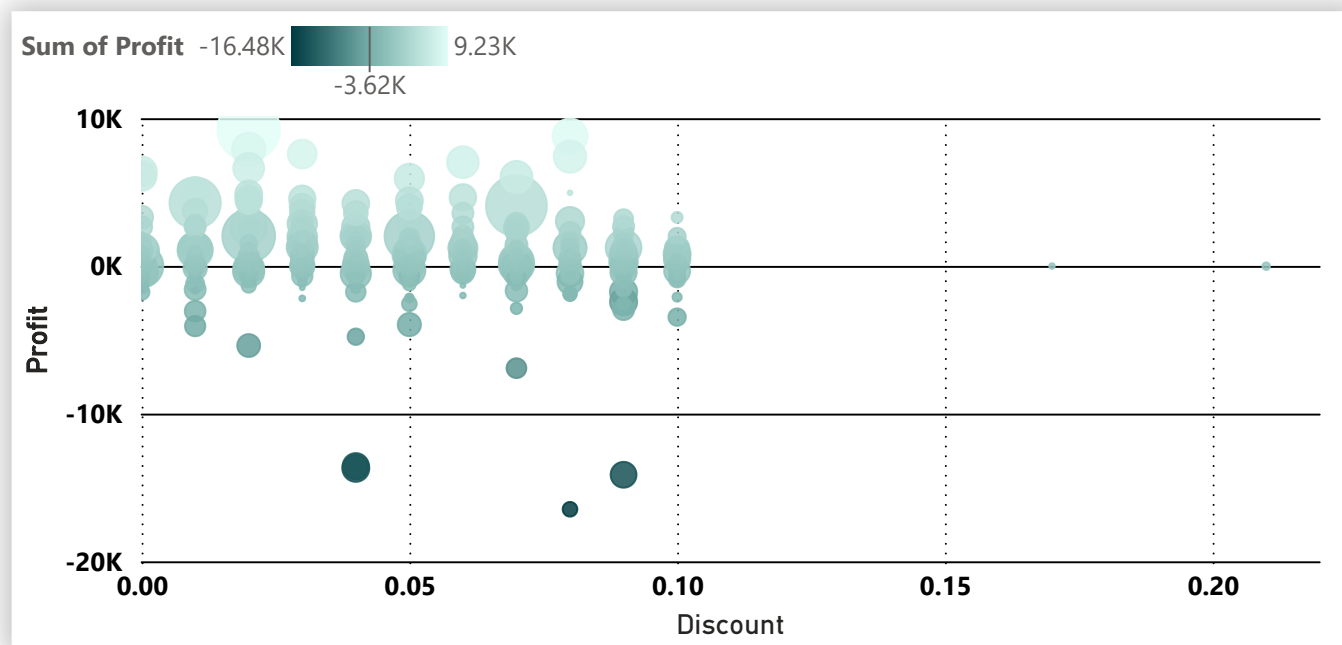
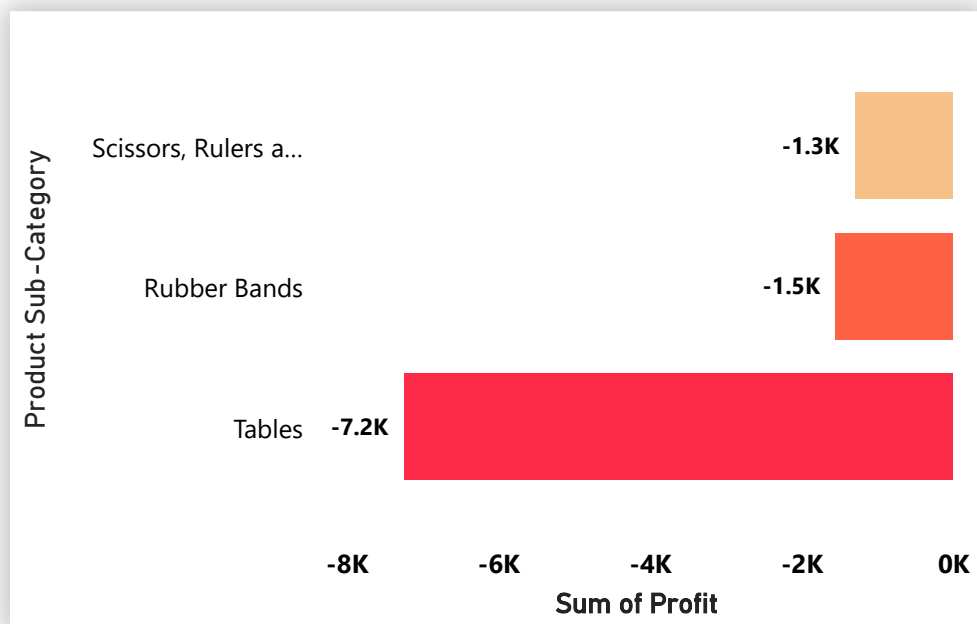
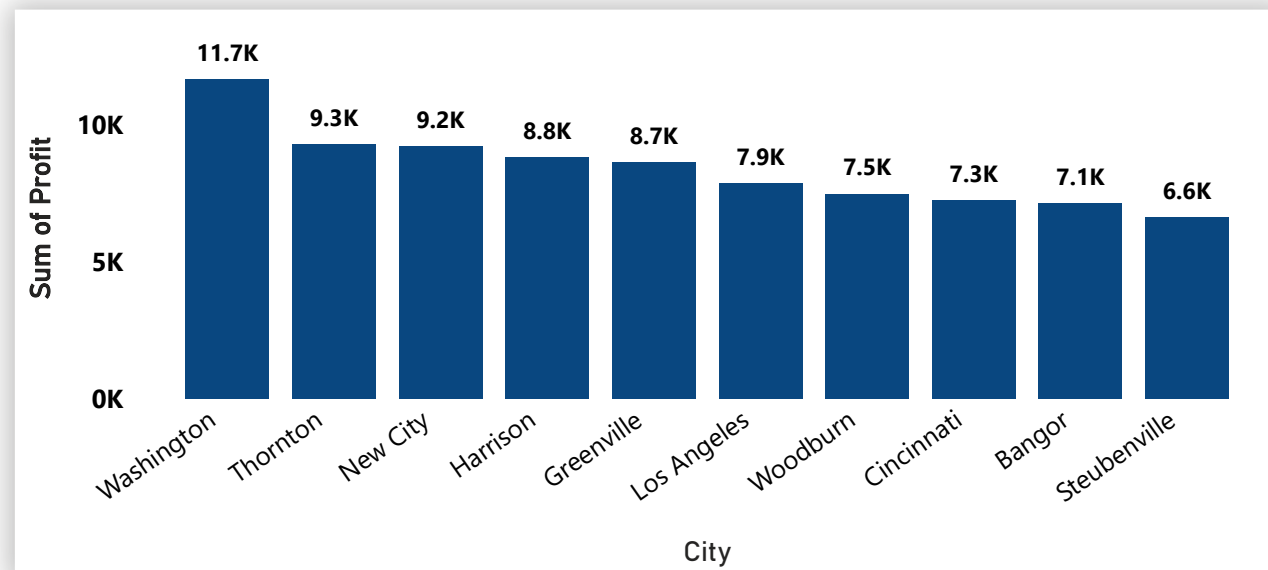
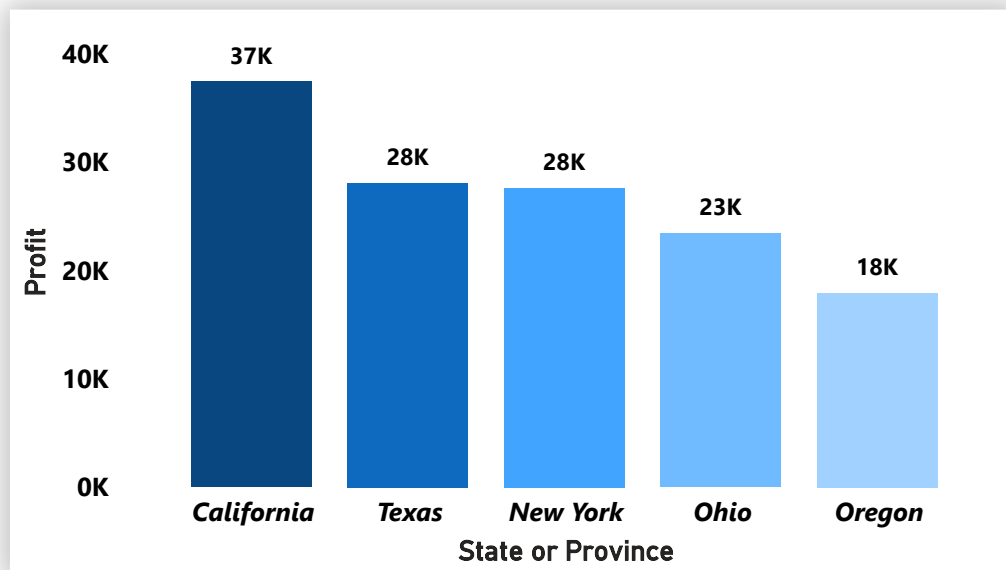


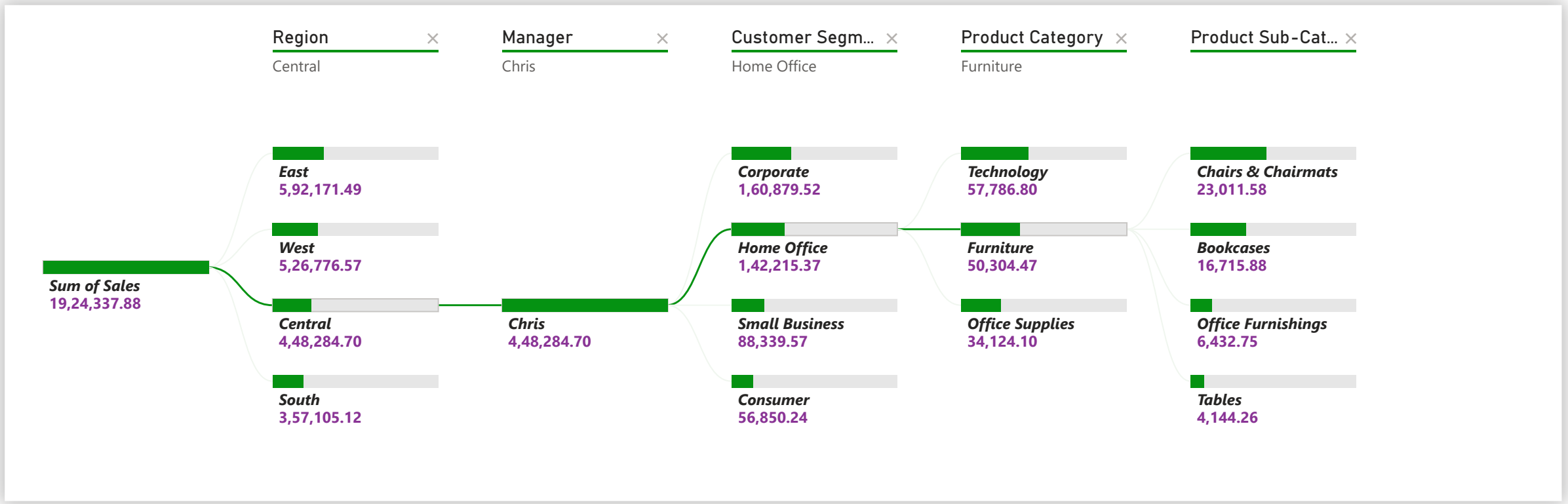
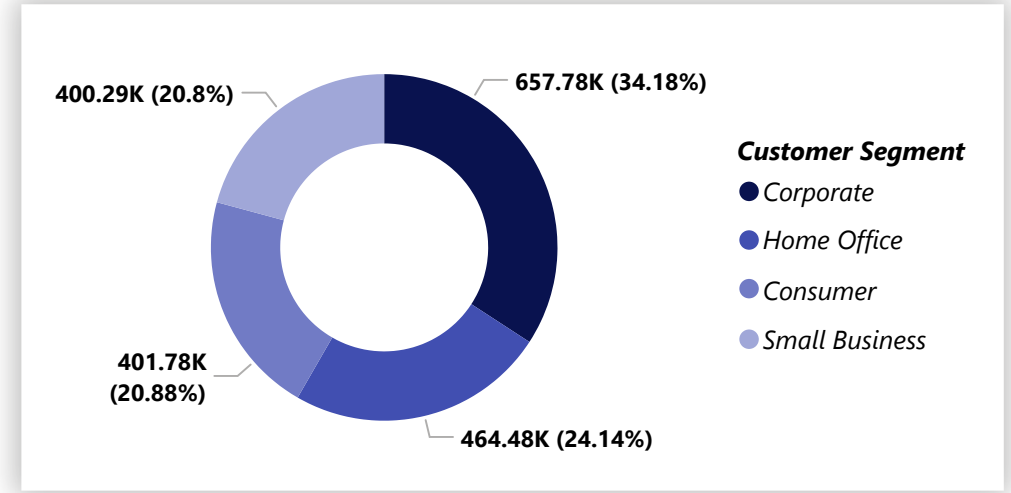
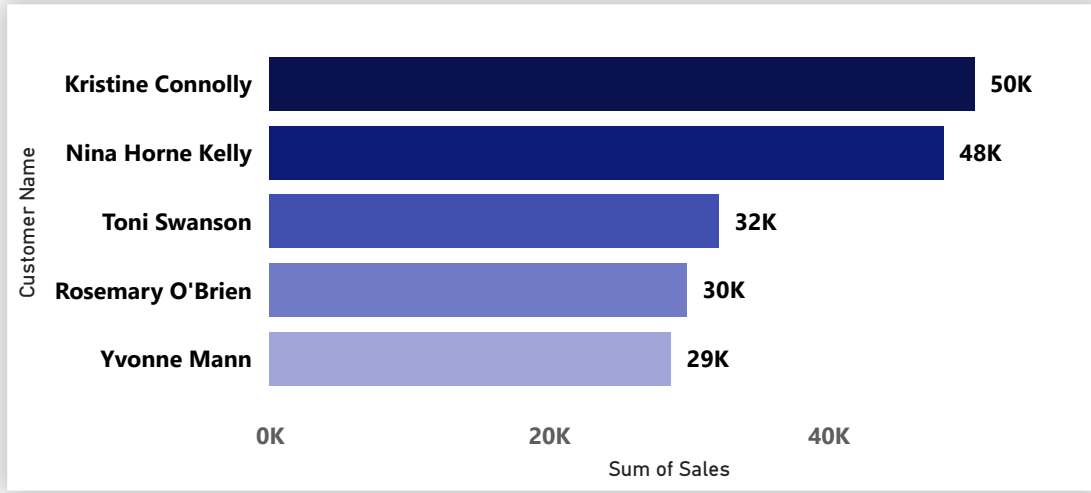
month name

All



Product Category	Sales	Profit
Furniture	6,60,704.31	59,249.45
Bookcases	1,07,796.09	-930.44
Chairs & Chairmats	2,61,072.73	48,695.84
Office Furnishings	98,070.91	18,724.12
Tables	1,93,764.58	-7,240.07
Office Supplies	5,51,368.62	89,525.01
Technology	7,12,264.95	75,303.16
Total	19,24,337.88	2,24,077.61





Product Category ▲	Product Sub-Category	Sum of Unit Price	Sum of Sales	Sum of Net Sales	Sum of Profit	Sum of Profit Margin %
Furniture	Bookcases	9,279.46	1,07,796.09	1,03,340.06	↓ -930.44	-1148.13
Furniture	Chairs & Chairmats	19,560.61	2,61,072.73	2,47,444.85	↑ 48,695.84	589.26
Furniture	Office Furnishings	6,508.54	98,070.91	94,535.02	↑ 18,724.12	489.67
Furniture	Tables	18,033.36	1,93,764.58	1,82,719.06	↓ -7,240.07	-3124.01
Office Supplies	Appliances	7,616.77	82,201.15	77,801.24	↑ 12,594.82	-4394.02
Office Supplies	Binders and Binder Accessories	15,765.30	1,85,928.14	1,79,641.21	↑ 59,296.39	-9578.40
Office Supplies	Envelopes	1,252.24	10,479.77	9,985.90	↓ -1,194.41	-8214.00
Office Supplies	Labels	381.32	4,914.82	4,677.17	↑ 7,028.16	104338.46
Office Supplies	Paper	4,321.21	55,813.92	53,137.77	↑ 7,769.32	-9784.16
Office Supplies	Pens & Art Supplies	1,527.85	26,071.61	24,741.83	↓ -257.63	-42499.80
Office Supplies	Rubber Bands	108.38	1,789.43	1,704.37	↓ -1,544.83	-6931.31
Office Supplies	Scissors, Rulers and Trimmers	1,940.18	6,752.18	6,469.20	↓ -1,291.10	-581.03
Office Supplies	Storage & Organization	11,240.88	1,77,417.60	1,70,376.79	↑ 7,124.29	-7388.69
Technology	Computer Peripherals	8,581.78	96,261.30	91,016.37	↑ 1,698.04	-10245.16
Technology	Copiers and Fax	15,249.82	99,069.48	94,073.67	↑ 23,990.21	59.03
Technology	Office Machines	72,056.88	3,18,169.68	3,03,508.26	↑ 8,824.39	357.06
Technology	Telephones and Communication	19,498.06	1,98,764.49	1,89,666.21	↑ 40,790.51	-5917.83
Total		2,12,922.64	19,24,337.88	18,34,838.99	2,24,077.61	-3973.05