

10.7

Average Years At Company

5.9

Avg Years Since Last Promotion

49.9%

Attrition Percent

39

Average Age

26K

Avg Salary

3.5

Avg Training

5000

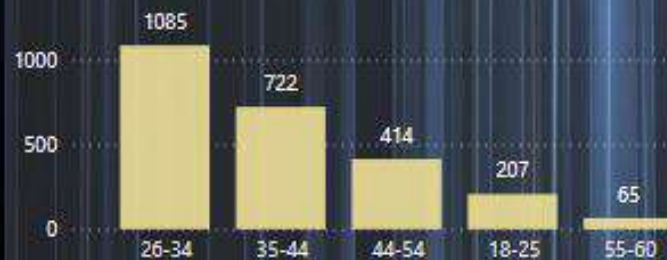
Count of Employees

## HR Analytics Dashboard


2493

Attrition

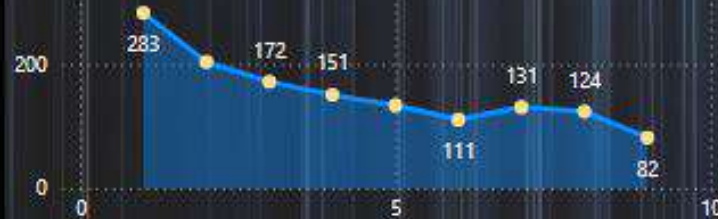
Attrition by Age Group



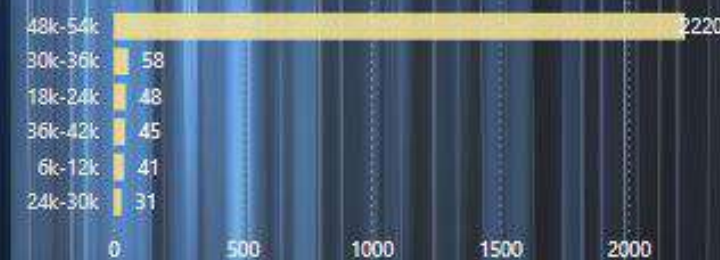
Attrition by Education



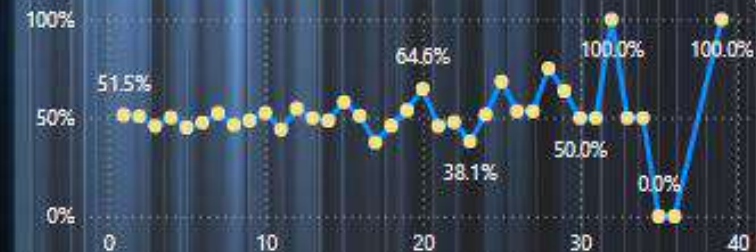
Attrition by Years At Company



Attrition by Salary Slab



Attrition % After Promotion



Attrition by Job Role



Attrition by Gender

Female

1269

Male

1224

Department

- ☐ Hardware
- ☐ Human Resources
- ☐ Research & Develop...
- ☐ Sales
- ☐ Software
- ☐ Support

Gender

Female

Male

Age Group

18-25

26-34

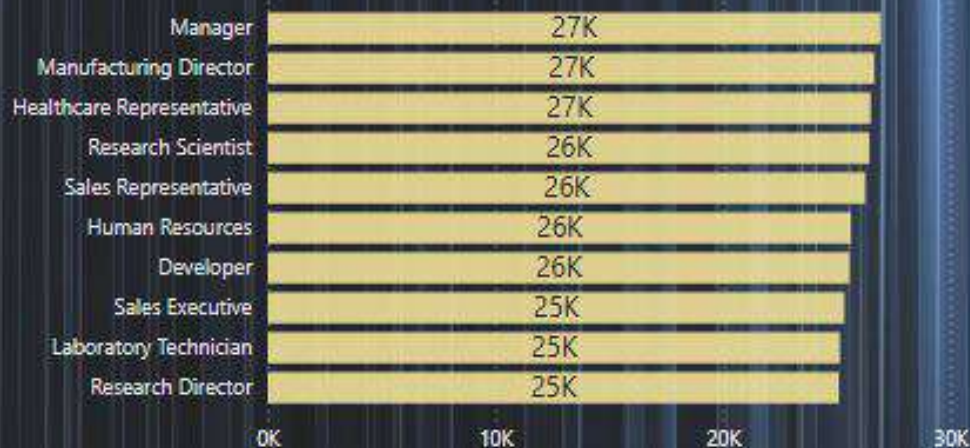
35-44

44-54

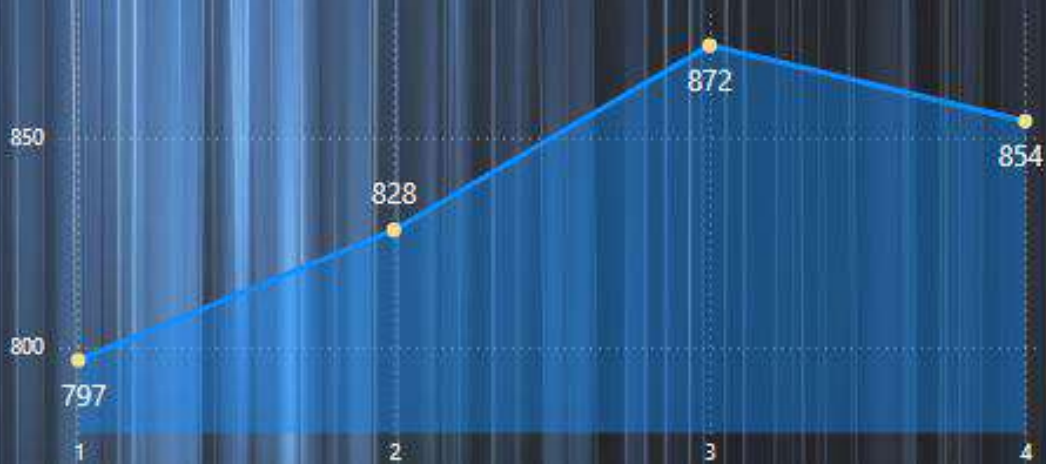
55-60



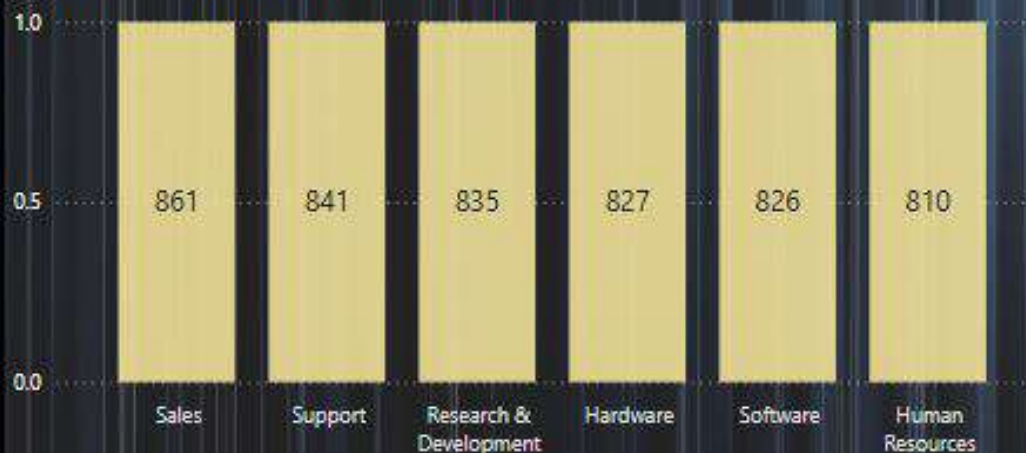
Average of MonthlyIncome by JobRole



Attrition after Training



JobInvolvement of Employee by Department



Attrition by Job Satisfaction

JobRole	1	2	3	4	Total
Developer	70	62	62	66	260
Healthcare Representative	57	58	59	55	229
Human Resources	63	53	65	60	241
Laboratory Technician	63	56	61	54	234
Manager	62	68	58	56	244
Manufacturing Director	60	66	54	61	241