

ProductCategory

Drink

Food

Channel

Distributor

Online

Retail

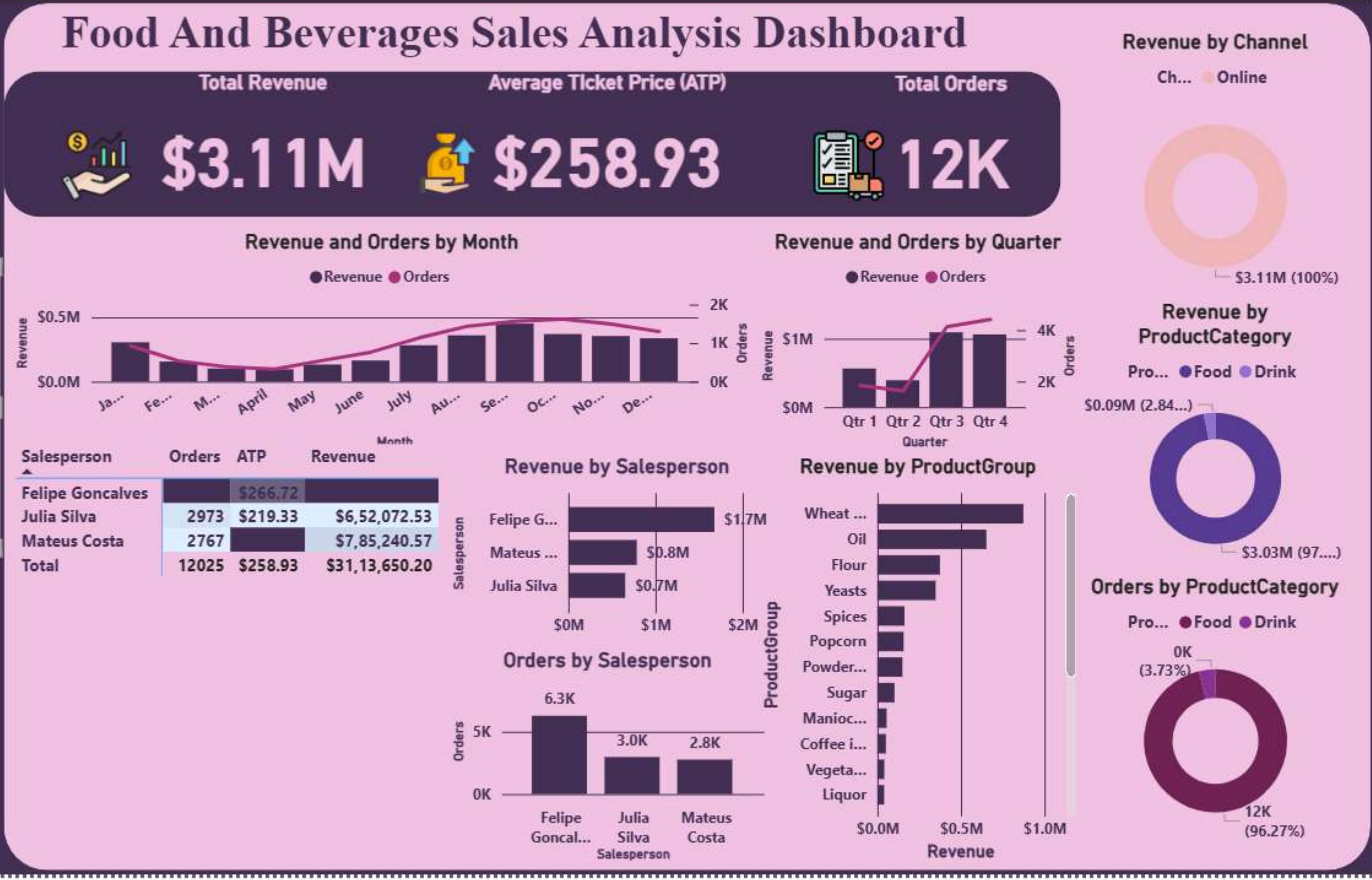
Quarter

Qtr 1

Qtr 3

Qtr 2

Qtr 4



ProductCategory

Drink

Food

Channel

Distributor

Online

Retail

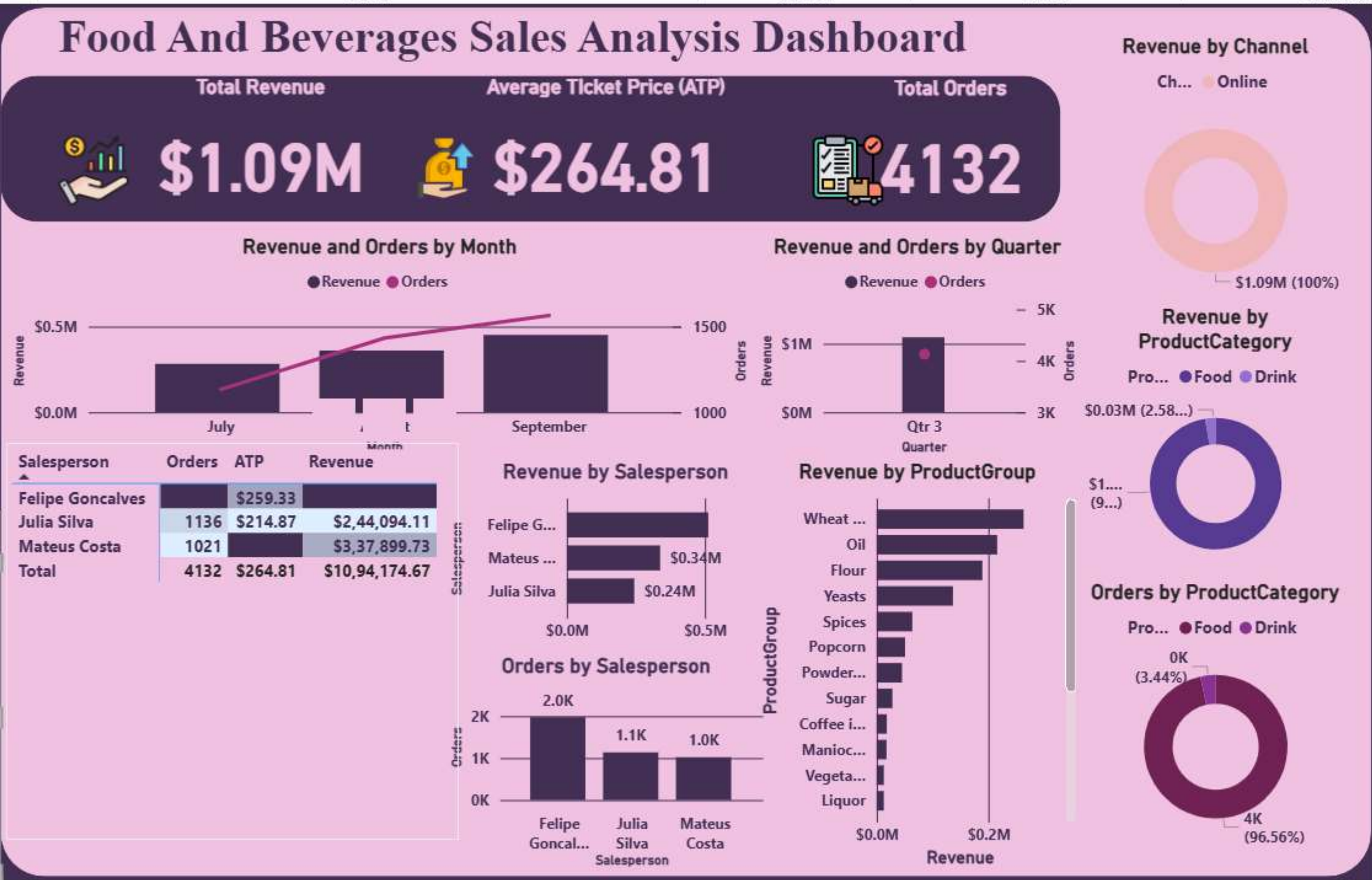
Quarter

Qtr 1

Qtr 2

Qtr 3

Qtr 4



Transform data

Refresh

Queries

New visual

Text box

More visuals

Insert

New visual calculation

New measure

Quick measure

Calculations

Sensitivity

Sensitivity

Publish

Share

Prep data for Copilot AI

Copilot

Copilot

Share

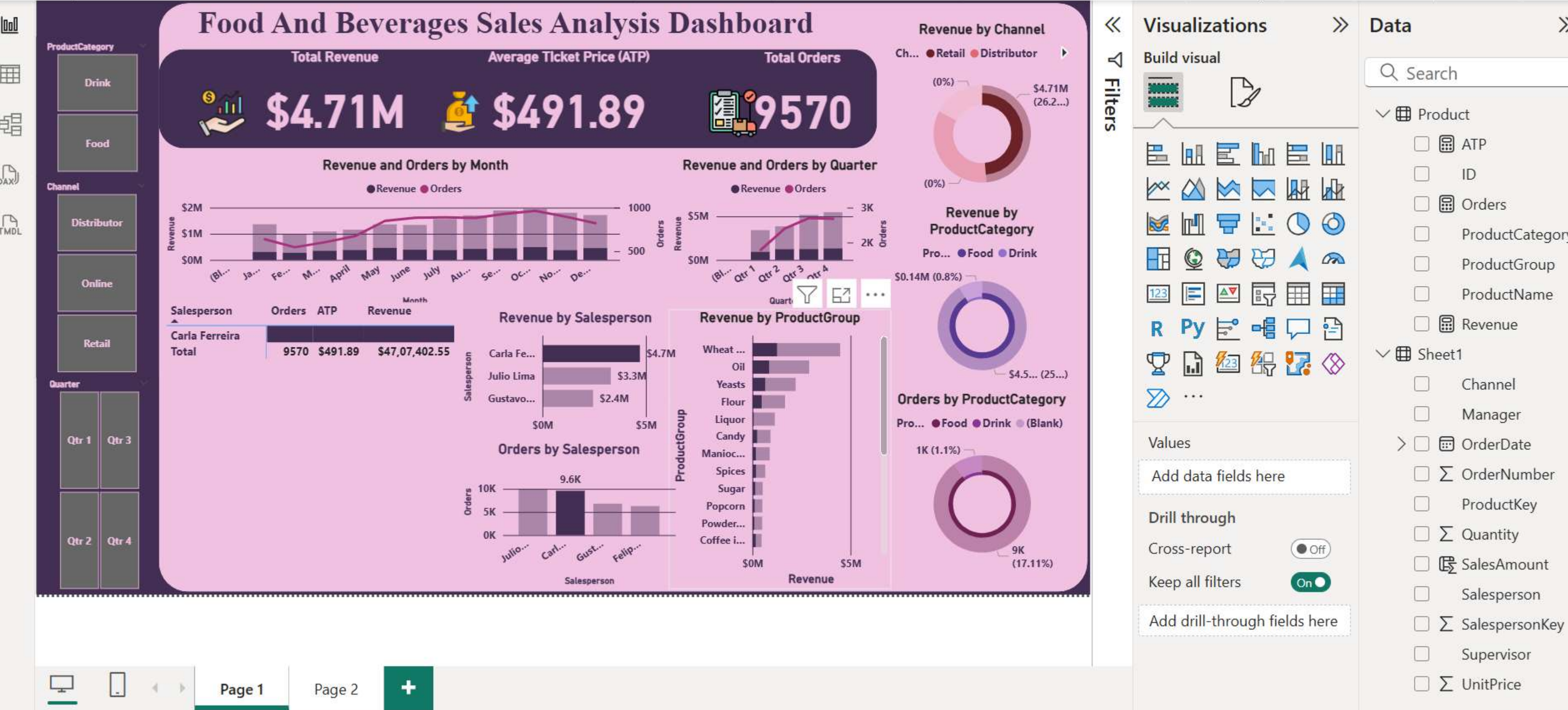
Visualizations

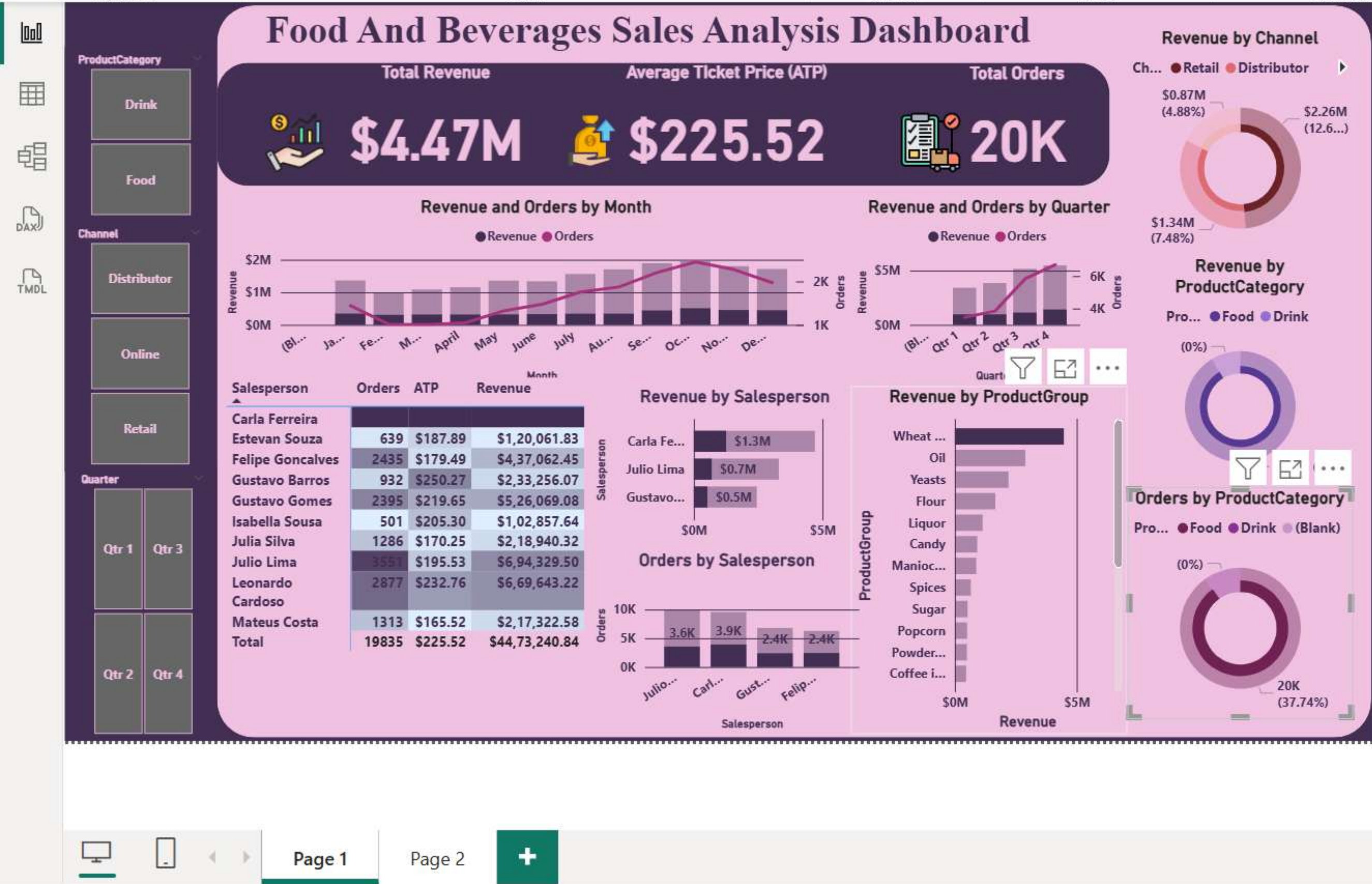
Data

Page 1

Page 2

66%





Visualizations

Build visual

Filters

Search

Product

ATP

ID

Orders

ProductCategory

ProductGroup

ProductName

Revenue

Sheet1

Channel

Manager

OrderDate

OrderNumber

ProductKey

Quantity

SalesAmount

Salesperson

SalespersonKey

Supervisor

UnitPrice

Legend

ProductCategory

Values

Orders

Details

Add data fields here

Tooltips

ProductCategory

Drink

Food

Channel

Distributor

Online

Retail

Quarter

Qtr 1

Qtr 3

Qtr 2

Qtr 4

Total Revenue

Average Ticket Price (ATP)

Total Orders

\$1.68M

\$266.72

6285

Revenue and Orders by Month

Revenue and Orders by Quarter

Revenue by Salesperson

Revenue by ProductGroup

Revenue by Channel

Revenue by ProductCategory

Orders by ProductCategory

Salesperson	Orders	ATP	Revenue
Carla Ferreira			
Estevan Souza	1455	\$240.48	\$3,49,897.22
Felipe Goncalves	6285	\$266.72	\$16,76,337.10
Gustavo Barros	2497	\$265.99	\$6,64,172.30
Gustavo Gomes	6790	\$360.40	\$24,47,136.24
Isabella Sousa	1772		\$8,70,301.84
Julia Silva	2973	\$219.33	\$6,52,072.53
Julieta Gomes	99	\$263.17	\$26,053.51
Julio Lima		\$329.42	\$33,01,482.32
Kaua Araujo	2429	\$338.17	\$8,21,424.61
Leonardo Cardoso	5901	\$272.45	\$16,07,711.70
Mateus Costa	2767	\$283.79	\$7,85,240.57
Total	52560	\$340.74	\$1,79,09,232.49

Revenue by Salesperson

Orders by Salesperson

Revenue by ProductGroup

Orders by ProductCategory

Visualizations

Build visual

Filters

Rows

Columns

Values

Data

Search

Product

ATP

ID

Orders

ProductCategory

ProductGroup

ProductName

Revenue

Sheet1

Channel

Manager

OrderDate

OrderNumber

ProductKey

Quantity

SalesAmount

Salesperson

SalespersonKey

Supervisor

UnitPrice

Page 1 of 2

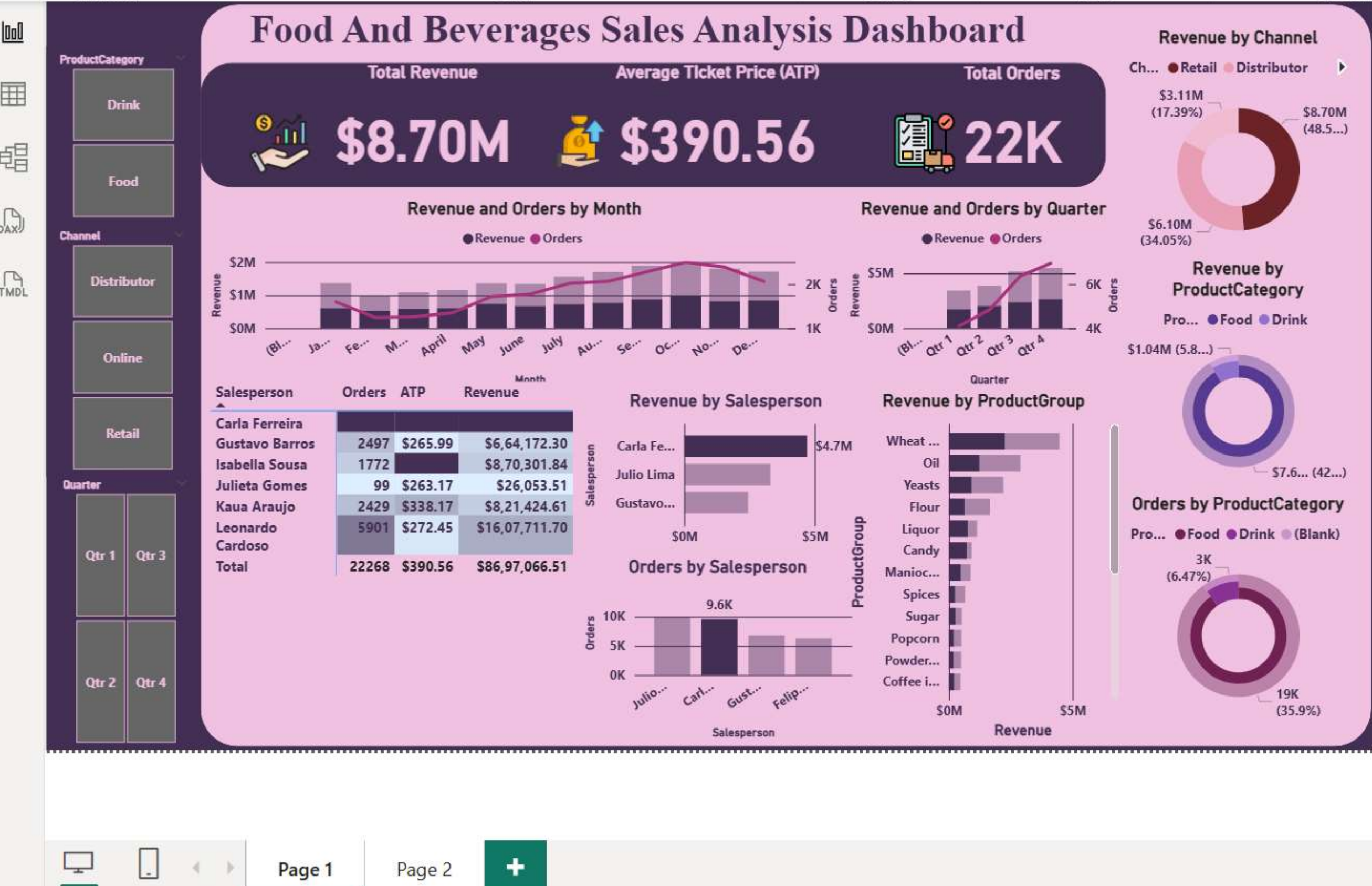
Page 1

Page 2

66%

Visualizations

Data



Visualizations

Data

Build visual

Filters

Product

ATP

ID

Orders

ProductCategory

ProductGroup

ProductName

Revenue

Sheet1

Channel

Manager

OrderDate

OrderNumber

ProductKey

Quantity

SalesAmount

Salesperson

SalespersonKey

Supervisor

UnitPrice

Values

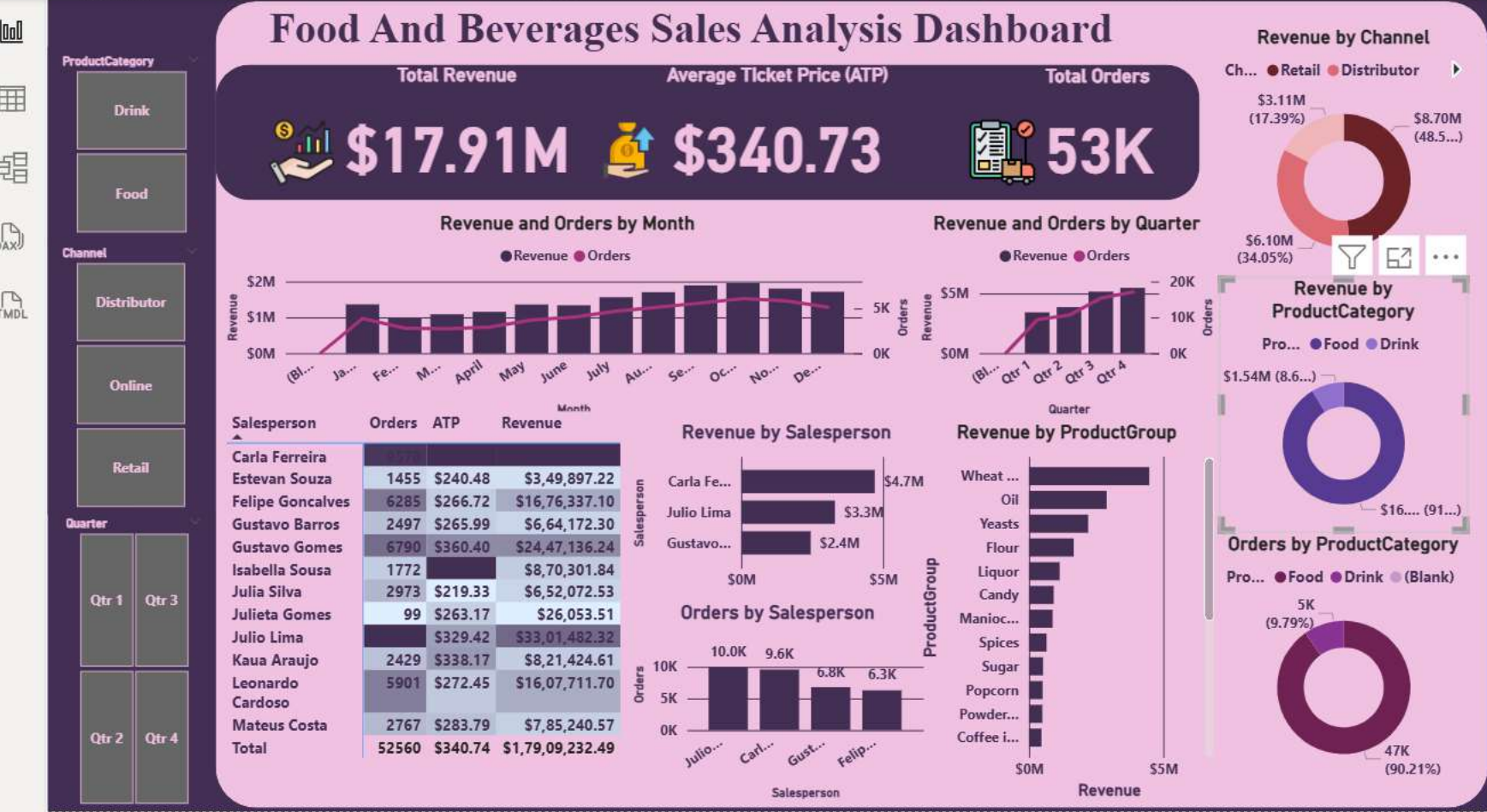
Add data fields here

Drill through

Cross-report

Keep all filters

Add drill-through fields here



Visualizations

Build visual

Filters

Search

Product

ATP

ID

Orders

ProductCategory

ProductGroup

ProductName

Revenue

Sheet1

Channel

Manager

OrderDate

OrderNumber

ProductKey

Quantity

SalesAmount

Salesperson

SalespersonKey

Supervisor

UnitPrice

Legend

ProductCategory

Revenue

Values

Details

Add data fields here

Tooltips