

ROAD ACCIDENT ANALYSIS

Road Surface

All

Weather Conditions

All

Total CY Casualties

195.7K

-11.9%

Total CY Accidents

144.4K

-11.7%

CY Fatal Casualties

2.9K

-33.3%

CY Serious Casualties

27.0K


-16.2%

CY Slight Casualties


165.8K

-10.6%


Casualties by Vehicle Type

 Agriculture


399

 Bike


15610

 Bus


6573

 Car

155804

 Other

1446

 Van

15905

