



# BIKE STORE SALES

## Gender

- ☐ F
- ☐ M

## Total Revenue

84.83M

## Total Orders

112.04K

## Total profit

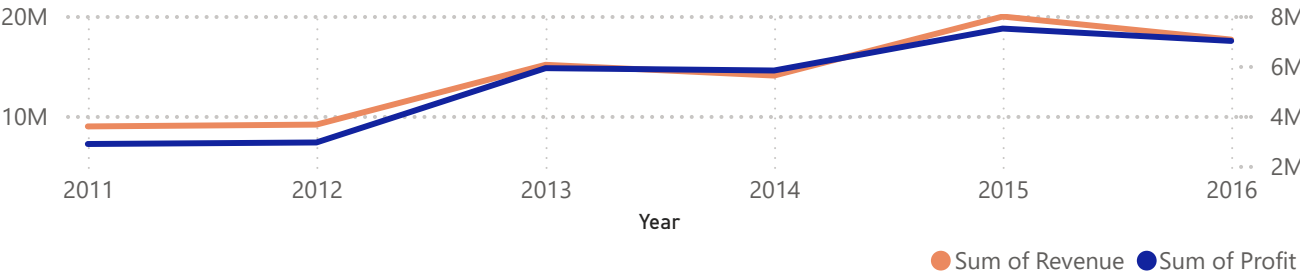
32.05M

State	Sum of Revenue	Sum of Profit
Yveline	6,88,924.00	1,77,314.00
Wyoming	21,973.00	5,565.00
Washington	67,01,258.00	19,86,678.00
Virginia	1,172.00	617.00
Victoria	50,38,294.00	14,22,829.00
Val d'Oise	1,48,295.00	49,746.00
Val de Marne	93,102.00	26,643.00
Utah	4,037.00	1,595.00
Texas	6,835.00	2,522.00
Tasmania	5,80,139.00	1,70,300.00
South Carolina	1,241.00	521.00
South Australia	13,96,139.00	4,24,244.00
Total	8,48,26,772.00	3,20,46,239.00

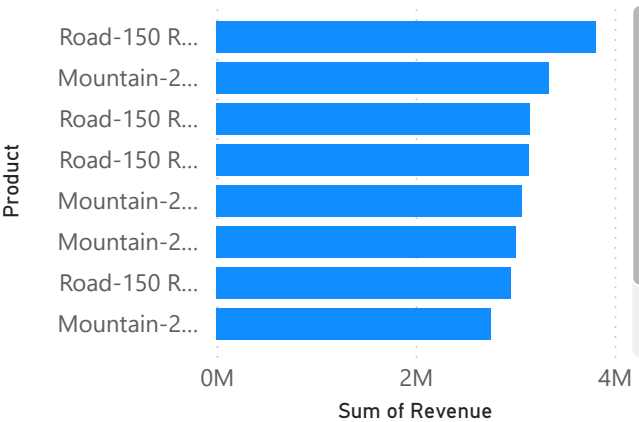
## Year

- ☐ 2011
- ☐ 2012
- ☐ 2013
- ☐ 2014
- ☐ 2015
- ☐ 2016

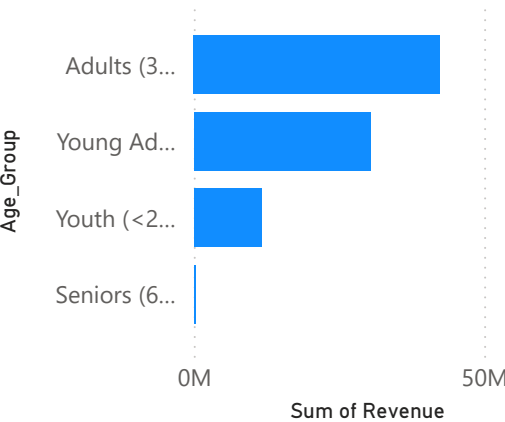
## Revenue and Profit over Time



## Top 10 Products by Revenue



## Sales by Age Group



## Category

- ☐ Accesso...
- ☐ Bikes
- ☐ Clothing

## Sales by Country

