

# Hospitality Revenue Analytics Dashboard

Filter by City

All

Filter by Room Type

All

Filter by Property Name

All

May  
22

Jun  
22

Jul  
22

W  
19

W  
20

W  
21

W  
22

W  
23

W  
24

W  
25

W  
26

W  
27

W  
28

W  
29

W  
30

W  
31

Revenue

1.69bn

0.20%

Revpar

7,337

0.00

DSRN

2,528

0.00

Occupancy %

58%

0.00

ADR

12,696

0.00

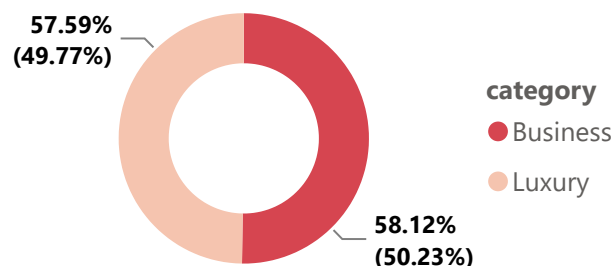
Realisation

70%

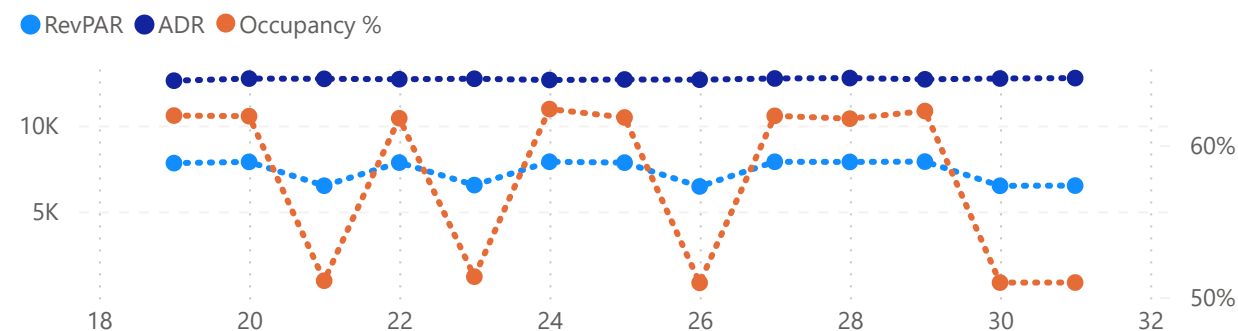
0.00

day_type	RevPAR	Occupancy %	ADR	Realisation %
Weekend	7,971.63	62.64%	12,725.49	70.59%
Weekday	7,082.53	55.85%	12,682.41	69.94%
Total	7,336.56	57.79%	12,695.75	70.14%

Occupancy % by category

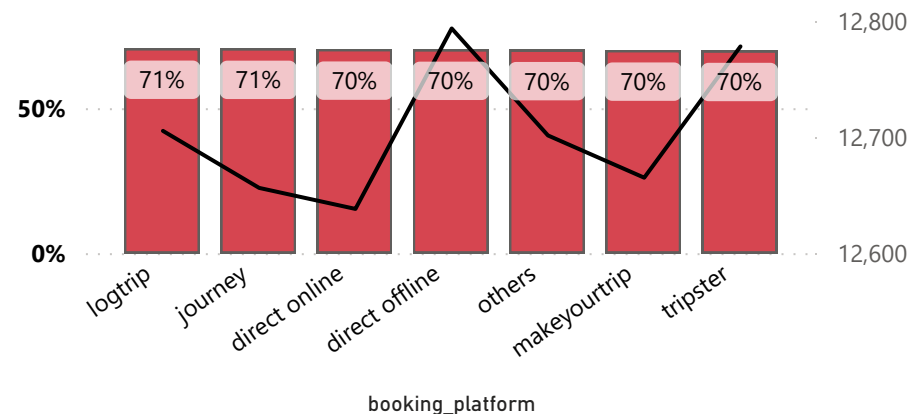


Trends by Key Metrics



Realisation % and ADR by Platform

● Realisation % ● ADR



Property by Key Metrics

property_id	property_name	city	Revenue	RevPAR	Occupancy %	ADR	DSRN	DBRN	DURN	Realisation %	Cancellation %	Average Rating
19558	Atliq Grands	Bangalore	54M	5,527	44.33%	12,468	107	47	33	70.06%	24.49%	2.37
19559	Atliq Exotica	Bangalore	59M	6,851	53.73%	12,751	95	51	36	70.76%	24.54%	3.04
19560	Atliq City	Bangalore	81M	8,965	65.53%	13,680	99	65	45	69.00%	26.46%	4.28
19561	Atliq Blu	Bangalore	72M	6,774	53.25%	12,722	117	62	43	69.80%	24.64%	3.08
19562	Atliq Bay	Bangalore	81M	9,312	65.66%	14,183	96	63	44	70.47%	24.29%	4.28
19563	Atliq Palace	Bangalore	68M	6,768	53.42%	12,670	110	59	41	69.50%	25.36%	3.02
16558	Atliq Grands	Delhi	36M	7,525	65.81%	11,436	52	34	24	70.01%	25.08%	4.25
16560	Atliq City	Delhi	54M	6,281	53.61%	11,714	95	51	36	71.20%	24.03%	3.01
16561	Atliq Blu	Delhi	57M	8,612	65.66%	13,115	73	48	33	69.85%	25.56%	4.28
16562	Atliq Bay	Delhi	56M	6,254	53.40%	11,712	98	52	36	69.34%	25.24%	3.07
16563	Atliq Palace	Delhi	88M	8,269	66.25%	12,480	117	78	54	70.02%	25.19%	4.27
18558	Atliq Grands	Hyderabad	46M	5,514	53.38%	10,331	91	49	34	69.73%	25.07%	3.06
18559	Atliq Exotica	Hyderabad	47M	4,061	44.57%	9,111	128	57	40	70.57%	24.33%	2.33
18560	Atliq City	Hyderabad	60M	6,068	66.07%	9,185	109	72	51	70.91%	24.13%	4.26
18561	Atliq Blu	Hyderabad	55M	5,679	65.46%	8,676	107	70	49	70.36%	24.27%	4.25
18562	Atliq Bav	Hvderabad	68M	6,216	65.81%	9,446	121	80	56	70.20%	24.68%	4.31
Total			1688M	7,337	57.79%	12,696	2,528	1,461	1,025	70.14%	24.84%	3.62

# Revenue by week no and category

category ● Business ● Luxury

