



Welcome

Home

Resolution  
Distribution

Complaint  
Distribution  
by Borough

# Welcome



The Following Pages were created to share information about the Complaints made to NYPD for the year 2015.



Welcome

Home

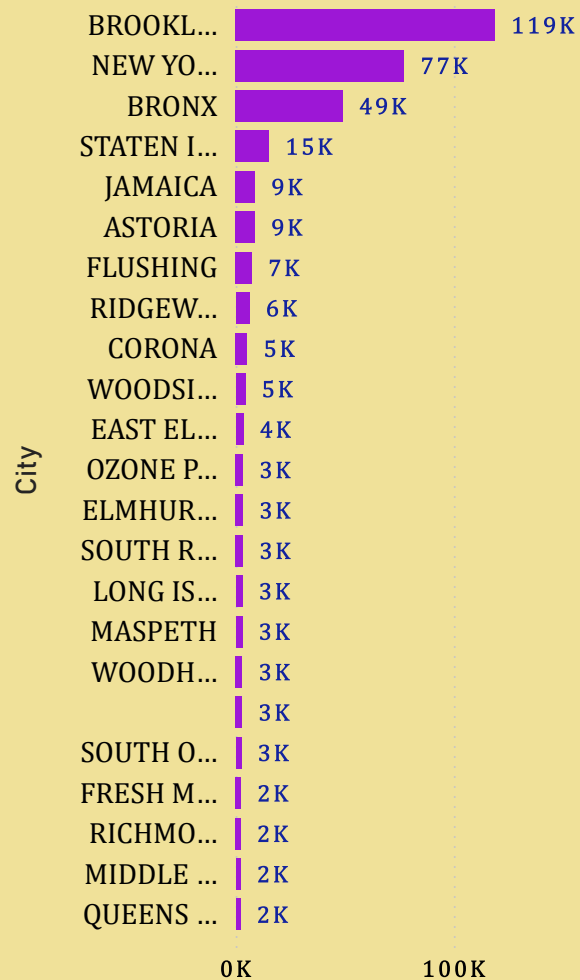
Resolution  
Distribution

Complaint  
Distribution  
by Borough

## 311 SERVICE REQUEST NYC

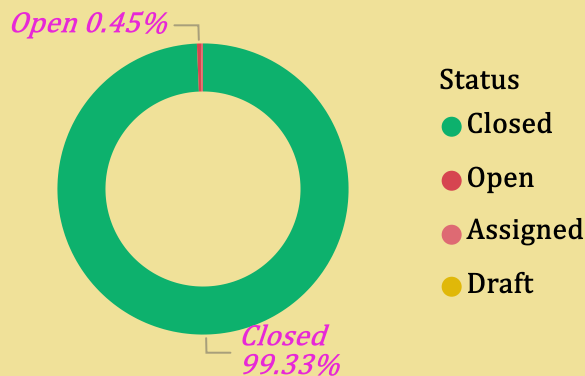
Full Insight

### Citywise Complaints Analysis

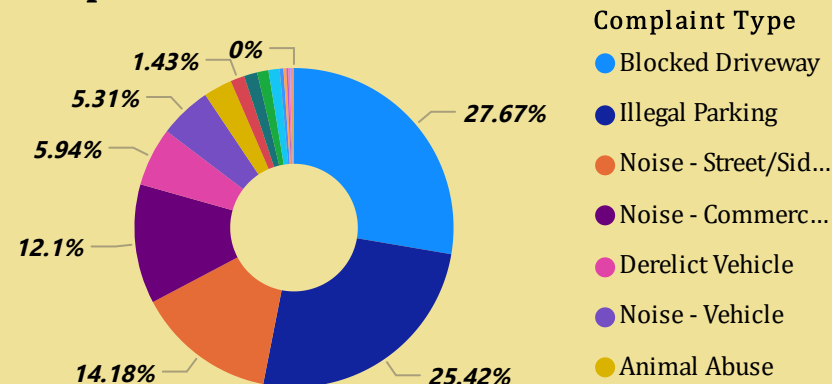


Total Complaints  
**364.56K**

### Status



### Complaints



### Open Cases

Year, Quarter, Month, D...

- 2015
- Qtr 1
- Qtr 2
- Qtr 3
- Qtr 4

### Closed Cases

Year, Quarter, Month, ...

- (Blank)
- 2015
- Qtr 1
- Qtr 2
- Qtr 3

### Issues Reported

Street/Sidewalk

301.37K

Store/Co...

25.22K

Resident...

8.87K

Club/B...

21.53K

Par...

4.8...



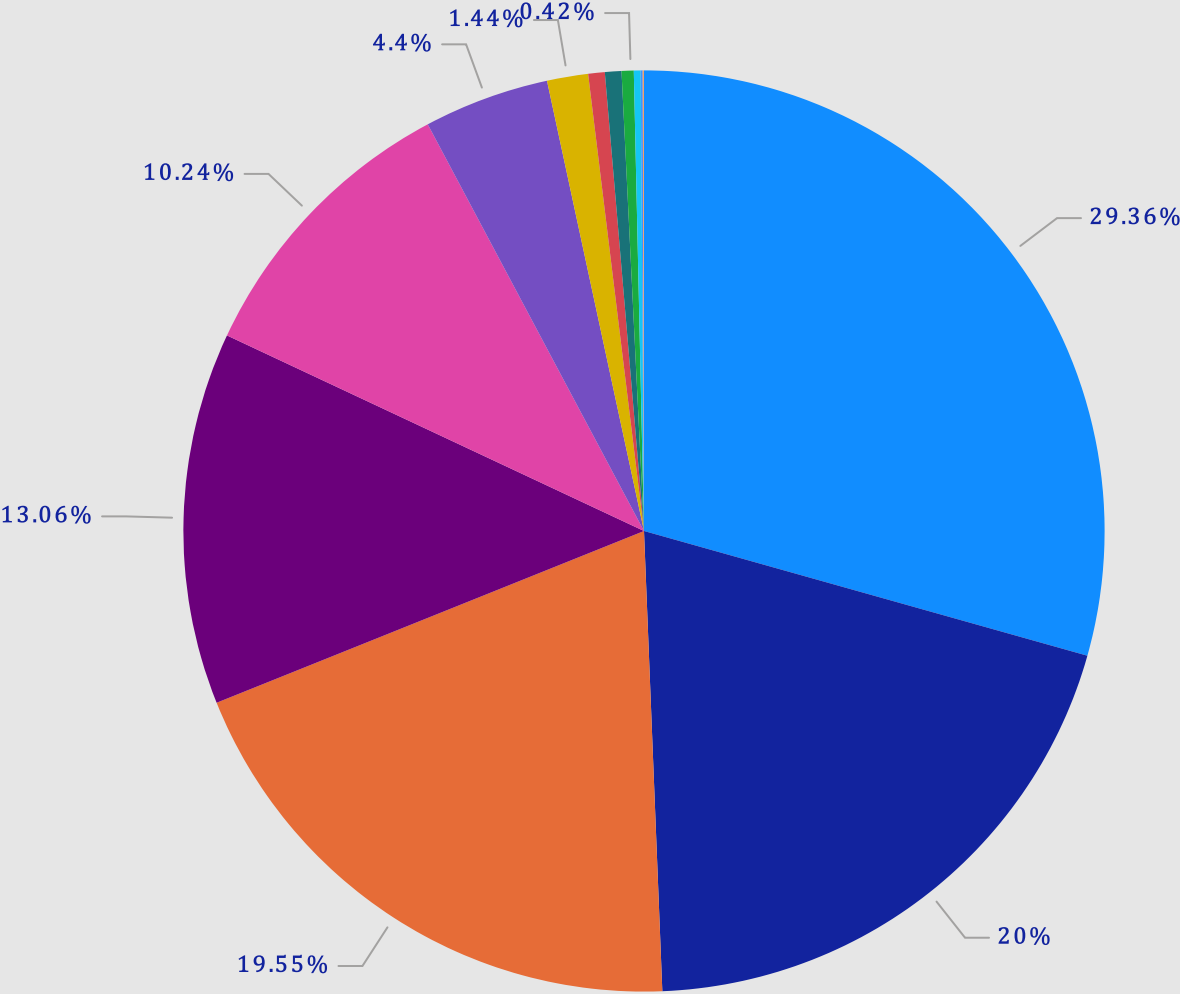
Welcome

Home

Resolution  
Distribution

Complaint  
Distribution  
by Borough

# Resolution Description



## Resolution Description

- The Police Department responded to...
- The Police Department responded to...
- The Police Department responded a...
- The Police Department responded to...
- The Police Department issued a sum...
- The Police Department reviewed you...
- Your request can not be processed at...
- This complaint does not fall under th...
- Your complaint has been forwarded t...
- The Police Department responded to...
- The Police Department responded to...
- Your complaint has been forwarded t...
- The Police Department made an arre...
- The New York City Police Departmen...
- The condition was determined to be ...
- The Department of Transportation c...
- The Department of Transportation r...
- Your complaint has been received by...



Welcome

Home

Resolution  
Distribution

Complaint  
Distribution  
by Borough

# Complaint Distribution by Borough (NYC)

