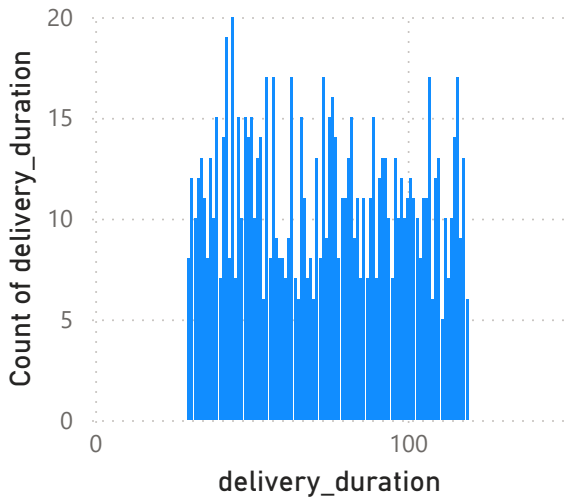
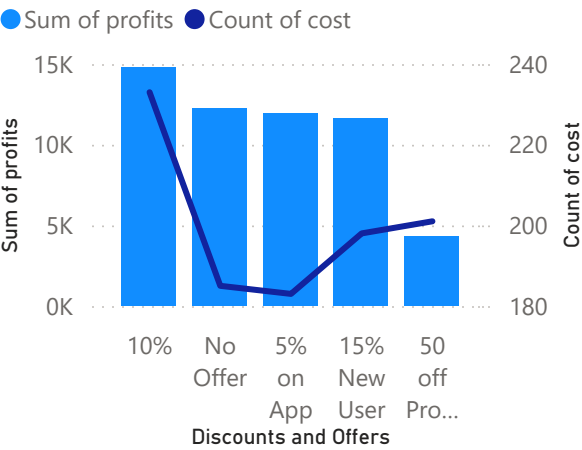


# Data Summary on Delivery Dataset

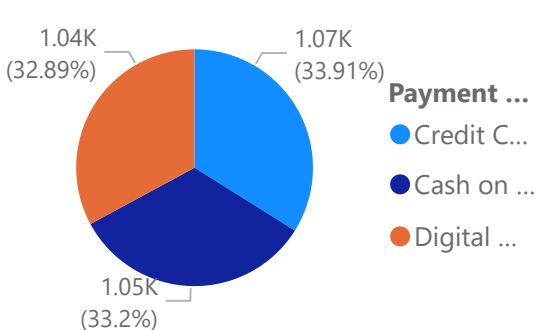
Distribution of Delivery Duration



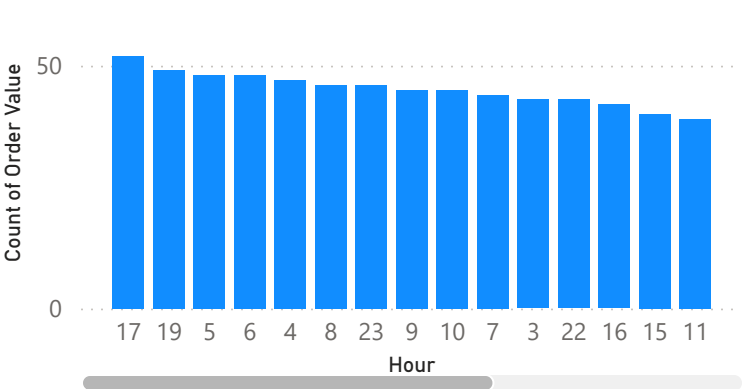
Total Profit and Total Orders by Discount Offer



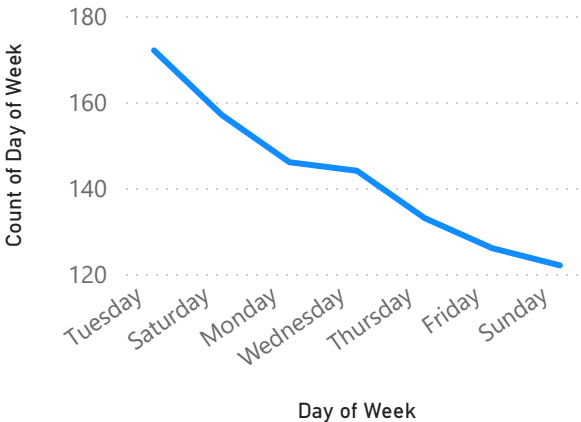
Average Order Value by Payment Method



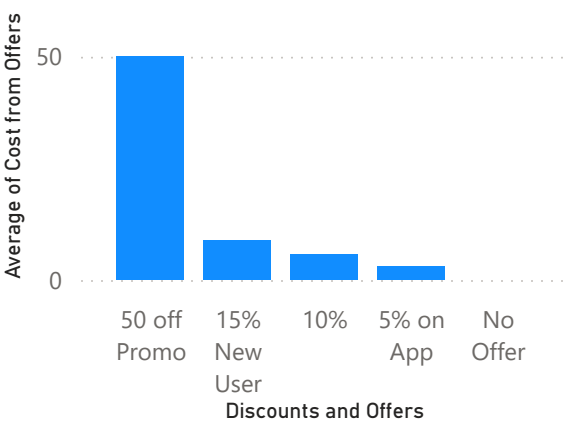
Order Volume by Hour of the day



Count of Order by Day of the week



Average Cost by Discount Offers



Average Delivery Duration by Time and Day of the week

Hour	Friday	Monday	Saturday	Sunday	Thursday	Tuesday	Wednesday	Total
0	63.17		85.40	77.50	76.17	84.00	70.33	75.46
1	76.20	68.20	72.71		91.67	68.22	91.00	76.23
2	73.20	74.43	65.80	71.00	81.67	79.08	60.00	74.05
3	67.00	74.75	67.63	64.60	95.33	55.82	81.25	68.72
4	73.80	60.00	87.20	79.60	75.67	72.64	70.83	75.68
5	77.29	72.14	82.33	74.00	56.20	61.25	80.50	72.35
6	54.38	77.25	88.75	77.00	57.14	54.78	76.00	67.04
7	69.43	85.11	90.75	66.57	89.50	67.60	60.60	72.82
8	80.40	71.13	74.22	67.00	61.13	71.00	80.13	72.28
9	110.00	71.60	77.50	65.14	76.22	50.25	73.67	69.38
10	59.00	68.57	70.40	65.71	55.50	66.14	76.13	68.07