

Lab Plan 7

Tailwind CSS

Q#.1- Create a Contact form and four buttons to follow us with a hyperlink to the site as shown below:

LOCATION

28 Jackson Blvd Ste 1020 Chicago
IL 60604-2340

FOLLOW US

[f](#) [t](#) [i](#) [G+](#)

©2018 Privacy policy

CONTACT FORM

Enter your Name

Enter a valid email address

Enter your message

SUBMIT

Q#.2- Create a Contact Us form with three cards like Call us, Location, and hours as shown below:

Contact Us

Name
Enter your Name

Email
Enter a valid email address

Message

☐ I accept the [Terms of Service](#)

SUBMIT

CALL US

1 (234) 567-891,
1 (234) 987-654

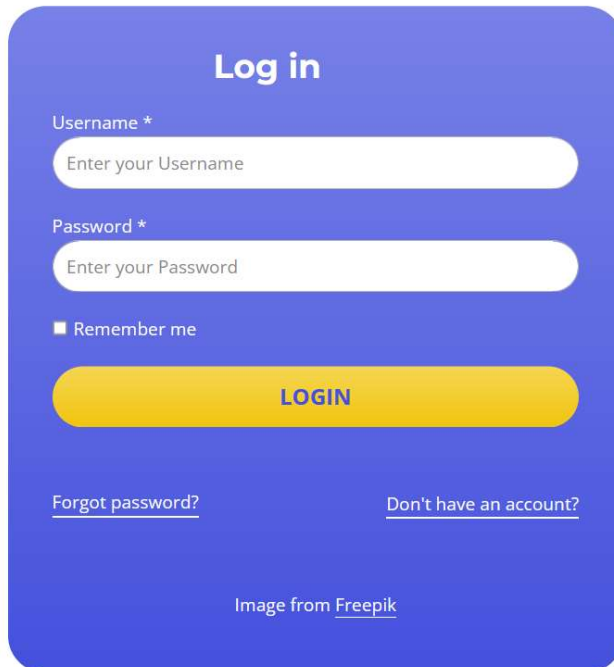
LOCATION

121 Rock Sreet, 21 Avenue, New York, NY
92103-9000

HOURS

Mon – Fri 11 am – 8 pm, Sat, Sun
6 am – 8 pm

Q#3- Create a Login form using the flex attribute as shown below:



Log in

Username *

Enter your Username

Password *


Enter your Password

☐ Remember me

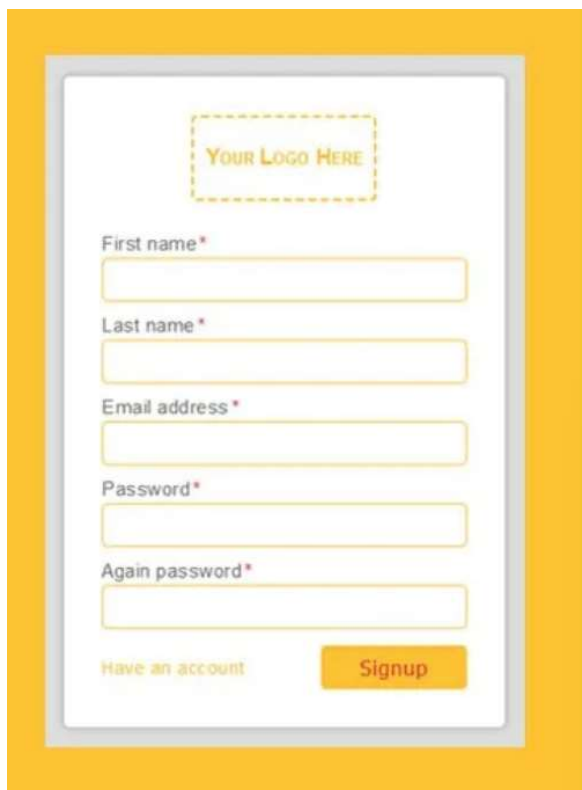
LOGIN

[Forgot password?](#) [Don't have an account?](#)

Image from [Freepik](#)



Q#4- Create a Sign in and Sign up form using the CSS as shown below:



YOUR LOGO HERE

First name *


Last name *

Email address *

Password *

Again password *

[Have an account](#) **Signup**



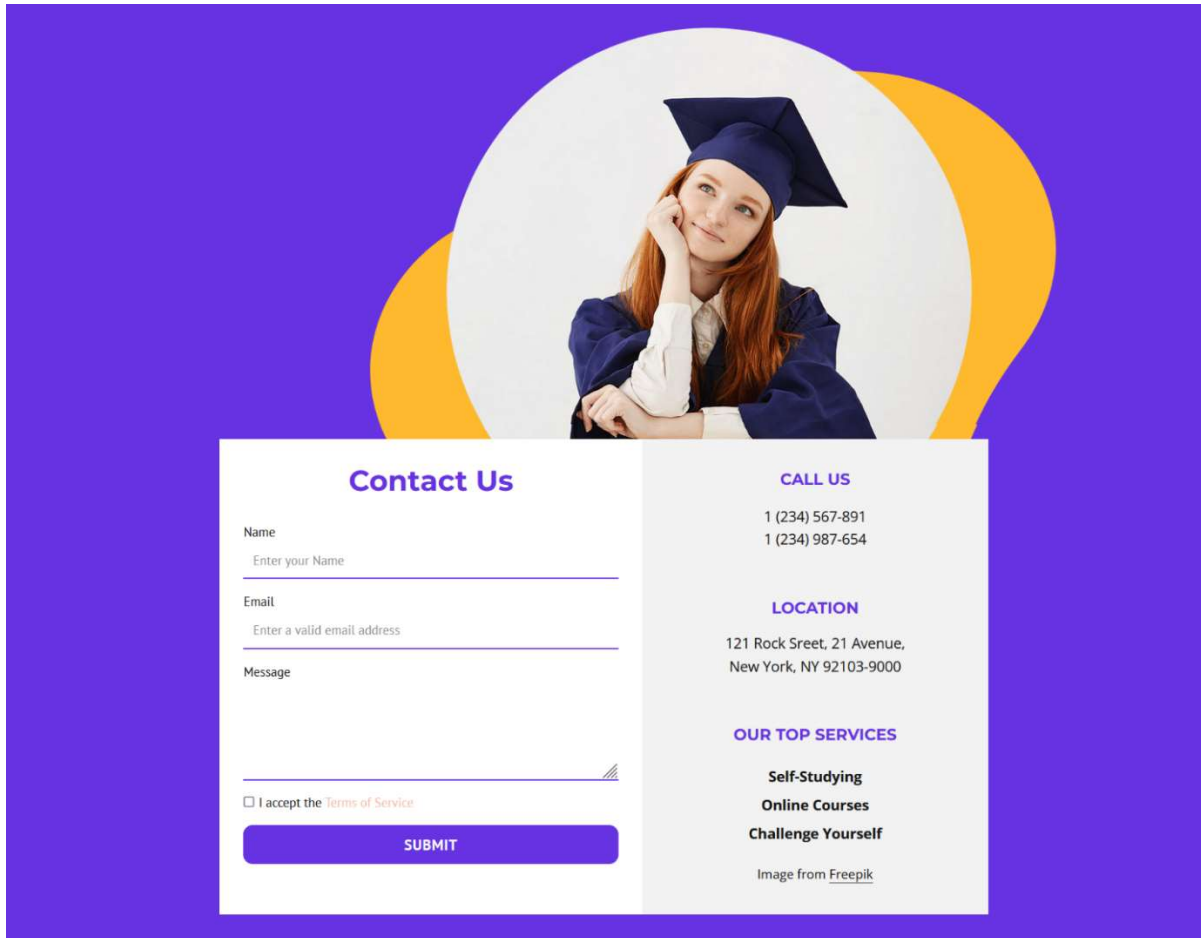
YOUR LOGO HERE

Username or email address *

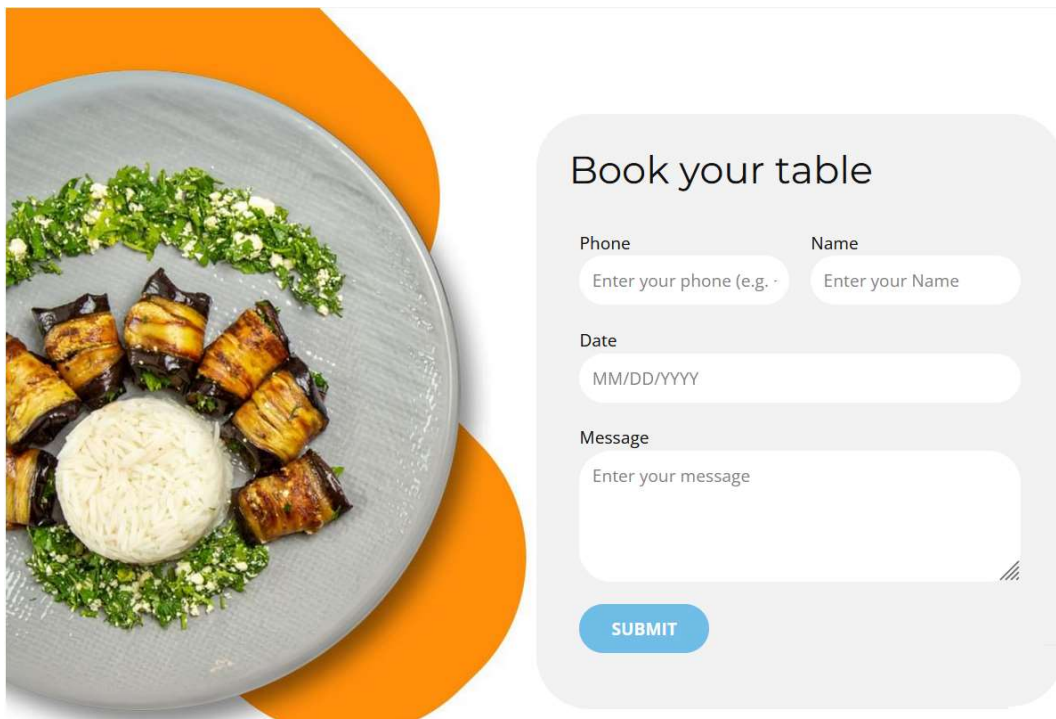
Password *

[Forgot password?](#) [Create an account](#) **Login**

Q#.5- Create a Contact Us form using the CSS as shown below:

The image shows a 'Contact Us' form on a purple background. At the top, there is a circular image of a young woman with red hair wearing a blue graduation cap and gown, resting her chin on her hand. The form itself is a white rectangle with a purple border. It is divided into two main sections. The left section is titled 'Contact Us' in purple. It contains three input fields: 'Name' with a placeholder 'Enter your Name', 'Email' with a placeholder 'Enter a valid email address', and a larger 'Message' field. Below these fields is a checkbox labeled 'I accept the Terms of Service' and a purple 'SUBMIT' button. The right section is a light gray rectangle containing contact information. It is titled 'CALL US' in purple, followed by two phone numbers: '1 (234) 567-891' and '1 (234) 987-654'. Below this is the title 'LOCATION' in purple, followed by the address '121 Rock Sreet, 21 Avenue, New York, NY 92103-9000'. Further down is the title 'OUR TOP SERVICES' in purple, followed by three service items: 'Self-Studying', 'Online Courses', and 'Challenge Yourself'. At the bottom of this section is the text 'Image from Freepik'.

Q#.6- Create a Book in table form of ABC Hotel using the CSS as shown below:

The image shows a 'Book your table' form on a light gray background. On the left, there is a circular image of a plate of food, featuring a round of white rice, several pieces of grilled eel, and a garnish of green herbs. The form is a white rectangle with rounded corners and a light gray border. It is titled 'Book your table' in a large, dark gray font. Below the title are four input fields: 'Phone' with a placeholder 'Enter your phone (e.g. -', 'Name' with a placeholder 'Enter your Name', 'Date' with a placeholder 'MM/DD/YYYY', and 'Message' with a placeholder 'Enter your message'. Below these fields is a blue 'SUBMIT' button.

Q#.7- Create a new page for ABC company using the CSS as shown below:



Sydney

Melbourne

Los Angeles

London

[Freepik](#)

[Freepik](#)

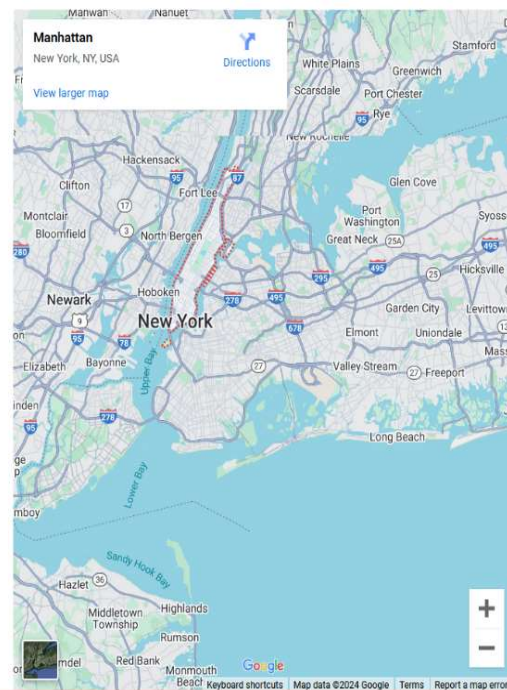
Get in Touch

Name

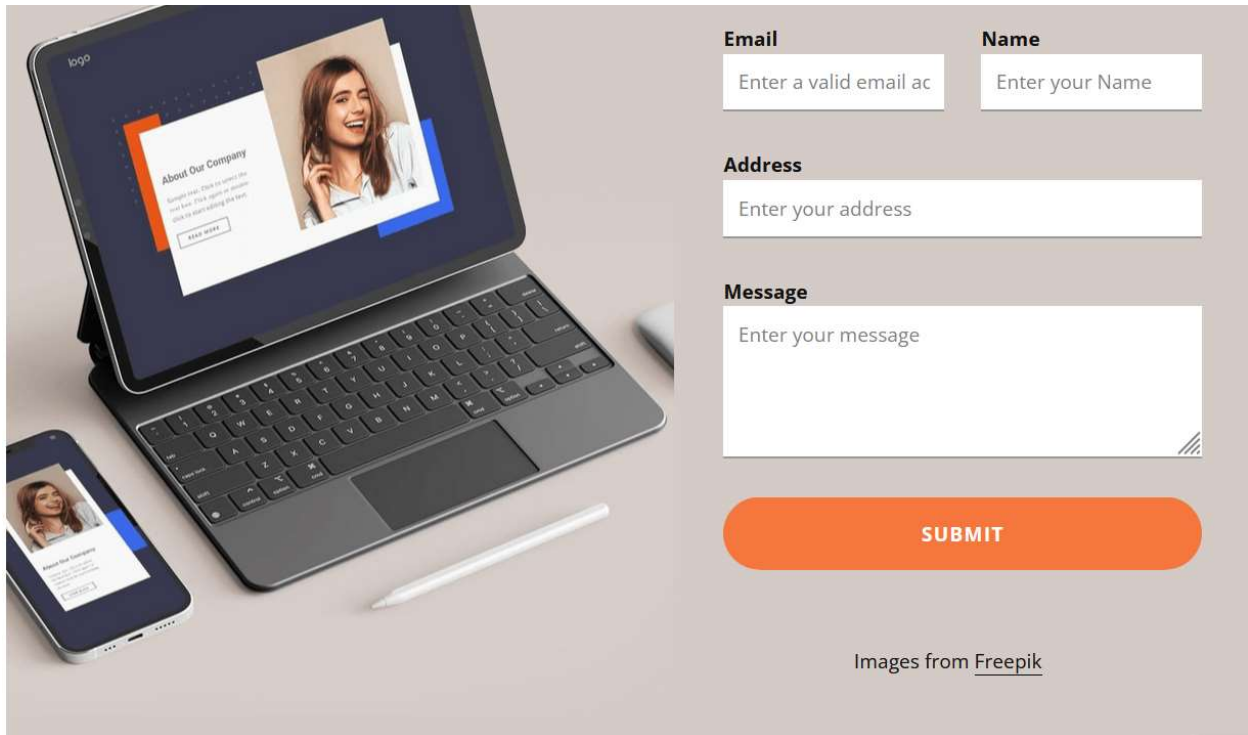
Email

How can we help?

SUBMIT



Q#.8- Create a form using CSS as shown below:



Email
Enter a valid email ac

Name
Enter your Name

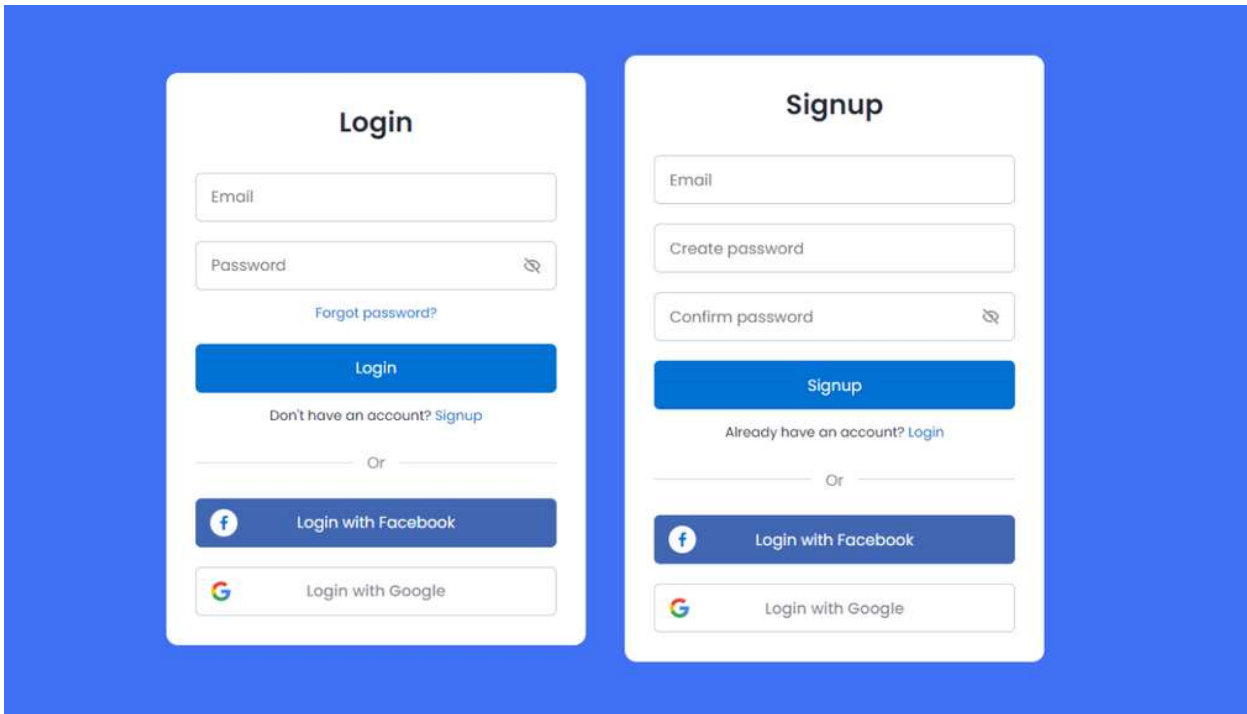
Address
Enter your address

Message
Enter your message

SUBMIT

Images from [Freepik](#)

Q#.9- Create a Sign in and Sign up form using the CSS as shown below:



Login

Email


Password


[Forgot password?](#)

Login

[Don't have an account? Signup](#)

Or

 **Login with Facebook**

 **Login with Google**

Signup

Email


Create password


Confirm password

Signup

[Already have an account? Login](#)

Or

 **Login with Facebook**

 **Login with Google**

Q#.10- Create a Sign-up form using CSS as shown below:

Form Validation JavaScript

Signup

❗ Please enter a valid email address

❗ Please enter atleast 8 character with number, symbol, capital and small letter

❗ Password don't match.

Signup Now