

iCare Group -5

Implementation Rubrics Screenshots

1.Login, Manage and Registration of users with different roles.

Login page

Icare System

LOGIN SIGN UP

WORKER ID

Enter your Worker ID

PASSWORD

Enter your password

SUBMIT

[Forgot Password?](#)



Worker Login

iCareBoard

MyBoard

Create Patient

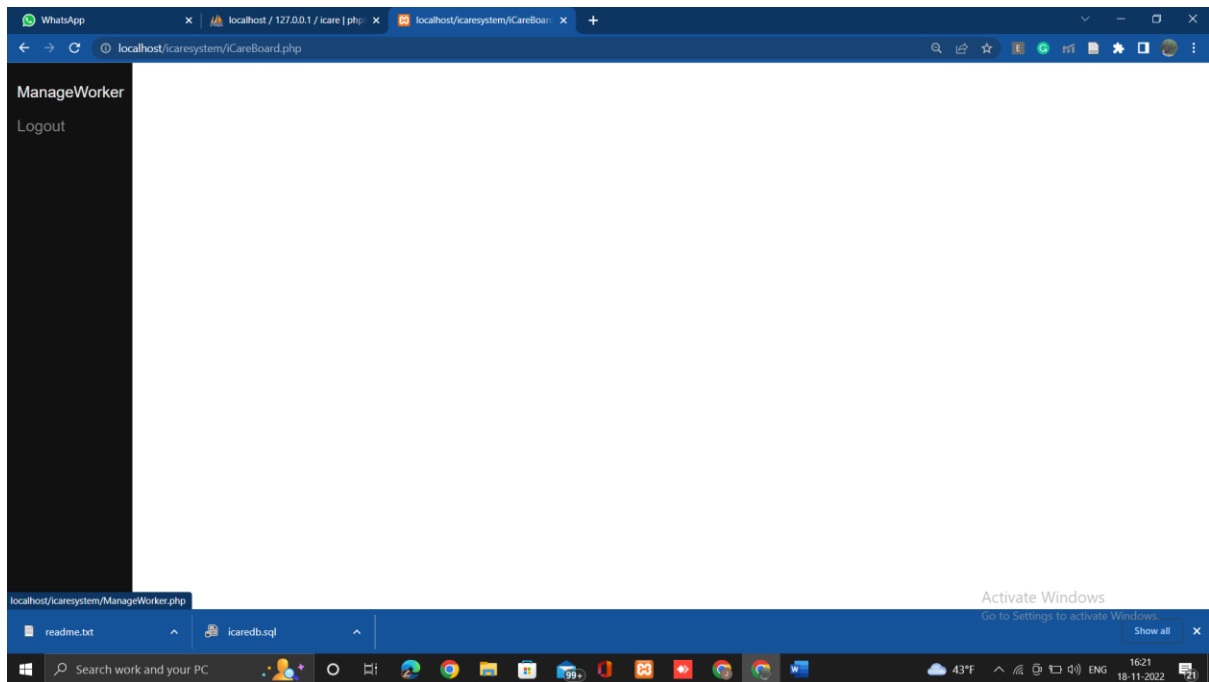
Palette

Logout

Search by geocode: **Submit**

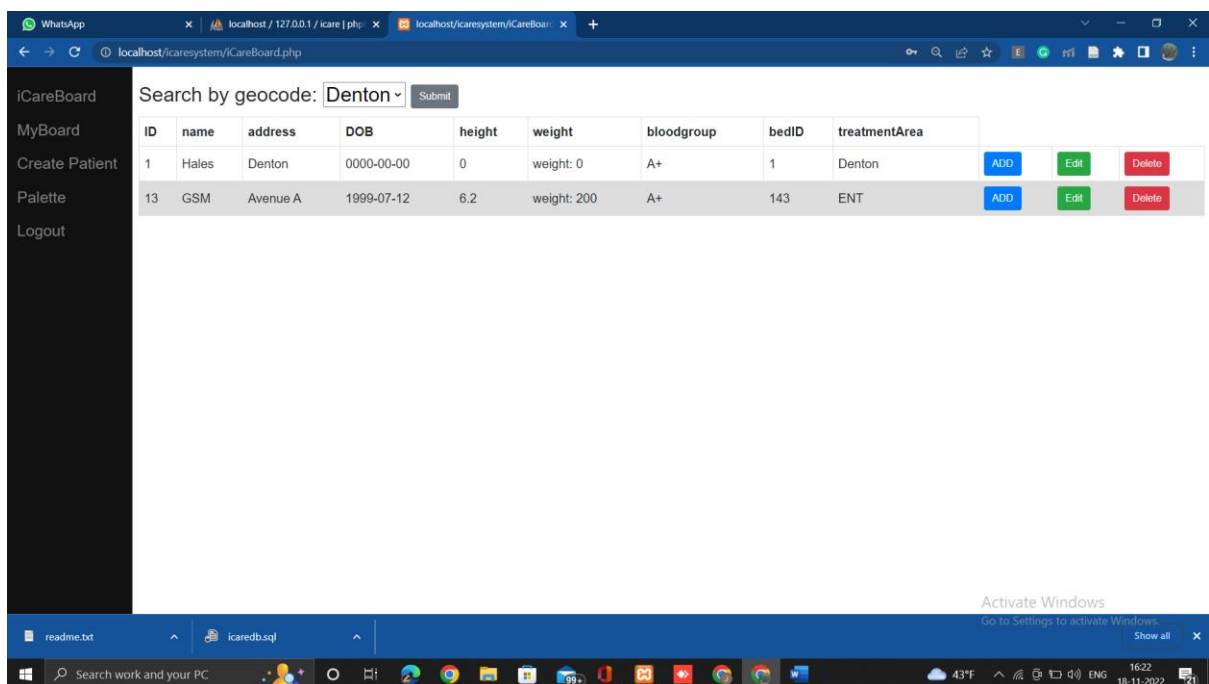
ID	name	address	DOB	height	weight	bloodgroup	bedID	treatmentArea			
1	Hales	Denton	0000-00-00	0	weight: 0	A+	1	Denton	ADD	Edit	Delete
13	GSM	Avenue A	1999-07-12	6.2	weight: 200	A+	143	ENT	ADD	Edit	Delete

Admin Login



2. Entry and managing Patient records and

3, Display patients according to their locations and allow workers to assign a patient or group of patients to themselves.



4. Treat and update patient's record

Edit Patient

ID:

name:

DOB:

Height:

address:

Weight in Pounds:

bloodGroup:

bedID:

treatmentArea:

4. Display Palette and all related operations.

ID	name	address	DOB	height	weight	bloodgroup	bedID	treatmentArea	
1	Hales	Denton	0000-00-00	0	weight: 0	A+	1	Denton	<input type="button" value="Create"/> <input type="button" value="Edit"/> <input type="button" value="Scan"/>
2	Albe	Denton	0000-00-00	5	weight: 6	B-	Sda	Add	<input type="button" value="Create"/> <input type="button" value="Edit"/> <input type="button" value="Scan"/>
3	abasda	123	2022-11-10	23	weight: 54	A	2	123	<input type="button" value="Create"/> <input type="button" value="Edit"/> <input type="button" value="Scan"/>
4	Alex	Denton	2022-11-02	6	weight: 50	A+	124	asda	<input type="button" value="Create"/> <input type="button" value="Edit"/> <input type="button" value="Scan"/>
5	Cart	Denton	2022-11-16	6	weight: 50	A+	124	123	<input type="button" value="Create"/> <input type="button" value="Edit"/> <input type="button" value="Scan"/>
9	adas	asda	2022-12-06	1223	weight: 44	A+	124	123	<input type="button" value="Create"/> <input type="button" value="Edit"/> <input type="button" value="Scan"/>
13	GSM	Avenue A	1999-07-12	6.2	weight: 200	A+	143	ENT	<input type="button" value="Create"/> <input type="button" value="Edit"/> <input type="button" value="Scan"/>
14	asdas		0000-00-00	11	weight: 0	ad	asdaqwe		<input type="button" value="Create"/> <input type="button" value="Edit"/> <input type="button" value="Scan"/>
19	Sai	West Prairie Street	2022-11-02	6	weight: 50	A+	124	Austin	<input type="button" value="Create"/> <input type="button" value="Edit"/> <input type="button" value="Scan"/>

5. Display My Board

Edit

[Back](#)

DocID	DOC Name	text	
141			EDIT
142			EDIT
143	aysydfa	ITweqwe	EDIT
144	aysydfa	ITweqwe	EDIT
145	aysydfa	ITweqwe	EDIT
146	aysydfa	ITweqwe	EDIT
147	aysydfa	ITweqwe	EDIT
148	aysydfa	ITweqwe	EDIT
149	aysydfa	ITweqwe	EDIT
150	aysydfa	ITweqwe	EDIT
151			EDIT
152	aysydfaasd	ITweqwe	EDIT
153	aysydfaasda	ITweqwe	EDIT
157	abc	jagqweqe	EDIT

Internal Edit

Edit Document : 143

Document Name :

Date of Modification 

Insert Text

ITweqwe


[EDIT](#)

Scan

[Back](#)

Creating Image Document for the Patient : 1

Document Name :

Date of Creation 

Insert Text

[Choose File](#) No file chosen [UPLOAD IMG](#)

7.Integration with external Drugs Management System.

Back

Creating Document for the Patient ID : 13

Document Name :

Sinus

Date of Creation

18-11-2022

Insert Text

Nose block and headache

Drug Prescription

Az

Azythromycin

Submit

Back

Creating Document for the Patient ID : 13

Document Name :

Sinus

Date of Creation

18-11-2022

Insert Text

Nose block and headache

Drug Prescription

A

Aspirin

Paracetamol

Azythromycin

Submit